


UC3842A/UC3843A SMPS Controller

Features

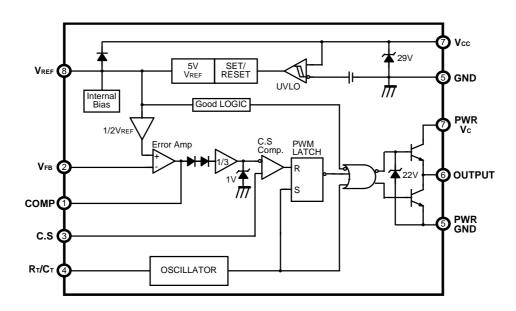
- Low Start Current 0.2mA (typ)
- Operating Range Up To 500KHz
- Cycle by Cycle Current Limiting
- Under Voltage Lock Out With Hysteresis
- Short Shutdown Delay Time: typ.100ns
- High Current Totem-pole Output
- Output Swing Limiting: 22V

Description

The UC3842A/UC3843A are fixed PWM controller for Off-Line and DC to DC converter applications. The internal circuits include UVLO, low start up current circuit, temperature compensated reference, high gain error amplifier, current sensing comparator, and high current totem-pole output for driving a POWER MOSFET. Also UC3842A/ UC3843A provide low start up current below 0.3mA and short shutdown delay time typ. 100ns. The UC3842A has UVLO threshold of 16V(on) and 10V(off). The UC3843A is 8.4V(on) and 7.6V(off). The UC3842A and UC3843A can operate within 100% duty cycle.



Internal Block Diagram



Absolute Maximum Ratings

Parameter	Symbol	Value	Unit
Supply Voltage	Vcc	30	V
Output Current	lo	± 1	А
Analog Inputs (pin 2, 3)	VI(ANA)	- 0.3 to 6.3	V
Error Amp. Output Sink Current	ISINK(EA)	10	mA
Power Dissipation	PD	1	W

Electrical Characteristics

(V_{CC} = 15V, R_T = 10K\Omega, C_T = 3.3nF, T_A = 0°C to + 70°C , Unless otherwise specified)

Parameter	Symbol	Conditions	Min.	Тур.	Max.	Unit	
REFERENCE SECTION							
Output Voltage	Vref	$T_J = 25^{\circ}C, I_O = 1mA$	4.9	5.0	5.1	V	
Line Regulation	ΔVREF	Vcc = 12V to 25V	-	6	20	mV	
Load Regulation	ΔVREF	IO = 1mA to 20mA	-	6	25	mV	
Output Short Circuit	ISC	T _a = 25°C	-	- 100	- 180	mA	
OSILLATOR SECTION	OSILLATOR SECTION						
Initial Accuracy	Fosc	TJ = 25°C	47	52	57	KHz	
Voltage Stability	ST∨	VCC = 12V to 25V	-	0.2	1	%	
Amplitude	Vosc	VPIN4, Peak to Peak	-	1.7	-	V	
Discharge Current	IDISCHG	TJ = 25°C, Pin4 = 2V	7.8	8.3	8.8	mA	
CURRENT SENSE SECTION							
Gain	Gv	(NOTE 2, 3)	2.85	3	3.15	V/V	
Maximum Input Signal	VI(MAX)	VPIN1 = 5V(NOTE 2)	0.9	1.0	1.1	V	
PSRR	PSRR	VCC = 12V to 25V (NOTE 1, 2)	-	70	-	dB	
Input Bias Current	IBIAS	-	-	- 2	-10	uA	
Delay to Output	TD	VPIN3 = 0 V to 2V (NOTE1)	-	100	200	ns	

Electrical Characteristics (Continued)

(V_{CC} = 15V, R_T = 10K Ω , C_T = 3.3nF, T_A = 0°C to + 70°C, Unless otherwise specified)

Parameter	Symbol	Conditions	Min.	Тур.	Max.	Unit
ERROR AMPLIFIER SECTION						
Input Voltage	VI	TPIN1 = 2.5V	2.42	2.50	2.58	V
Input Bias Current	IBIAS	-	-	-0.3	- 2	uA
Open Loop Gain	Gvo	$V_{O} = 2V$ to 4V (NOTE 1)	65	90	-	dB
Unity Gain Bandwidth	GBW	TJ= 25°C (NOTE 1)	0.7	1	-	MHz
PSRR	PSRR	VCC = 12V to 25V (NOTE 1)	60	70	-	dB
Output Sink Current	ISINK	VPIN2 = 2.7V VPIN1 = 1.1V	2	6	-	mA
Output Source Current	ISOURCE	VPIN2 = 2.3V VPIN1 = 5.0V	-0.5	-0.8	-	mA
Output High Voltage	Vон	VPIN2 = 2.3V R1 = 15KΩ to GND	5	6	-	V
Output Low Voltage	Vol	VPIN2 = 2.7V R1 = 15KΩ to Pin8	-	0.8	1.1	V
OUTPUT SECTION				•		•
Output Low Level	Vol	ISINK = 20mA	-	0.1	0.4	V
		ISINK = 200mA	-	1.5	2.2	V
Output High Level	Voh	ISOURCE = 20mA	13	13.5	-	V
		ISOURCE = 200mA	12	13.5	-	V
Rise Time	tR	TJ = 25°C, C1 = 1nF (NOTE 1)	-	40	100	ns
Fall Time	tF	TJ = 25°C, C1 = 1nF (NOTE 1)	-	40	100	ns
Output Voltage Swing Limit	Volim	V _{CC} = 27V, C1 = 1nF	-	22	-	V
UNDER VOLTAGE LOCKOU	JT SECTION					
Start Threshold	VTH	UC3842A	15	16	17	V
Start Theshold	VIH	UC3843A	7.8	8.4	9.0	V
Min. Operating Voltage	VTL	UC3842A	9	10	11	V
(After turn on)	VIL	UC3843A	7.0	7.6	8.2	V
PWM SECTION						
Maximum Duty Cycle	DMAX	UC3842A/UC3843A	94	96	100	%
Minimum Duty Cycle	DMIN	-	-	-	0	%
TOTAL STANDBY CURREN	T	•	•	•	•	•
Start-Up Current	IST	-	-	0.2	0.4	mA
Operating Supply Current	Icc	VPIN2 = VPIN3 = 0V	-	11	17	mA
VCC Zener Voltage	Vz	ICC = 25mA	-	29	-	V

 * Adjust VCC above the start threshold before setting at 15V Notes :

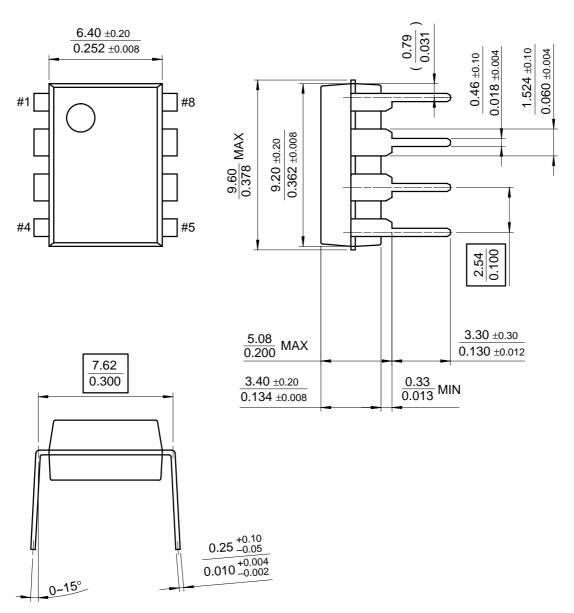
1. These parameters, although guaranteed, are not 100% tested in production.

2. Parameter measured at trip point of latch with V2 = 0V.

3. Gain defined as: $GV = \Delta VPIN1\Delta VPIN3(VPIN3 = 0 \text{ to } 0.8V)$

Mechanical Dimensions

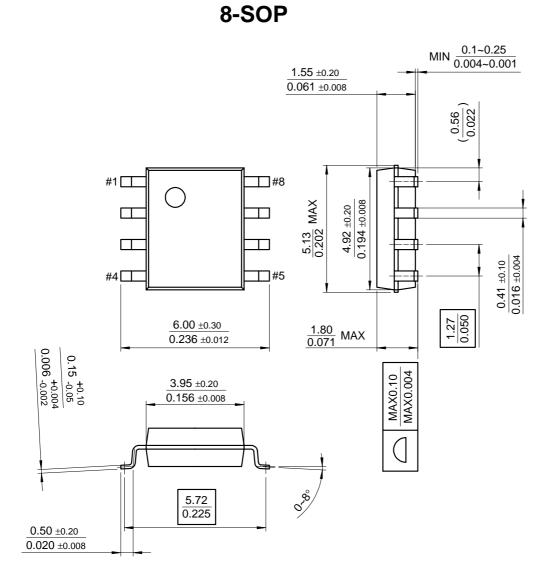
Package



8-DIP

Mechanical Dimensions (Continued)

Package



5

Ordering Information

Product Number	Package	Operating Temperature		
UC3842AN	8 DIP			
UC3842AD	8 SOP	0 ~ + 70°C		
UC3843AN	8 DIP	0~+70 C		
UC3843AD	8 SOP			

UC3842A/UC3843A

LIFE SUPPORT POLICY

FAIRCHILD'S PRODUCTS ARE NOT AUTHORIZED FOR USE AS CRITICAL COMPONENTS IN LIFE SUPPORT DEVICES OR SYSTEMS WITHOUT THE EXPRESS WRITTEN APPROVAL OF THE PRESIDENT OF FAIRCHILD SEMICONDUCTOR INTERNATIONAL. As used herein:

- Life support devices or systems are devices or systems which, (a) are intended for surgical implant into the body, or (b) support or sustain life, and (c) whose failure to perform when properly used in accordance with instructions for use provided in the labeling, can be reasonably expected to result in a significant injury of the user.
- 2. A critical component in any component of a life support device or system whose failure to perform can be reasonably expected to cause the failure of the life support device or system, or to affect its safety or effectiveness.

www.fairchildsemi.com

Fairchild Semiconductor		s <mark>SEARCH <u>Param</u></mark>	netric Cross Reference
		space Produ	uct Folders and Applica
find products	Home >> Find products >>		
Products groups Analog and Mixed	UC3842A SMPS Controller		Related Links
<u>Signal</u> <u>Discrete</u> Interface	Contents General description Features Product	Datasheet Download this datasheet	Dotted line How to order products
Logic <u>Microcontrollers</u>	status/pricing/packaging	PDF	Product Change Notices (PCNs) Dotted line
<u>Non-Volatile</u> <u>Memory</u> <u>Optoelectronics</u>	General description	e-mail this datasheet	Support Dotted line Distributor and field sales
Markets and applications	The UC3842A/UC3843A are fixed PWM controller for Off-Line and DC to	This page <u>Print version</u>	representatives Dotted line Quality and reliability
<u>New products</u> <u>Product selection and</u> <u>parametric search</u>	DC converter applications. The internal circuits include UVLO, low start up current circuit, temperature		Dotted line Design tools
Cross-reference search	compensated reference, high gain error amplifier, current sensing comparator, and high current totem-pole out-put for		
technical information	driving a POWER MOSFET. Also UC3842A/ UC3843A provide low start		
buy products	up current below 0.3mA and short shutdown delay time typ. 100ns. The		
technical support	UC3842A has UVLO threshold of		
my Fairchild	16V(on) and 10V(off). The UC3843A is 8.4V(on) and 7.6V(off). The	-	
company	UC3842A and UC3843A can operate within 100% duty cycle.		

back to top

Features

- Low Start Current 0.2mA (typ)
- Operating Range Up To 500KHz
- Cycle by Cycle Current Limiting
- Under Voltage Lock Out With Hysteresis
- Short Shutdown Delay Time: typ.100ns
- High Current Totem-pole Output
- Output Swing Limiting: 22V

back to top

Product status/pricing/packaging

Product	Product status	Package type	Leads	Packing method
UC3842AN	Full Production	DIP	8	RAIL
UC3842AD	Full Production	SOIC	8	RAIL
UC3842ADX	Full Production	SOIC	8	TAPE REEL

back to top

<u>Home</u> | <u>Find</u> products | <u>Technical</u> information | <u>Buy</u> products | <u>Support</u> | <u>Company</u> | <u>Contact us</u> | <u>Site index</u> | <u>Privacy</u> policy

© Copyright 2002 Fairchild Semiconductor

Fairchild Semiconductor		s <mark>SEARCH <u>Paramet</u></mark>	tric Cross Reference
		space Product	t Folders and Annlica
find products	Home >> Find products >>		
Products groups Analog and Mixed	UC3843A SMPS Controller		Related Links
<u>Signal</u> Discrete Interface	Contents General description Features Product	Datasheet Download this datasheet	Dotted line How to order products
<u>Logic</u> <u>Microcontrollers</u> Non-Volatile	status/pricing/packaging	PDF	Product Change Notices (PCNs) Dotted line Support
<u>Memory</u> <u>Optoelectronics</u> Markets and	General description	e-mail this datasheet	Dotted line Distributor and field sales representatives
applications New products	The UC3842A/UC3843A are fixed PWM controller for Off-Line and DC to DC converter applications. The internal	This page <u>Print version</u>	Dotted line Quality and reliability
Product selection and parametric search Cross-reference	circuits include UVLO, low start up current circuit, temperature compensated reference, high gain error		Design tools
search	amplifier, current sensing comparator, and high current totem-pole out-put for driving a POWER MOSFET. Also		
technical information	UC3842A/ UC3843A provide low start		
buy products	up current below 0.3mA and short shutdown delay time typ. 100ns. The		
technical support	UC3842A has UVLO threshold of	· · ·	
my Fairchild	16V(on) and 10V(off). The UC3843A is 8.4V(on) and 7.6V(off). The	-	
company	UC3842A and UC3843A can operate within 100% duty cycle.		

back to top

Features

- Low Start Current 0.2mA (typ)
- Operating Range Up To 500KHz
- Cycle by Cycle Current Limiting
- Under Voltage Lock Out With Hysteresis
- Short Shutdown Delay Time: typ.100ns
- High Current Totem-pole Output
- Output Swing Limiting: 22V

back to top

Product status/pricing/packaging

Product	Product status	Package type	Leads	Packing method
UC3843AD	Full Production	SOIC	8	RAIL
UC3843ADX	Full Production	SOIC	8	TAPE REEL
UC3843AN	Full Production	DIP	8	RAIL

back to top

<u>Home</u> | <u>Find</u> products | <u>Technical</u> information | <u>Buy</u> products | <u>Support</u> | <u>Company</u> | <u>Contact us</u> | <u>Site index</u> | <u>Privacy</u> policy

© Copyright 2002 Fairchild Semiconductor