

SUBMINIATURE SOLID STATE LAMP

Part Number: KM2520CGCK09

Green

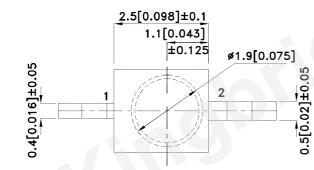
Features

- Subminiature package.
- Z-bend lead.
- Long life solid state reliability.
- Low package profile.
- Moisture sensitivity level : level 3.
- Package: 1000pcs / reel.
- RoHS compliant.

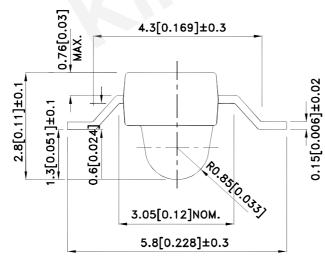
Description

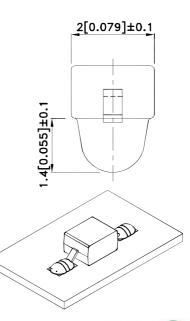
The Green source color devices are made with AlGalnP on GaAs substrate Light Emitting Diode.

Package Dimensions









- All dimensions are in millimeters (inches).
 Tolerance is ±0.25(0.01") unless otherwise noted.
- 3. Lead spacing is measured where the leads emerge from the package.
- 4. The specifications, characteristics and technical data described in the datasheet are subject to change without prior notice.
- 5. The device has a single mounting surface. The device must be mounted according to the specifications.

DATE: MAY/31/2016 SPEC NO: DSAD2952 **REV NO: V.13B** PAGE: 1 OF 5 **APPROVED: Wynec CHECKED: Allen Liu** DRAWN: F.Zhang ERP: 1202000450



Selection Guide

Part No.	Emitting Color (Material)	Lens Type	lv (mcd) [2] @ 20mA		Viewing Angle [1]
		,,	Min.	Тур.	201/2
KM2520CGCK09	Green (AlGaInP)	Water Clear	400	800	20°

Notes:

- 1. θ 1/2 is the angle from optical centerline where the luminous intensity is 1/2 of the optical peak value.
- 2. Luminous intensity / luminous Flux: +/-15%
- 3. Luminous intensity value is traceable to CIE127-2007 standards.

Electrical / Optical Characteristics at TA=25°C

Symbol	Parameter	Emitting Color	Тур.	Max.	Units	Test Conditions
λpeak	Peak Wavelength	Green	574		nm	I==20mA
λD [1]	Dominant Wavelength	Green	570		nm	I==20mA
Δλ1/2	Spectral Line Half-width	Green	20		nm	I==20mA
С	Capacitance	Green	15		pF	VF=0V;f=1MHz
VF [2]	Forward Voltage	Green	2.1	2.5	V	I==20mA
lr	Reverse Current	Green		10	uA	V _R =5V

Notes:

- 1. Wavelength: +/-1nm. 2. Forward Voltage: +/-0.1V.
- 3. Wavelength value is traceable to CIE127-2007 standards.
- 4. Excess driving current and / or operating temperature higher than recommended conditions may result in severe light degradation or premature failure.

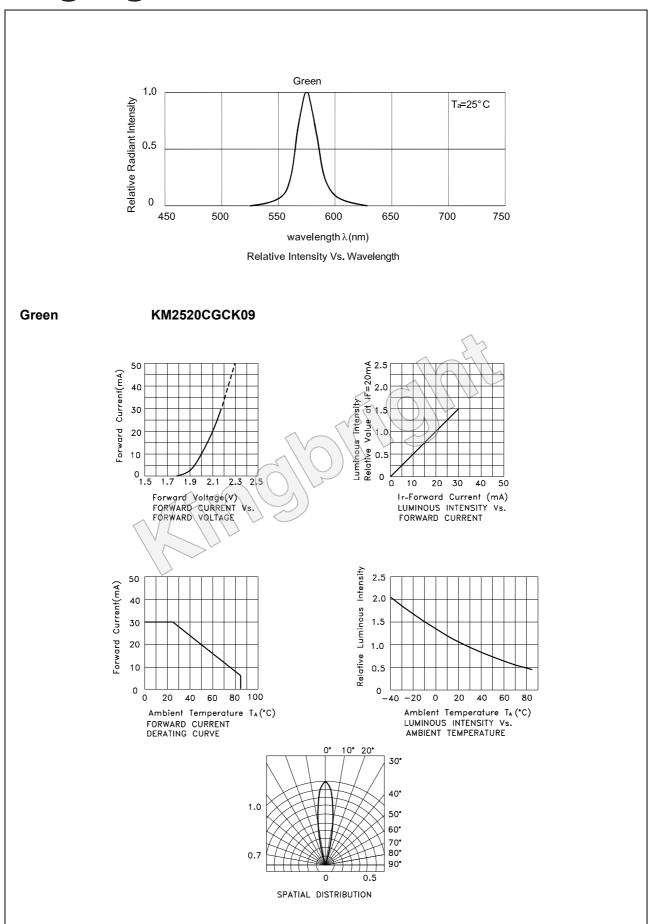
Absolute Maximum Ratings at TA=25°C

Parameter	Values	Units	
Power dissipation	75	mW	
DC Forward Current	30	mA	
Peak Forward Current [1]	150	mA	
Reverse Voltage	5	V	
Operating Temperature	-40°C To +85°C		
Storage Temperature	-40°C To +85°C		

- Notes: 1. 1/10 Duty Cycle, 0.1ms Pulse Width.
- Relative humidity levels maintained between 40% and 60% in production area are recommended to avoid the build-up of static electricity Ref JEDEC/JESD625-A and JEDEC/J-STD-033.

SPEC NO: DSAD2952 **REV NO: V.13B DATE: MAY/31/2016** PAGE: 2 OF 5 **APPROVED: Wynec CHECKED: Allen Liu** DRAWN: F.Zhang ERP: 1202000450

Kingbright



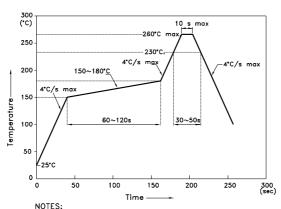
SPEC NO: DSAD2952 REV NO: V.13B DATE: MAY/31/2016 PAGE: 3 OF 5
APPROVED: Wynec CHECKED: Allen Liu DRAWN: F.Zhang ERP: 1202000450

Kingbright

KM2520CGCK09

Reflow soldering is recommended and the soldering profile is shown below. Other soldering methods are not recommended as they might cause damage to the product.

Reflow Soldering Profile For Lead-free SMT Process.



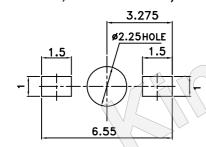
- NOTES:

 1.We recommend the reflow temperature 245°C(+/-5°C). The maximum soldering temperature should be limited to 260°C.

 2.Don't cause stress to the epoxy resin while it is exposed to high temperature.
- to high temperature.

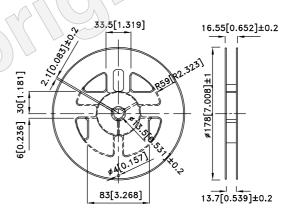
 3.Number of reflow process shall be 2 times or less.

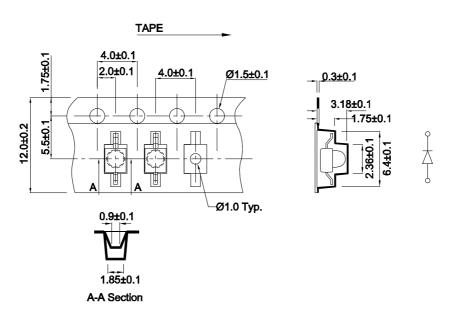
Recommended Soldering Pattern (Units: mm; Tolerance: ± 0.1)



Tape Dimensions (Units: mm)

Reel Dimension



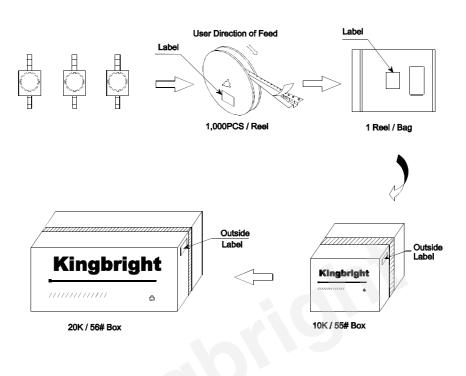


SPEC NO: DSAD2952 REV NO: V.13B DATE: MAY/31/2016 PAGE: 4 OF 5
APPROVED: Wynec CHECKED: Allen Liu DRAWN: F.Zhang ERP: 1202000450

Kingbright

PACKING & LABEL SPECIFICATIONS

KM2520CGCK09





Terms and conditions for the usage of this document

- 1. The information included in this document reflects representative usage scenarios and is intended for technical reference only.
- 2. The part number, type, and specifications mentioned in this document are subject to future change and improvement without notice. Before production usage customer should refer to the latest datasheet for the updated specifications.
- 3. When using the products referenced in this document, please make sure the product is being operated within the environmental and electrical limits specified in the datasheet. If customer usage exceeds the specified limits, Kingbright will not be responsible for any subsequent issues.
- 4. The information in this document applies to typical usage in consumer electronics applications. If customer's application has special reliability requirements or have life-threatening liabilities, such as automotive or medical usage, please consult with Kingbright representative for further assistance.
- 5. The contents and information of this document may not be reproduced or re-transmitted without permission by Kingbright.
- 6. All design applications should refer to Kingbright application notes available at http://www.kingbright.com/application_notes

 SPEC NO: DSAD2952
 REV NO: V.13B
 DATE: MAY/31/2016
 PAGE: 5 OF 5

 APPROVED: Wynec
 CHECKED: Allen Liu
 DRAWN: F.Zhang
 ERP: 1202000450