

Is Now Part of

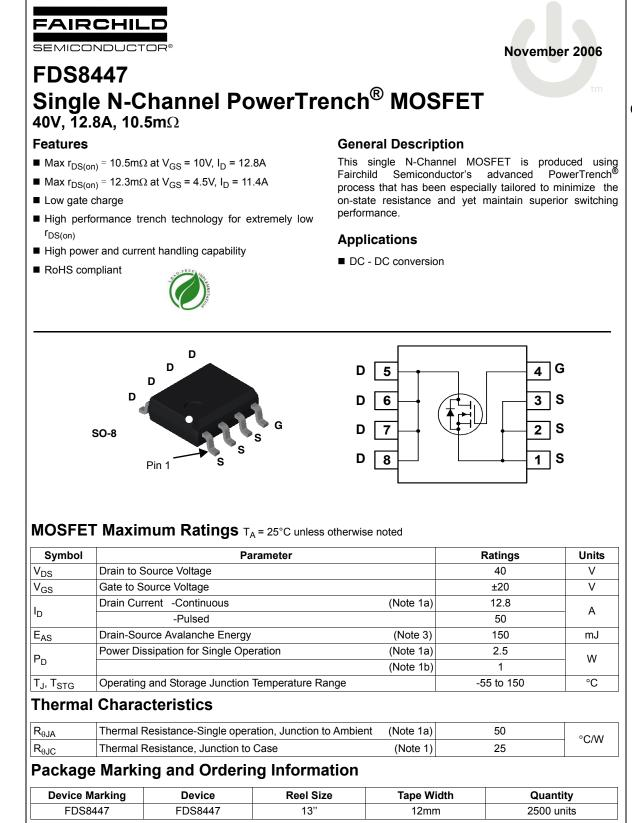


ON Semiconductor®

To learn more about ON Semiconductor, please visit our website at <u>www.onsemi.com</u>

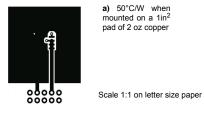
Please note: As part of the Fairchild Semiconductor integration, some of the Fairchild orderable part numbers will need to change in order to meet ON Semiconductor's system requirements. Since the ON Semiconductor product management systems do not have the ability to manage part nomenclature that utilizes an underscore (_), the underscore (_) in the Fairchild part numbers will be changed to a dash (-). This document may contain device numbers with an underscore (_). Please check the ON Semiconductor website to verify the updated device numbers. The most current and up-to-date ordering information can be found at www.onsemi.com. Please email any questions regarding the system integration to Fairchild_questions@onsemi.com.

ON Semiconductor and the ON Semiconductor logo are trademarks of Semiconductor Components Industries, LLC dba ON Semiconductor or its subsidiaries in the United States and/or other countries. ON Semiconductor owns the rights to a number of patents, trademarks, copyrights, trade secrets, and other intellectual property. A listing of ON Semiconductor's product/patent coverage may be accessed at www.onsemi.com/site/pdf/Patent-Marking.pdf. ON Semiconductor reserves the right to make changes without further notice to any products herein. ON Semiconductor makes no warranty, representation or guarantee regarding the suitability of its products for any particular purpose, nor does ON Semiconductor assume any liability arising out of the application or use of any product or circuit, and specifically disclaims any and all liability, including without limitation special, consequential or incidental damages. Buyer is responsible for its products and applications using ON Semiconductor data sheets and/or specifications can and do vary in different applications and actual performance may vary over time. All operating parameters, including "Typicals" must be validated for each customer application by customer's technical experts. ON Semiconductor does not convey any license under its patent rights of others. ON Semiconductor products are not designed, intended, or authorized for use as a critical component in life support systems or any FDA Class 3 medical devices or medical devices with a same or similar classification in a foreign jurisdiction or unavteries, and distributors harmless against all claims, costs, damages, and expenses, and reasonable attorney fees arising out or i, directly or indirectly, any claim of personal injury or death associated with such unintended or unauthorized use, even if such claim alleges that ON Semiconductor was negligent regarding the design or manufacture of the part. ON Semiconductor and is officers, employees, uniotificated use, even if such claim any manner.



Symbol	Parameter	Test Conditions	Min	Тур	Max	Units	
Off Chara	acteristics						
BV _{DSS}	Drain to Source Breakdown Voltage	I _D = 250μA, V _{GS} = 0V	40			V	
ΔBV_{DSS} ΔT_J	Breakdown Voltage Temperature Coefficient	$I_D = 250 \mu A$, referenced to 25°C		34		mV/°C	
I _{DSS}	Zero Gate Voltage Drain Current	$V_{DS} = 32V, V_{GS} = 0V$ $T_{.1} = 55^{\circ}C$			1 10	μΑ μΑ	
I _{GSS}	Gate to Source Leakage Current	$V_{GS} = \pm 20V, V_{DS} = 0V$			±100	nA	
On Chara	acteristics (Note 2)						
V _{GS(th)}	Gate to Source Threshold Voltage	$V_{GS} = V_{DS}, I_D = 250 \mu A$	1	1.8	3	V	
$\frac{\Delta V_{GS(th)}}{\Delta T_J}$	Gate to Source Threshold Voltage Temperature Coefficient	$I_D = 250 \mu A$, referenced to 25°C		-5		mV/°C	
	Drain to Source On Resistance	V _{GS} = 10V, I _D = 12.8A		9	10.5		
r _{DS(on)}		V _{GS} = 4.5V, I _D = 11.4A		10	12.3	mΩ	
		V _{GS} = 10V, I _D = 12.8A,T _J = 125°C		13	15		
9 FS	Forward Transconductance	V _{DS} = 10V, I _D = 12.8A		75.3		S	
C _{iss} C _{oss}	Input Capacitance Output Capacitance Reverse Transfer Capacitance	V _{DS} = 20V, V _{GS} = 0V, f = 1MHz		2000 250 150	2600 350 250	pF pF pF	
C _{rss}	Gate Resistance	f = 1MHz		150 1.3	250	p⊢ Ω	
_{Rg} Switchin	g Characteristics	1 - 11/11/2		1.0		52	
t _{d(on)}	Turn-On Delay Time	$M_{} = 20M_{} = 12.80$		11	20	ns	
t _r	Rise Time	$V_{DD} = 20V, I_D = 12.8A$ $V_{GS} = 10V, R_{GEN} = 4.5\Omega$		14	25	ns	
t _{d(off)}	Turn-Off Delay Time	GS GS GEN GEN		27	42	ns	
t _f	Fall Time			7	14	ns	
Qg	Total Gate Charge at V _{GS} = 10V			35	49	nC	
Qg	Total Gate Charge at V_{GS} = 5V	V _{DS} = 20V, I _D = 12.8A,		19	27	nC	
Q _{gs}	Gate to Source Gate Charge			6		nC	
Q _{gd}	Gate to Drain "Miller"Charge			7		nC	
	urce Diode Characteristics a	nd Maximum Ratings					
	Source to Drain Diode, Forward Volta	ge V _{GS} = 0V, I _S = 12.8A (note 2)		0.84	1.2	V	
V _{SD}							
V _{SD} t _{rr}	Reverse Recovery Time	$I_F = 12.8A, d_{iF}/d_t = 100A/\mu s$		19	29	ns	

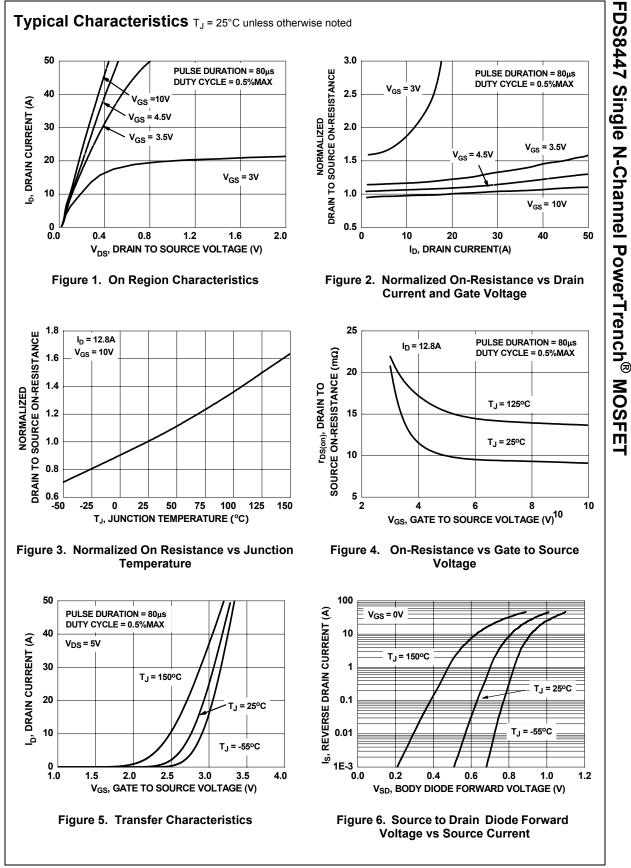
1: R_{0JA} is the sum of the junction-to-case and case-to- ambient thermal resistance where the case thermal reference is defined as the solder mounting surface of the drain pins. R_{0JC} is guaranteed by design while R_{0JA} is determined by the user's board design.



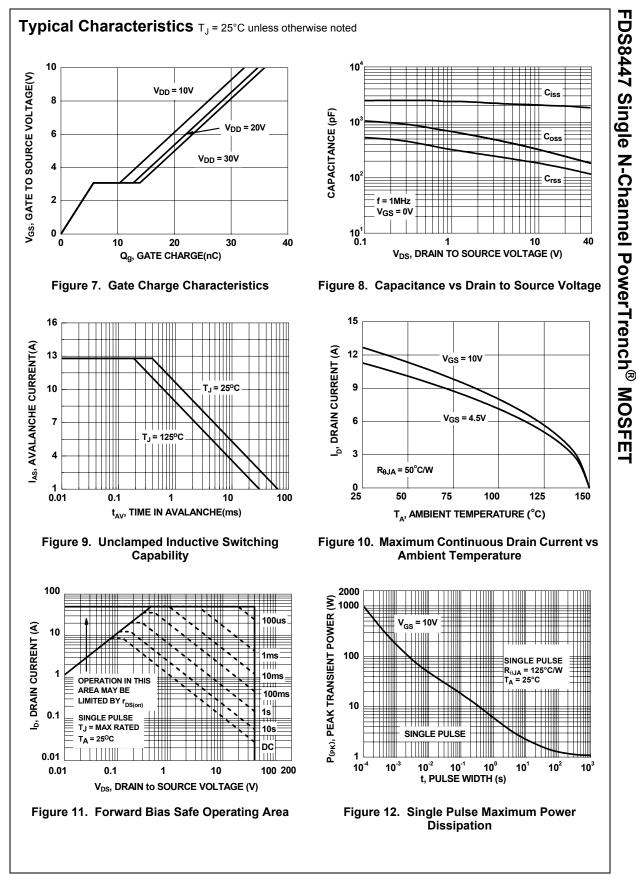
2: Pulse Test: Pulse Width < 300 us, Duty Cycle < 2.0%. **3:** Starting T_J = 25°C, L = 3mH, I_{AS} = 10A, V_{DD} = 40V, V_{GS} = 10V.

a) 50°C/W when mounted on a 1in² pad of 2 oz copper

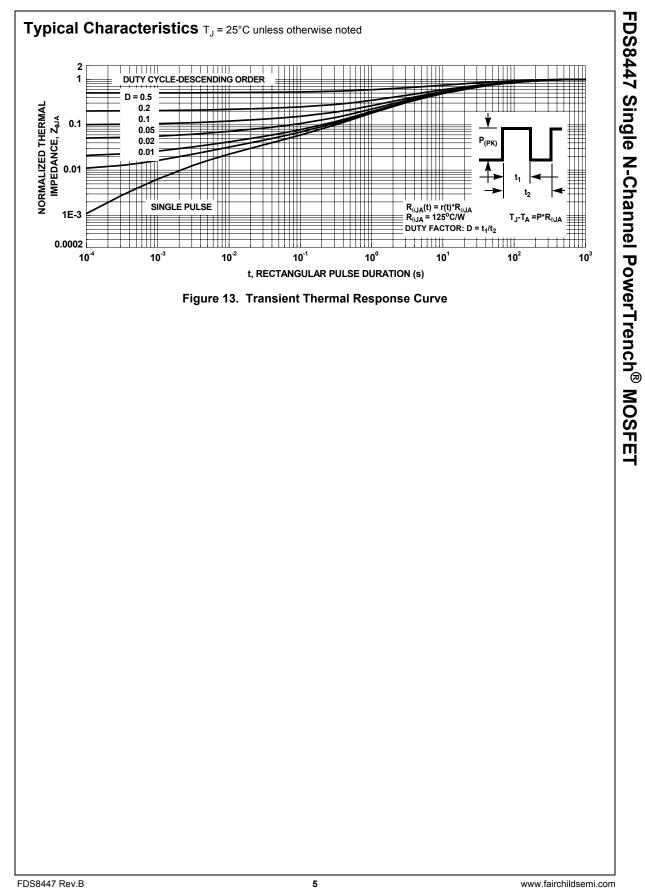
b) 125°C/W when mounted on a minimum pad .



FDS8447 Rev.B



FDS8447 Rev.B





SEMICONDUCTOR

FAIRCHILD SEMICONDUCTOR TRADEMARKS

The following are registered and unregistered trademarks Fairchild Semiconductor owns or is authorized to use and is not intended to be an exhaustive list of all such trademarks.

	ACEx™	FACT Quiet Series™	OCX™	SILENT SWITCHER [®]	UniFET™
	ActiveArray™	GlobalOptoisolator™	OCXPro™	SMART START™	VCX™
	Bottomless™	GTO™	OPTOLOGIC [®]	SPM™	Wire™
	Build it Now™	HiSeC™	OPTOPLANAR™	Stealth™	
	CoolFET™	I ² C™	PACMAN™	SuperFET™	
	CROSSVOLT™	<i>i-Lo</i> ™	POP™	SuperSOT™-3	
	DOME™	ImpliedDisconnect [™]	Power247™	SuperSOT™-6	
	EcoSPARK™	IntelliMAX™	PowerEdge™	SuperSOT™-8	
	E ² CMOS™	ISOPLANAR™	PowerSaver™	SyncFET™	
	EnSigna™	LittleFET™	PowerTrench [®]	TCM™	
	FACT [®]	MICROCOUPLER™	QFET [®]	TinyBoost™	
	FAST®	MicroFET™	QS™	TinyBuck™	
	FASTr™	MicroPak™	QT Optoelectronics [™]	TinyPWM™	
	FPS™	MICROWIRE™	Quiet Series™	TinyPower™	
	FRFET™	MSX™	RapidConfigure™	TinyLogic [®]	
		MSXPro™	RapidConnect™	TINYOPTO™	
Across the board. Around the world.™			µSerDes™	TruTranslation™	
The Power Franchise [®]			ScalarPump™	UHC [®]	
	Programmable Activ	e Droon™			

Programmable Active Droop™

DISCLAIMER

FAIRCHILD SEMICONDUCTOR RESERVES THE RIGHT TO MAKE CHANGES WITHOUT FURTHER NOTICE TO ANY PRODUCTS HEREIN TO IMPROVE RELIABILITY, FUNCTION, OR DESIGN. FAIRCHILD DOES NOT ASSUME ANY LIABILITY ARISING OUT OF THE APPLICATION OR USE OF ANY PRODUCT OR CIRCUIT DESCRIBED HEREIN; NEITHER DOES IT CONVEY ANY LICENSE UNDER ITS PATENT RIGHTS, NOR THE RIGHTS OF OTHERS. THESE SPECIFICATIONS DO NOT EXPAND THE TERMS OF FAIRCHILD'S WORLDWIDE TERMS AND CONDITIONS, SPECIFICALLY THE WARRANTY THEREIN, WHICH COVERS THESE PRODUCTS.

LIFE SUPPORT POLICY

PRODUCT STATUS DEFINITIONS

FAIRCHILD'S PRODUCTS ARE NOT AUTHORIZED FOR USE AS CRITICAL COMPONENTS IN LIFE SUPPORT DEVICES OR SYSTEMS WITHOUT THE EXPRESS WRITTEN APPROVAL OF FAIRCHILD SEMICONDUCTOR CORPORATION.

As used herein:

 Life support devices or systems are devices or systems which, (a) are intended for surgical implant into the body, or (b) support or sustain life, or (c) whose failure to perform when properly used in accordance with instructions for use provided in the labeling, can be reasonably expected to result in significant injury to the user. 2. A critical component is any component of a life support device or system whose failure to perform can be reasonably expected to cause the failure of the life support device or system, or to affect its safety or effectiveness.

Datasheet Identification	Product Status	Definition		
Advance Information	Formative or In Design	This datasheet contains the design specifications for product development. Specifications may change in any manner without notice.		
Preliminary	First Production	This datasheet contains preliminary data, and supplementary data will be published at a later date. Fairchild Semiconductor reserves the right to make changes at any time without notice to improve design.		
No Identification Needed	Full Production	This datasheet contains final specifications. Fairchild Semiconductor reserves the right to make changes at any time without notice to improve design.		
Obsolete	Not In Production	This datasheet contains specifications on a product that has been discontinued by Fairchild semiconductor. The datasheet is printed for reference information only.		

ON Semiconductor and are trademarks of Semiconductor Components Industries, LLC dba ON Semiconductor or its subsidiaries in the United States and/or other countries. ON Semiconductor owns the rights to a number of patents, trademarks, copyrights, trade secrets, and other intellectual property. A listing of ON Semiconductor's product/patent coverage may be accessed at <u>www.onsemi.com/site/pdf/Patent-Marking.pdf</u>. ON Semiconductor reserves the right to make changes without further notice to any products herein. ON Semiconductor makes no warranty, representation or guarantee regarding the suitability of its products for any particular purpose, nor does ON Semiconductor assume any liability arising out of the application or use of any product or circuit, and specifically disclaims any and all liability, including without limitation special, consequential or incidental damages. Buyer is responsible for its products and applications using ON Semiconductor products, including compliance with all laws, regulations and safety requirements or standards, regardless of any support or applications information provided by ON Semiconductor. "Typical" parameters which may be provided in ON Semiconductor data sheets and/or specifications can and do vary in different applications and actual performance may vary over time. All operating parameters, including "Typicals" must be validated for each customer application by customer's technical experts. ON Semiconductor does not convey any license under its patent rights of others. ON Semiconductor products are not designed, intended, or authorized for use as a critical component in life support systems or any FDA Class 3 medical devices or medical devices with a same or similar classification in a foreign jurisdiction or any devices intended for implantation in the human body. Should Buyer purchase or use ON Semiconductor has against all claims, costs, damages, and expenses, and reasonable attorney fees arising out of, directly or indirectly, any claim of personal injury or death ass

PUBLICATION ORDERING INFORMATION

LITERATURE FULFILLMENT:

Literature Distribution Center for ON Semiconductor 19521 E. 32nd Pkwy, Aurora, Colorado 80011 USA Phone: 303-675-2175 or 800-344-3860 Toll Free USA/Canada Fax: 303-675-2176 or 800-344-3867 Toll Free USA/Canada Email: orderlit@onsemi.com N. American Technical Support: 800–282–9855 Toll Free USA/Canada Europe, Middle East and Africa Technical Support: Phone: 421 33 790 2910

Japan Customer Focus Center Phone: 81-3-5817-1050 ON Semiconductor Website: www.onsemi.com

Order Literature: http://www.onsemi.com/orderlit

For additional information, please contact your local Sales Representative

© Semiconductor Components Industries, LLC