# **SPECIFICATION**

## OF PRODUCTS

CUSTOMER	:_	
PRODUCT NAME	: <u>D</u>	DIELECTRIC ANTENNA ELEMENT
PART NUMBER	:	YNX-2525-TS-011

Approved by	Checked by	Drawn by

Approval Sheet		
Customer		
Supplier P/N	YNX-2525-TS-011	
Customer P/N		

Customer's Approval Certificate		
Checked & Approved by		
Date		

Please return this copy as a certification of your approved.

#### 1 SCOPE

This specification shall cover the characteristics of the dielectric antenna element with the type YNX-2525-TS-011

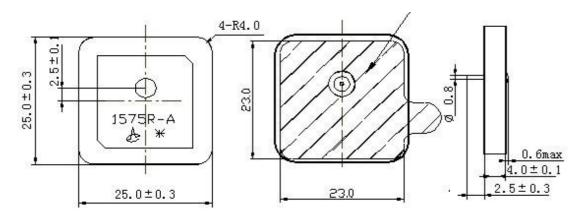
#### 2 PART NO.

PART NUMBER	CUSTOMER PART NO	SPECIFICATION NO
YNX-2525-TS-011		

#### 3 OUTLINE DRAWING AND DIMENSIONS

- 3.1 Appearance: No visible damage and dirt.
- 3.2 The products conform to the ROHS directive and national environment protection law.

#### 3.3 Dimensions



\*: EIAJ Monthly Code

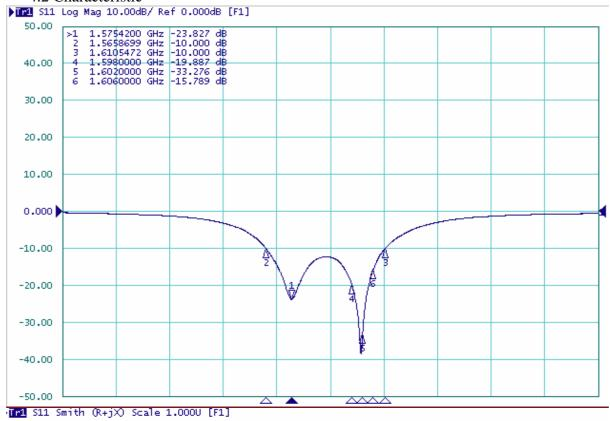
#### 4 ELECTRICAL SPECIFICATIONS

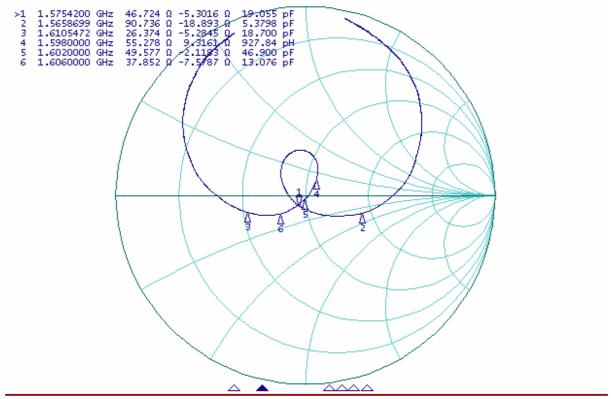
## 4.1 Performance Characteristics

Items	Content	
Nominal frequency MHz	1575~1608	
	(GPS: 1575, GLONASS: 1592~1608)	
Impedance $\Omega$	50	
Polarization Model	RHCP	
Frequency Temperature Coefficient	20ppm/deg.°C max	

<sup>\*</sup> Center frequency:-10dB bandwidth center frequency.

#### 4.2 Characteristic



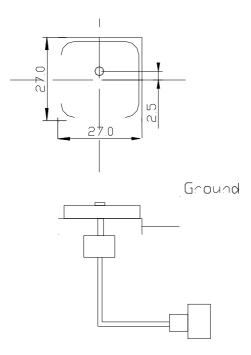


## 5 TEST

## 5.1 Test Conditions

Parts shall be measured under a condition (Temp.: °C± °C, Humidity :  $\pm$  R.H.).

## 5.2 Test Jig



## 6 ENVIRONMENTAL TEST

No.	Item	Test Condition	Remark
6.1	Humidity Test	The device is subjected to 90%~95% relative humidity 60°C °C for 96h~98h, then dry out at 25 °C 5 °C and less than 65% relative humidity for 2h~4h. After dry out the device shall satisfy the specification in table 1.	It shall fulfill the specifications in Table 1.
6.2	High Temperature Exposure	The device shall satisfy the specification in table 1 after leaving at 105°C for 96h~98h,provided it would be measured after 2h~4h leaving in 25°C 5°C and less than 65% relative humidity.	It shall fulfill the specifications in Table 1.
6.3	Low Temperature	The device shall satisfy the specification in table 1 after leaving at -40°C for 96h~98h,provided it would be measured after 2h~4h leaving in 25°C 5 °C and less than 65% relative humidity.	It shall fulfill the specifications in Table 1.
6.4	Temperature Cycle	Subject the device to -40 °C for 30 min. followed by a high temperature of 105 °C for 30 min cycling shall be repeated 5 times. At the room temperature for 1h prior to the measurement.	It shall fulfill the specifications in Table 1.
6.5	Vibration	Subject the device to vibration for 2h each in x, y and z axis with the amplitude of 1.5mm, the frequency shall be varied uniformly between the limits of 10Hz~55Hz.	It shall fulfill the specifications in Table 1.
6.6	Soldering Test	Lead terminals are heated up to 350°C 10°C for 5s 0.5 s with brand iron and then element shall be measured after being placed in natural conditions for 1 h. No visible damage and it shall fulfill the specifications in Table 1	It shall fulfill the specifications in Table 1.
6.7	Solder ability	Lead terminals are immersed in soldering bath of 260°C~290°C for 3s 0.5s. More than 95% of the terminal surface of the device shall be covered with fresh solder.	The terminals shall be at least 95% covered by solder.
6.8	Terminal Pressure Strength	Force of 2kg is applied to each lead in axial direction for 10s 1 s (see drawing). No visible damage and it shall fulfill the specifications in	Mechanical damage such as breaks shall not

QJ-3501-68-2015

	T. 4	
	Fig 1	occur.
	116 1	occur.

FIG 1

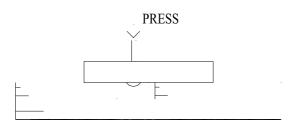


TABLE 1

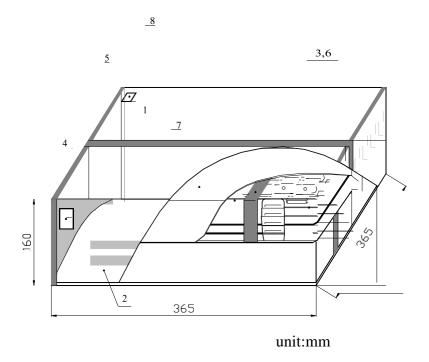
Item	Specification After Test (MHz)
Center Frequency change	2.0
-10dB Bandwidth Change	2.0

## 7. PACKAGE

To protect the products in storage and transportation, it is necessary to pack them (outer and inner package) .On paper pack, the following requirements are requested.

## 7.1 Dimensions and Mark

At the end of package, the warning (moisture proof, upward put) should be stick to it.Dimensions and Mark (see below)



NO.	Name	Quantity
1	Inner Box	4
2	Package	1
3	Vacuum Bag	4
4	Certificate of approval	1
5	Label	5
6	Cushion	20
7	Package Base	24
8	Adhesive tape	3.5m

## 7.2 Section of package

Package is made of corrugated paper with thickness of 0.8cm.Package has 4 inner boxes, each box has 1 vacuum bag.

## 7.3 Quantity of package

Per package base 50 elements

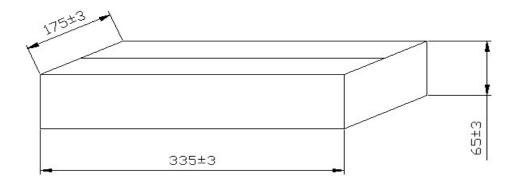
Per vacuum bag 5 package bases

Per inner box 1 vacuum bag

Per package 4 inner boxes

(1000 pieces of elements )

## 7.4 Inner box Dimensions



unit:mm

8. EIAJ Monthly Code

2007 / 2009/2011/2013/2015		2006 / 2008 / 2010/2012/2014	
MONTH	CODE	MONTH	CODE
JAN	A	JAN	N
FEB	В	FEB	P
MAR	С	MAR	Q
APR	D	APR	R
MAY	Е	MAY	S
JUN	F	JUN	T
JUL	G	JUL	U
AUG	Н	AUG	V
SEP	J	SEP	W
OCT	K	OCT	X
NOV	L	NOV	Y
DEC	M	DEC	Z

#### 9. OTHER

- 9.1 Caution of use
- 9.1.1 Please don't apply excess mechanical stress to the component and terminals at soldering.
- 9.1.2 The component may be damaged when an excess stress will be applied.
- 9.1.3 This specification mentions the quality of the component as a single unit. Please insure the component is thoroughly evaluated in your application circuit.
- 9.2 Notice
- 9.2.1 Please return one of these specifications after your signature of acceptance.
- 9.2.2 When something gets doubtful with this specification, we shall jointly work to get an agreement