

Document Name	Document No.	Ver	Date	Page
LP604374-PCM-LD Specification	ZJQM-RD-SPC-A0990	0.0	2015-4-23	1/8

# EEMB CO., LTD

## **Polymer Li-ion Battery**

## Specification

Model:	LP604374-PCM-LD
Capacity:	2200mAh

Prepared	Checked	Approved

#### Customer:

stomer confirmation):	

Address: Room ABCD,25/F, Block A, Fortune Plaza, NO.7060 Shennan Road Shenzhen, China Postal code: 518040

Phone: 0086-755-83022275

FAX: 0086-755-83021966

http://www.eemb.com



em3 .	Document Name	Document No.	Ver	Date	Page
-	LP604374-PCM-LD Specification	ZJQM-RD-SPC-A0990	0.0	2015-4-23	2/8

### Catalog

Chapter	Content	Page
0	Catalog	2
1	Scope	3
2	Battery Cell Basic Characteristics	3
2.1	Model	3
2.2	Capacity	3
2.3	Nominal Voltage	3
2.4	Weight	3
2.5	Internal Impedance	3
2.6	Dimension	3
2.7	Charge	3
2.8	Discharge	3
2.9	Operation Temperature	3
2.10	Storage Temperature	3
2.11	Storage Relative Humidity	3
3	Battery Cell Shape and Dimensions	3
4	Appearance	4
5	Battery Cell Specification	4
5.1	Electrical Characteristics	4
5.1.1	1C <sub>5</sub> A rate discharge capacity	4
5.1.2	High temp. discharge capacity	4
5.1.3	Low temp. discharge capacity	4
5.1.4	Cycle Life	4
5.1.5	Capacity Retention	4
5.2	Acclimatization Characteristics	4
5.2.1	High Temp. and High Humidity	4
5.2.2	Vibration	4
5.2.3	Drop	4
5.2.4	Low-pressure	4
5.3	Safety Characteristics	5
5.3.1	Overcharge	5
5.3.2	Short-Circuit	5
5.3.3	Heating	5
5.3.4	Temperature cycle	5
6	Spec of PCM.	5-6
7	Battery Pack's Dimension	6
8	Battery Pack's Performance	6
9	Warranty	6
10	Matters Needing Attention	6~8



#### 1. Scope

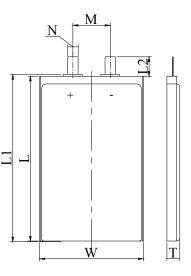
This product specification defines the requirements of the rechargeable polymer lithium-ion battery supplied to the customer by EEMB Co., Ltd.

#### 2. Battery Cell Basic Characteristics

No.		Item	Characteris	tics	Remark
2.1		Model	LP604374		
2.2	Comonitar	Nominal Capacity	2200	mAh	0.2C <sub>5</sub> A
2.2	Capacity	Minimum	2100	mAh	0.2C <sub>5</sub> A
2.3	Nom	inal Voltage	3.7	V	
2.4		Weight	Approx. 44	g	
2.5	Intern	al Impedance	≤ 70	mΩ	AC 1KHz(50% charge)
		Length	≤ 75	mm	
2.6	Dimension	Width	≤ 43.5	mm	
		Thickness	≤ 6.3	mm	
2.7	Standard Operation Range	Charge Voltage	4.200±0.020	V	
		Discharge Voltage	2.750±0.005	V	
2.8	Current	Charge	2200	mA	$1C_5A$ (CC&CV)
2.0	Current	Discharge	4400	mA	2.0C <sub>5</sub> A
2.9	Charge	End off Current	44	mA	0.02C <sub>5</sub> A
2.10	Operation	Charge	$0 \sim 45$	°C	
2.10	Temperature	Discharge	-20 ~ +60	°C	
	<u>C</u>	1 month	-20 ~ +60	°C	
2.11	Storage Temperature	3 month	-20 ~ +45	°C	
	remperature	12 month	-20 ~ +25	°C	
2.12	Storage R	elative Humidity	65±20	%	

#### 3. Battery Cell Shape and Dimensions (Unit: mm)

Item	Specification	
Т	Max6.3	
W	Max43.5	
L	Max75	
L1	Max76	
L2	10±1	
М	$27 \pm 1$	
N	4±0.5	





### 4. Appearance

It shall be free from any defects such as remarkable scratches, breaks, cracks, discoloration, leakage, or middle deformation.

## 5. Battery Cell Specification

#### **5.1 Electrical Characteristics**

No.	Item	Criteria	Test Instructions
5.1.1	1C <sub>5</sub> A rate discharge capacity	Discharge Capacity≥ Minimum Capacity	Full charge at $20\pm5$ °C, rest for 60 min, then discharge at the same temperature with $1.0C_5A$ to $2.75V$ .
5.1.2	High temp. discharge capacity	Discharge Time≥54min	Full charge at $20\pm5$ °C, store at $55\pm2$ °C for 2h, then discharge at the same temperature with $1.0C_5A$ to 2.75V.
5.1.3	Low temp. discharge capacity	Discharge Time≥4.25h	Full charge at $20\pm5^{\circ}$ C, store at $-10^{\circ}$ C $\pm2^{\circ}$ C for 16h~24h, then discharge at the same temperature with $0.2C_5$ A to $2.75V$
5.1.4	Cycle Life	≥500 cycles (0.5C <sub>5</sub> A) ≥800 cycles (0.2C <sub>5</sub> A)	After full charge, rest for 10 min, then discharge at constant current to 2.75V, rest for 10 minutes. Repeat above steps until the two consecutive cycles of discharge time is less than the regulated time. (500 cycles≥96min, 800 cycles≥240min)
5.1.5	Capacity Retention	Discharge Time≥4.5 h	After full charge, store at $20\pm5$ °C for 28 days. Then discharge with $0.2C_5A$ to $2.75V$

#### **5.2 Acclimatization Characteristics**

No.	Item	Criteria	Test Instructions
521	High Temp. and High Humidity	fire or explosion;	After full charge, store at $40^{\circ}C\pm 2^{\circ}C(90\%\sim95\%RH)$ for 48h. After test, place at $20^{\circ}C\pm 5^{\circ}C$ for 2h and then discharge with $1C_5A$ to end-voltage
5.2.2	Vibration	No damnification, leakage, no fire or explosion; Battery Voltage≥3.6V	Batteries are vibrated 30 min in three mutually perpendicular directions with amplitude of 0.38mm (10~30Hz) or 0.19mm (30~55Hz) and the scanning rate of loct per min
5.2.3	Drop	No leakage, no fire or explosion; Discharge Time≥51 min	Batteries are dropped onto a hard board with the thickness of 18~20mm from 1meter
5.2.4	Low-pressure	No leakage, no fire or explosion	Put the batteries in a sealed vacuum and reduce internal pressure gradually to lower than 11.6 kpa. Keep for 6h



Document Name	Document No.	Ver	Date	Page
LP604374-PCM-LD Specification	ZJQM-RD-SPC-A0990	0.0	2015-4-23	5/8

#### **5.3 Safety Characteristics**

No.	Item	Criteria	Test Instructions	
5.3.1	Overcharge	No fire or explosion	Charged the cells at $3C_5A$ current $20\pm5$ °C with a voltage limit of 4.8V and Current close to 0 A	
5.3.2	Short-Circuit	The maximum	Place the battery with thermocouple into a fume hood, and short-circuit by connecting the positive and negative terminals (resistance load of $0.1\Omega$ ), monitoring the battery temperature changes in the course of test. End the test when the battery temperature drops to about 10°C lower than peak value.	
5.3.3	Heating	No fire or explosion	Cell is heated in a circulating air oven at a rate of $(5\pm 2)^{\circ}$ per minute to $130\pm 2^{\circ}$ , and then placed for 30 minutes at $130\pm 2^{\circ}$	
5.3.4	-			
	Note: Unless otherwise specified, all tests stated in this specification are conducted at the following conditions: Temp. : $23\pm2^{\circ}$ ; Relative Humidity: $25\% \sim 85\%$ .			

#### 6. Specification of PCM

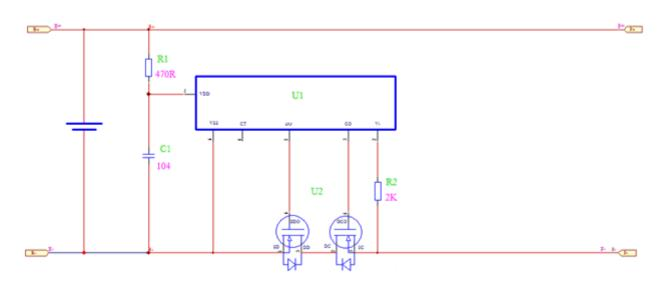
The specification shall be applied to Lithium polymer battery protection circuit module manufactured by EEMB CO., LTD.

#### 6.1.0 Basic Specification( $T=25^{\circ}C$ )

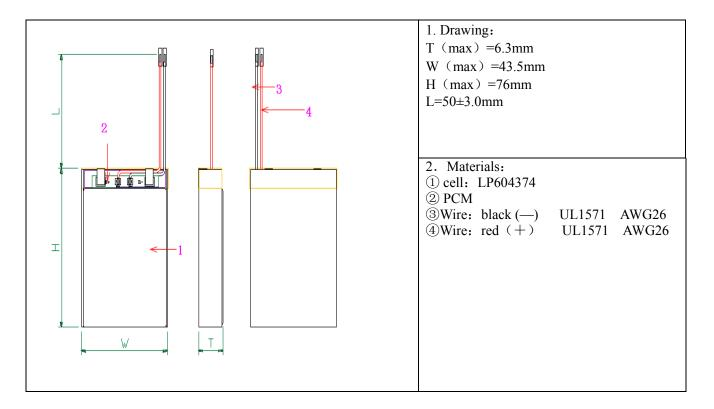
Item	Symbol	Content			Criterion		
Over charge Protection	$\mathbf{V}_{\text{DET1}}$	Over charge detection voltage			4.28±0.05V/Cell		
	tV <sub>DET1</sub>	Over charge detection delay time			0.96S-1.40S		
	$\mathbf{V}_{\text{REL1}}$	Over charge release voltage			4.175±0.1V/Cell		
Over discharge protection	V <sub>DET2</sub>	Over discharge detection voltage			3.0±0.10V/Cell		
	tV <sub>DET2</sub>	Over discharge detection delay time			115ms-173ms		
	V <sub>REL2</sub>	Over discharge release voltage			3.5±0.1V/Cell		
Limited to Max peak value current	peak v	alue(A)	2A	Constant time(S)	38		
Limited to Max loading current		constant (A)		1A			
Short protection		Detection condition			Exterior short circuit		
		Release condition			Cut short circuit		
Interior resistance	R <sub>DS</sub>		Main loop electrify resistance $R_{DS} \le 70 m\Omega$		$R_{DS} \leq 70 m \Omega$		
Current consumption	I <sub>DD</sub>	Cur	rent consume in nor	3µА Туре 7µА Мах			

TM					
JEMB	Document Name	Document No.	Ver	Date	Page
	LP604374-PCM-LD Specification	ZJQM-RD-SPC-A0990	0.0	2015-4-23	6/8

#### 6.2 PCM Circuit Diagram (FYI)



#### 7. Battery Pack's Dimension




#### 8. Battery Pack's Performance

Voltage:  $3.83V \sim 3.9V$ Internal Resistance:  $\leq 200 \text{m} \Omega$ 

#### 9. Warranty

One year warranty after the date of production



#### **10. Matters Needing Attention**

Strictly observes the following needing attention. EEMB will not be responsible for any accident occurred by handling outside of the precautions in this specification.

## ! Danger

- Strictly prohibits heat or throw cell into fire.
- Strictly prohibits throw and wet cell in liquid such as water, gasoline or drink etc.
- Strictly prohibits use leave cell close to fire or inside of a car where temperature may be above 60°C. Also do not charge / discharge in such conditions.
- Strictly prohibits put batteries in your pockets or a bag together with metal objects such as necklaces. Hairpins, coins, or screws. Do not store or transportation batteries with such objects.
- Strictly prohibits short circuit the (+) and (-) terminals with other metals.
- Do not place Cell in a device with the (+) and (-) in the wrong way around.
- Strictly prohibits pierce Cell with a sharp object such as a needle.
- Strictly prohibits disassemble or modify the cell.
- Strictly prohibits welding a cell directly.
- Do not use a Cell with serious scar or deformation.
- Thoroughly read the user's manual before use, inaccurate handling of lithium ion rechargeable cell may cause leakage, heat, smoke, an explosion, or fire, capacity decreasing.

## ! Warning

- Strictly prohibits put cell into a microware oven, dryer, or high-pressure container.
- Strictly prohibits use cell with dry cells and other primary batteries, or new and old battery or batteries of a different package, type, or brand.
- Stop charging the Cell if charging is not completed within the specified time.
- Stop using the Cell if abnormal heat, odor, discoloration, deformation or abnormal condition is detected during use, charge, or storage.
- Keep away from fire immediately when leakage or foul odor is detected.
- If liquid leaks onto your skin or clothes, wash well with fresh water immediately.
- If liquid leaking from the Cell gets into your eyes, do not rub your eyes. Wash them well with clean edible oil and go to see a doctor immediately.

## ! Caution

- Before using the Cell, be sure to read the user's manual and cautions on handling thoroughly.
- Charging with specific charger according to product specification. Charge with CC/CV method. Strictly prohibits revered charging. Connect cell reverse will not charge the cell. At the same time, it will reduce the charge-discharge characteristics and safety characteristics; this will lead to product heat and leakage.
- Store batteries out of reach of children so that they are not accidentally swallowed.
- If younger children use the Cell, their guardians should explain the proper handling.
- Before using the Cell, be sure to read the user's manual and cautions on handling thoroughly.
- Batteries have life cycles. If the time that the Cell powers equipment becomes much shorter than usual, the Cell life is at an end. Replace the Cell with a new same one.
- When not using Cell for an extended period, remove it from the equipment and store in a place with low humidity and low temperature.

TM					
	Document Name	Document No.	Ver	Date	Page
	LP604374-PCM-LD Specification	ZJQM-RD-SPC-A0990	0.0	2015-4-23	8/8

- While the Cell pack is charged, used and stored, keep it away from objects or materials with static electric charges.
- If the terminals of the Cell become dirty, wipe with a dry clothe before using the Cell.
- Storage the cells in storage temperature range as the specifications. After full discharged, we suggest that charging to 3.7~4.0V. with no using for a long time.
- Battery should be charged and discharged every 3 months at 0.2 C during long term storage, and then charge to 50-70% of the capacity for storage.
- Do not exceed these ranges of the following temperature ranges:

Charge temperature range  $: 0^{\circ}C$  to  $45^{\circ}C$ ;

Discharge temperature range :  $-20^{\circ}$ C to  $60^{\circ}$ C.

Store less than 1 month  $:-20^{\circ}\text{C} - +60^{\circ}\text{C}$ 

Store less than 3 months  $: -20^{\circ}C - +45^{\circ}C$ 

Store less than 1 year  $: -20^{\circ}C - +25^{\circ}C$ 

## **!** Special Notice

Keep the cells in 50% charged state during long period storage. We recommend to charge the battery up to 50% of the total capacity every 3 months after receipt of the battery and maintain the voltage 3.7~4.0V. And store the battery in cool and dry place.

EEMB reserves the final explanation. Please use battery strictly according to specification. EEMB will not be responsible for any inappropriate operation. EEMB keeps the right to change product specifications without previous notice. If any question, please consult with the manufacturer