

3.2x1.6mm SMD CHIP LED LAMP

Part Number: KPTD-3216SURC Hyper Red

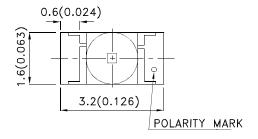
Features

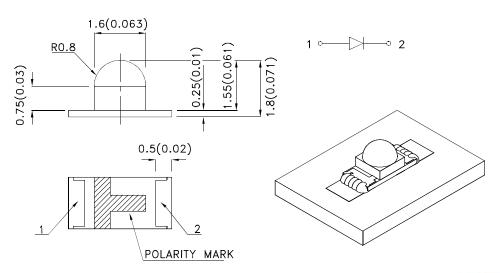
- 3.2mmX1.6mm SMT LED, 1.8mm thickness.
- Low power consumption.
- Ideal for backlight and indicator.
- Various colors and lens types available.
- Package: 2000pcs / reel .
- Moisture sensitivity level : level 3.
- RoHS compliant.

Description

The Hyper Red source color devices are made with Al-GaInP on GaAs substrate Light Emitting Diode.

Package Dimensions





- 1. All dimensions are in millimeters (inches).
- 2. Tolerance is $\pm 0.2(0.008")$ unless otherwise noted.
- The specifications, characteristics and technical data described in the datasheet are subject to change without prior notice.
 The device has a single mounting surface. The device must be mounted according to the specifications.

SPEC NO: DSAB0374 **REV NO: V.15A DATE: JUL/17/2013** PAGE: 1 OF 5 CHECKED: Allen Liu APPROVED: WYNEC DRAWN: Q.M.Chen ERP: 1203002299

Selection Guide

Part No.	Dice	ice Lens Type	lv (mcd) [2] Dice Lens Type @ 20mA			Viewing Angle [1]
			Min.	Тур.	201/2	
KDTD 2246CUDC	Lhyper Ded (AlCalaD)	Water Clear	1000	1600	35°	
KPTD-3216SURC	Hyper Red (AlGaInP)	Water Clear	*300	*850	35	

Notes:

- 1. 01/2 is the angle from optical centerline where the luminous intensity is 1/2 of the optical peak value.

 2. Luminous intensity/ luminous Flux: +/-15%.

 * Luminous intensity value is traceable to the CIE127-2007 compliant national standards.

Electrical / Optical Characteristics at TA=25°C

Symbol	Parameter	Device	Тур.	Max.	Units	Test Conditions
λpeak	Peak Wavelength	Hyper Red	645		nm	IF=20mA
λD [1]	Dominant Wavelength	Hyper Red	630		nm	IF=20mA
Δλ1/2	Spectral Line Half-width	Hyper Red	27		nm	IF=20mA
С	Capacitance	Hyper Red	45		pF	VF=0V;f=1MHz
VF [2]	Forward Voltage	Hyper Red	1.9	2.5	V	IF=20mA
lr	Reverse Current	Hyper Red		10	uA	VR=5V

Notes:

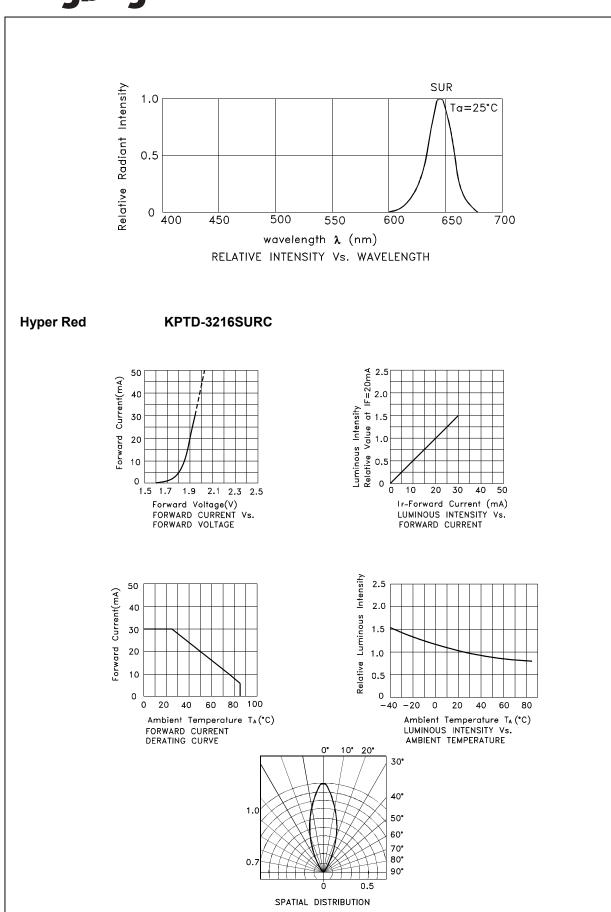
- 1.Wavelength: +/-1nm.
- 2. Forward Voltage: +/-0.1V.
- 3. Wavelength value is traceable to the CIE127-2007 compliant national standards.

Absolute Maximum Ratings at TA=25°C

Abootato maximum ratingo at 171 20 0					
Parameter	Hyper Red	Units			
Power dissipation	75	mW			
DC Forward Current	30	mA			
Peak Forward Current [1]	185	mA			
Reverse Voltage	5	V			
Operating Temperature	-40°C To +85°C				
Storage Temperature	-40°C To +85°C				

Note: 1. 1/10 Duty Cycle, 0.1ms Pulse Width.

SPEC NO: DSAB0374 **REV NO: V.15A** DATE: JUL/17/2013 PAGE: 2 OF 5 APPROVED: WYNEC **CHECKED: Allen Liu** DRAWN: Q.M.Chen ERP: 1203002299



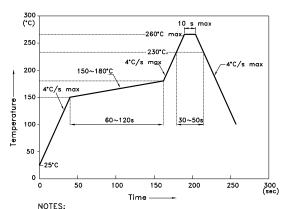
 SPEC NO: DSAB0374
 REV NO: V.15A
 DATE: JUL/17/2013
 PAGE: 3 OF 5

 APPROVED: WYNEC
 CHECKED: Allen Liu
 DRAWN: Q.M.Chen
 ERP: 1203002299

KPTD-3216SURC

Reflow soldering is recommended and the soldering profile is shown below. Other soldering methods are not recommended as they might cause damage to the product.

Reflow Soldering Profile For Lead-free SMT Process.



- NOTES:

 1.We recommend the reflow temperature 245°C(+/-5°C). The maximum soldering temperature should be limited to 260°C.

 2.Don't cause stress to the epoxy resin while it is exposed to high temperature.
 - to high temperature.

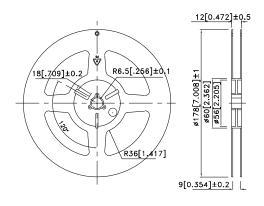
 3.Number of reflow process shall be 2 times or less.

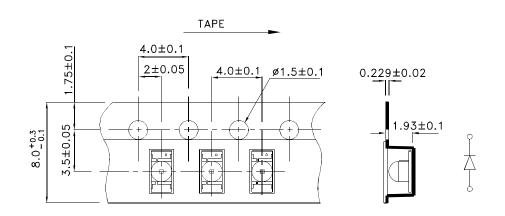
Recommended Soldering Pattern (Units: mm; Tolerance: ± 0.1)

1.75 2.0 1.75

Tape Dimensions (Units : mm)

Reel Dimension



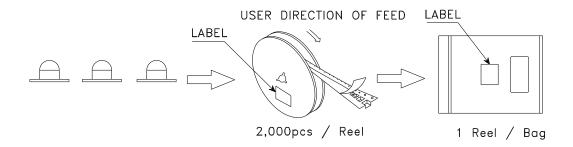


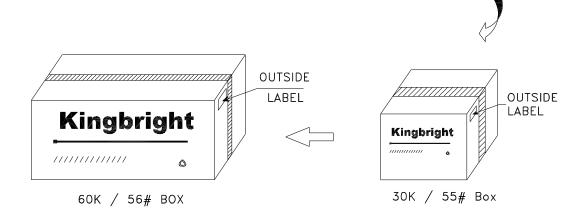
 SPEC NO: DSAB0374
 REV NO: V.15A
 DATE: JUL/17/2013
 PAGE: 4 OF 5

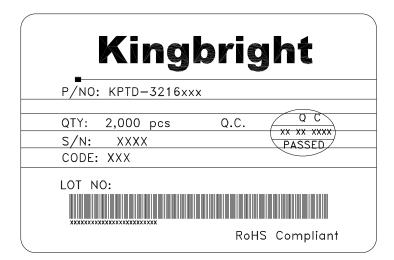
 APPROVED: WYNEC
 CHECKED: Allen Liu
 DRAWN: Q.M.Chen
 ERP: 1203002299

PACKING & LABEL SPECIFICATIONS

KPTD-3216SURC







Detailed application notes are listed on our website. http://www.kingbright.com/application notes

SPEC NO: DSAB0374 APPROVED: WYNEC REV NO: V.15A CHECKED: Allen Liu DATE: JUL/17/2013 DRAWN: Q.M.Chen PAGE: 5 OF 5 ERP: 1203002299