PAN	JIT
	SEMI
	CONDUCTOR

SURFACE MOUNT SWITCHING DIODES 100~250 V Voltage

350 mW Current

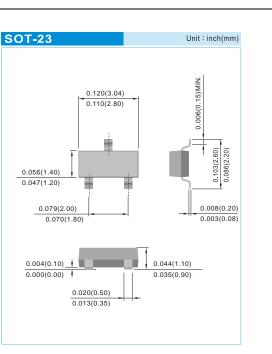
Features

- Fast switching speed.
- Surface mount package Ideally Suited for Automatic insertion
- Electrically Identical to Standard JEDEC
- High Conductance •
- Acquire quality system certificate : TS16949 • AEC-Q101 qualified ٠
- Lead free in compliance with EU RoHS2.0 (2011/65/EU & 2015/865/EU • directive).
- Green molding compound as per IEC61249 Std..(Halogen Free)

Mechanical Data

- Case: SOT-23, Plastic •
- Terminals: Solder plated, solderable per MIL-STD-750, Method 2026 •
- Approx. Weight: 0.0003 ounce, 0.0084 gram SINGLE
- Marking: Part number





Maximum Ratings ($T_A=25^{\circ}C$ unless otherwise noted)

PARAMETER	SYMBOL	BAS16-AU	BAS19-AU	BAS20-AU	BAS21-AU	UNIT
Marking Code		A6	A8	A80	A82	
Reverse Voltage	V _R	75	100	150	200	V
Peak Reverse Voltage	V _{RM}	100	120	200	250	V
Rectified Current (Average), Half Wave Rectification With Resistive Load And f \geq 50Hz	lo	250	200	200	200	v
Peak Forward Surge Current, tp=1µs Single Half Sine-Wave Superimposed On Rated Load	I _{FSM}	2	2.5	2.5	2.5	А
Power Dissipation Derate Above 25 °C	P _{TOT}	350	350	350	350	А
Maximum Forward Voltage	V _F	0.855@10mA	1.0@100mA	1.0@100mA	1.0@100mA	V
Maximum Dc Reverse Current At Rated Dc Blocking Voltage T _J =25 $^{\circ}$ C	I _R	1	1	1	1	μΑ
Typical Junction Capacitance (Notes1)	CJ	2	1.5	1.5	1.5	
Maximum Reverse Recovery Time (Note 2)	T _{RR}	6	50	50	50	nS
Typical Thermal Resistance (Note 3)	$R_{ extsf{ heta}JA}$	357				
Operating Junction Temperature And Storage Temperature Range	T _J ,T _{STG}	-55 to +150				

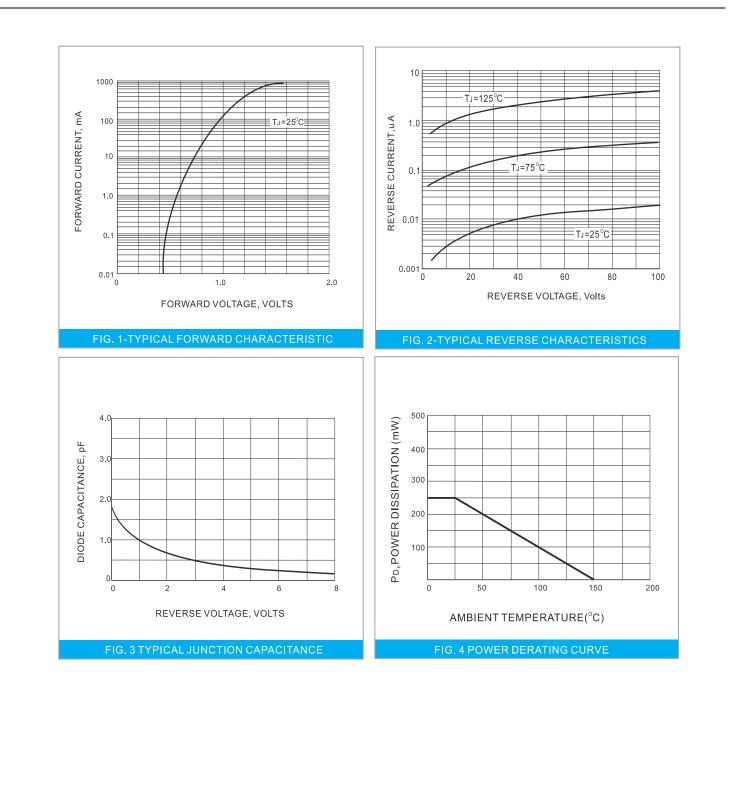
NOTES :

1. C_J at V_R=0, f=1MHz

2. From I_F=10mA to I_R =1mA, V_R=6Volts, R_L=100 Ω



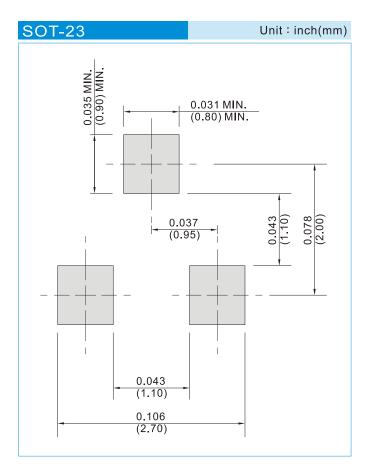








MOUNTING PAD LAYOUT



ORDER INFORMATION

- Packing information
 - T/R 12K per 13" plastic Reel T/R – 3K per 7" plastic Reel



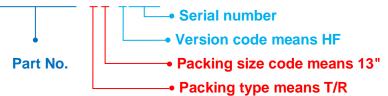


Part No_packing code_Version

BAS16-AU_R1_000A1 BAS16-AU_R2_000A1

For example :

RB500V-40_R2_00001



Packing Code XX			Version Code XXXXX			
Packing type	1 st Code	Packing size code	2 nd Code	HF or RoHS	1 st Code	2 nd ~5 th Code
Tape and Ammunition Box (T/B)	Α	N/A	0	HF	0	serial number
Tape and Reel (T/R)	R	7"	1	RoHS	1	serial number
Bulk Packing (B/P)	В	13"	2			
Tube Packing (T/P)	т	26mm	x			
Tape and Reel (Right Oriented) (TRR)	S	52mm	Y			
Tape and Reel (Left Oriented) (TRL)	L	PANASERT T/B CATHODE UP (PBCU)	U			
FORMING	F	PANASERT T/B CATHODE DOWN (PBCD)	D			





Disclaimer

- Reproducing and modifying information of the document is prohibited without permission from Panjit International Inc..
- Panjit International Inc. reserves the rights to make changes of the content herein the document anytime without notification. Please refer to our website for the latest document.
- Panjit International Inc. disclaims any and all liability arising out of the application or use of any product including damages incidentally and consequentially occurred.
- Panjit International Inc. does not assume any and all implied warranties, including warranties of fitness for particular purpose, non-infringement and merchantability.
- Applications shown on the herein document are examples of standard use and operation. Customers are responsible in comprehending the suitable use in particular applications. Panjit International Inc. makes no representation or warranty that such applications will be suitable for the specified use without further testing or modification.
- The products shown herein are not designed and authorized for equipments relating to human life and for any applications concerning life-saving or life-sustaining, such as medical instruments, aerospace machinery et cetera. Customers using or selling these products for use in such applications do so at their own risk and agree to fully indemnify Panjit International Inc. for any damages resulting from such improper use or sale.
- Since Panjit uses lot number as the tracking base, please provide the lot number for tracking when complaining.