MORNSUN[®]

Single high-speed RS485 isolated transceiver module (automatic switching), SMD package



FEATURES

- Small size, SMD package
- Integrated high efficient isolated DC-DC converter
 - Automatic send and receive data function
- High baud rate of up to 150kbps
- Two-port isolation test voltage (2.5kVDC)
- Operating ambient temperature range: -40°C to +85°C
- The bus supports maximum 128 nodes
- Set isolation and ESD bus protection in one
- EN62368 approval

The main function of the TD3315485H-A / TD5315485H-A series is to convert a logic level signal into isolated RS485 differential level signals. The special integrated IC technology of the RS485 transceiver achieves isolation between the power supply and the signal lines isolation, does RS485 communication and protects the bus all in one and the same module. The product's isolated power supply withstands a test voltage of up to 2500VDC. In addition, the product features an automatic switching function, that no longer requires the need to pass through the node to send and receive control signals, which to a certain extent, reduces the design complexity. The products are using pick and place SMD technology, thus enabling the use of fully automated processing. Also, they can easily be embedded in the user's end equipment, to achieve fully functional RS485 network connections.

Selection G	Selection Guide										
Certification	Part No.	Power input (VDC)	Baud rate (kbps)	Static Current (mA)	Max. Operating Current (mA)	lsolated power output (typ.)(VDC)	Number of Nodes				
	TD331S485H-A	3.15-3.45	150	37	90	5	128				
CE	TD531S485H-A	4.75-5.25	150	40	90	5	128				

Absolute Limits										
Item	Operating Conditions	Min.	Тур.	Max.	Unit					
	3.3V series	-0.7		5						
Input Surge Voltage (1sec.max.)	5.0V series	-0.7		7	VDC					
Reflow Soldering Temperature Peak temp. ≤245°C, duration ≤60s max.at 2 For details, please refer to IPC/JEDEC J-STD-0										

3.3V Input S	pecificatior	าร							
Item		Symbol	Min.	Тур.	Max.	Unit			
Power Supply Inp	ut Voltage	VCC	3.15	3.3	.3 3.45				
	High-level	ViH	0.7 * Vcc		3.6				
TXD Logic Level	Low-level	VIL	0		0.8	VDC			
DVD Legis Level	High-level	Voh	Vcc-0.4	3.1					
RXD Logic Level	Low-level	Vol	0	0.2	0.4	-			
TXD Drive Current		Г	2			mA			
RXD Output Current		lr	IR 10						
Serial Interface		Compatible with + 3.3 V UART interface only	Compatible with + 3.3 V UART interface only						

5.0V Input S	pecificatio	ns							
Item		Symbol	Min.	Тур.	Max.	Unit			
Power Supply Inp	ut Voltage	VCC	4.75	5	5.25				
	High-level	Vih	0.7Vcc		5.5	VDC			
TXD Logic Level	Low-level	VIL	0		0.8				
DVD Legie Leviel	High-level	Voн	Vcc-0.4	4.8	-				
RXD Logic Level	Low-level	Vol	0	0.2	0.4				
TXD Drive Current		μ	2			mA			
RXD Output Current		lr	lr 10						
Serial Interface		Compatible with + 5 V UART interface only	Compatible with + 5 V UART interface only						

MORNSUN®

MORNSUN Guangzhou Science & Technology Co., Ltd.

Industrial Bus

TD5(3)31S485H-A Series

MORNSUN[®]

Transmission Specifications									
Item		Symbol	Min.	Typ.	Max.	Unit			
Data Dolay	TXD Transmitter Delay	tτ			5				
Data Delay	RXD Receiver Delay	t _R			5	US			

Item	Symbol	Min.	Typ.	Max.	Unit		
Difference Level	Valifica), No load	1.5		-	VDC		
Difference Input Impedance	-7V≪Vcм≪+12V	96			ko		
Built-in Pull-down Resistor			47		kΩ		
Isolation Power Output Voltage*	Nominal input voltage	4.9	5	5.5	VDC		
Bus Interface Protection		ESD protection					

Truth Table Specificatio	ns					
Transceiver Control		Input	Output			
	CON	TXD	А	В	RXD	
Send Status		1	1	0	1	
		0	0	1	1	
	CON	VA-VB	RXD			
		≥-10mV	1			
Receive Status ^{0}		≤ -200m V	0			
		-200mV <va-vb<-10mv< td=""><td colspan="3">Undefined state</td></va-vb<-10mv<>	Undefined state			

Note: The receive threshold varies slightly with Vcc.

General Specifications		
Item	Operating Conditions	Value
Isolation Test	Electric Strength Test for 1 minute, leakage current <1mA	2500VDC
Insulation Resistance	At 500VDC	1000MΩ (input-output)
Operating Temperature		-40℃ to +85℃
Transportation and Storage Temperature		-50℃ to +105℃
Operating Humidity	Non-condensing	10% - 90%
Safety Class		CLASS III
Moisture Sensitivity Level (MSL)	IPC/JEDEC J-STD-020D.1	Level 1
Note: * For actual application, please re	efer to IPC/JEDEC J-STD-020D.1.	^

Mechanical Specifications					
Case Material	WH9100-F (UL94 V-0)				
Dimensions	SMD12; Dimension 17.00 x 12.14 x 9.45mm				
Weight	2.8g (Typ.)				
Cooling Method	Free air convection				

Electromagnetic Compatibility (EMC)									
Emissions	CE	CISPR32/EN55032 CLASS A (see Fig. 3)							
	ESD	IEC/EN 61000-4-2 Contact ±4kV / Air ± 8kV (A, B port, without external components)	Perf. Criteria B						
Immunity	EFT	IEC/EN 61000-4-4 ±2kV (A, B port)	Perf. Criteria B						
in the line of the	Surge	IEC/EN 61000-4-5 ±2kV (line to ground) (A, B port, common mode, without external components)	Perf. Criteria B						
	CS	IEC/EN 61000-4-6 3Vr.m.s (without external components)	Perf. Criteria A						

MORNSUN[®]

MORNSUN Guangzhou Science & Technology Co., Ltd.

MORNSUN®

Application Precautions

- 1. Carefully read and follow the instructions before use; contact our technical support if you have any question;
- 2. Do not use the product in hazardous areas;
- 3. Use only DC power supply source for this product. AC power supply is prohibited;
- 4. It is strictly forbidden to disassemble the product privately in order to avoid product failure or malfunction.
- 5. Hot-swap is not supported;
- 6. If the external input of TXD is insufficient, the pull-up resistor should be added according to the situation.

After-sales service

- 1. Factory inspection and quality control are strictly enforced before shipping any product; please contact your local representative or our technical support if you experience any abnormal operation or possible failure of the module;
- 2. The products have a 3-year warranty period, from the date of shipment. The product will be repaired or exchanged free of charge within the warranty period for any quality problem that occurs under normal use.

Applied circuit

Refer to the RS485 Isolated Industrial Bus Interface Module Application Manual.

Design Reference

1. Typical application circuit

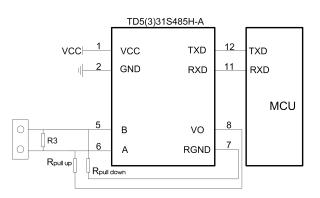


Fig. 1: Typical application

Figure 1 shows a typical connection circuit for the isolated transceiver module TD331S485H-A and TD531S485H-A. The TD531S485H-A module's power supply must be 5V and match the module's TXD and RXD pin interface level of 5V (not supporting any 3.3V system levels). Accordingly, TD331S485H-A module's power supply must be 3.3V and match the module's TXD and RXD pin interface level of 3.3V (not supporting any 5V system levels).

The module has a built-in $47k_{\Omega}$ pull-down resistor, which under normal circumstances meets the demand for the use of internal pull-up and pull-down resistors. Depending on the actual circuit, the use of additional external R pull-up and R pull-down resistor may be chosen.

2. Recommended port protection circuit

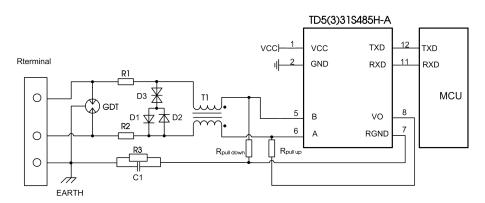


Fig. 2: Port protection circuit for harsh environments

Note: Ground shield of twisted wire pair reliably.



MORNSUN Guangzhou Science & Technology Co., Ltd.



Recommended components and values:

Component	Recommended part, value	Component	Recommended part, value
R3	1 Μ Ω	R1, R2	2.7 Ω /2W
C1	InF, 2kV	D1、D2	1N4007
TI	ACM2520-301-2P	D3	SMBJ8.5CA
GDT	B3D090L	Rterminal	1 20 Ω

As the modules internal A / B lines come with its own ESD protection, which generally satisfy most application environments without the need for additional ESD protection devices, when used in low level EMS conditions (eg EFT at 2kV), please refer to the typical circuit in Figure 1. For harsh and noisy application environments such as motors, high voltage/current switches, lightning, EFT at 4KV and similar however, we recommended that the user protects the module's A / B lines with additional measures and external components such as TVS, common mode inductors, gas discharge tube, shielded twisted pair of wires with the same single network Earth point. Figure 2 shows our recommended circuit diagram for such type of applications with components and values given in the table above. This recommendation is for reference only and may have to be adapted accordingly with appropriate component values in order to match the actual situation and application.



Fig.3

3. Precautions

1) TD531S485H-A is for 5V TTL level only (not compatible with 3.3V TTL level); TD331S485H-A is for 3.3V TTL level only (not compatible with 5V). 2) Pin3, Pin4, Pin9 and Pin10 are not drawn. Please leave pin7 open if unused.

3) We recommend using a shielded twisted pair of wires for the Data transmission line and using same single point earth connection for each of the networks.

4) Reference the truth table characteristics: When the A / B line differential voltage of the series of embedded isolated RS-485 transceiver module is \geq -10mV, the modules receiving level is high and when the A / B line differential voltage is \leq -200mV the modules receiving level is low; the modules receiving level is undefined when the A / B line differential voltage is greater than -200mV but less than -10mV, so the design is to ensure that the module will not be receiving this state. Depending on the actual situation, it is up to the user of the RS-485 network design or application to decide whether to add a termination resistor. Avoiding data communication errors: Regardless if the RS-485 network is static or dynamic, it is essential to avoid that the differential voltage of A / B line ever comes between -200mV and -10mV.

4. For additional information, please refer to our application note on www.mornsun-power.com



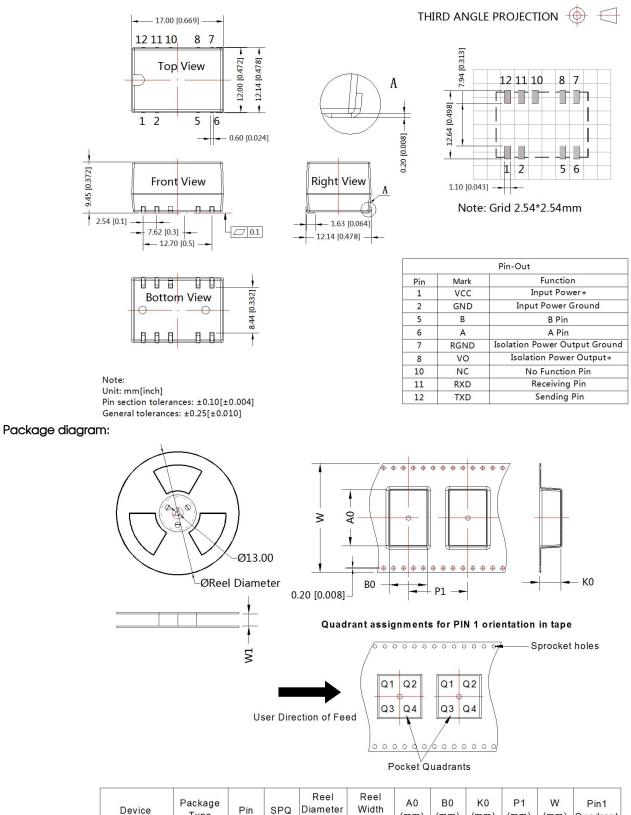
 MORNSUN Guangzhou Science & Technology Co., Ltd.

 2020.11.27
 A/5
 Page 4 of 6

 MORNSUN Guangzhou Science & Technology Co., Ltd. reserves the copyright and right of final interpretation

Dimensions and Recommended Layout

MORNSUN®



Device	Package Type	Pin	SPQ	Reel Diameter (mm)	Reel Width W1 (mm)	A0 (mm)	B0 (mm)	K0 (mm)	P1 (mm)	W (mm)	Pin1 Quadrant
TDx31S485	SMD	9	300	330.0	32.5	17.72	12.92	10.5	20.0	32.0	Q1
TDx31S485H	SMD	9	300	330.0	32.5	17.72	12.92	10.5	20.0	32.0	Q1
TDx31S485H-E	SMD	9	300	330.0	32.5	17.72	12.92	10.5	20.0	32.0	Q1
TDx31S485H-A	SMD	9	300	330.0	32.5	17.72	12.92	10.5	20.0	32.0	Q1

MORNSUN®

MORNSUN Guangzhou Science & Technology Co., Ltd.2020.11.27A/5Page 5 of 6



Notes:

- 1. For additional information on Product Packaging please refer to <u>www.mornsun-power.com</u>. The Tube Packaging bag number: 58240014; The Roll Packaging bag number: 58240013;
- 2. Unless otherwise specified, parameters in this datasheet were measured under the conditions of Ta=25°C, humidity<75%RH with nominal input voltage and rated output load;
- 3. All index testing methods in this datasheet are based on company corporate standards;
- 4. The performance indexes of the product models listed in this datasheet are as above, but some indexes of non-standard model products will exceed the above-mentioned requirements, and please directly contact our technician for specific information;
- 5. We can provide product customization service, please contact our technical staff;
- 6. Products are related to laws and regulations: see "Features" and "EMC";
- 7. Our products shall be classified according to ISO14001 and related environmental laws and regulations, and shall be handled by qualified units.

MORNSUN Guangzhou Science & Technology Co., Ltd.

Address: No. 5, Kehui St. 1, Kehui Development Center, Science Ave., Guangzhou Science City, Huangpu District, Guangzhou, P. R. ChinaTel: 86-20-38601850Fax: 86-20-38601272E-mail: info@mornsun.cnwww.mornsun-power.com

MORNSUN®

MORNSUN Guangzhou Science & Technology Co., Ltd.