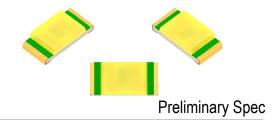


KPG-1005VWF-A1-5MAV

 $1.0 \times 0.5 \times 0.2 \text{ mm}$ (0402) SMD Chip LED Lamp



DESCRIPTIONS

- The source color devices are made with InGaN on Sapphire substrate Light Emitting Diode
- · Electrostatic discharge and power surge could damage the LEDs
- It is recommended to use a wrist band or anti-electrostatic glove when handling the LEDs
- · All devices, equipments and machineries must be electrically grounded

FEATURES

- 1.0 mm x 0.5 mm SMD LED, 0.2 mm thickness
- · Low power consumption
- · Wide viewing angle
- · Compatible with automatic placement equipment
- · Ideal for backlight and indicator
- Package: 4000 pcs / reel
- Moisture sensitivity level: 3
- Halogen-free
- · RoHS compliant

APPLICATIONS

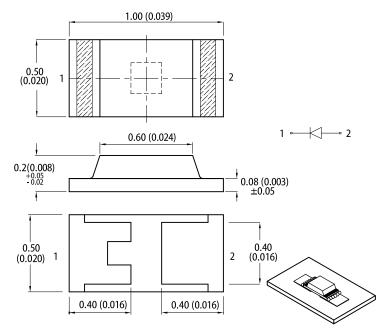
- Backlight
- · Status indicator
- · Home and smart appliances
- · Wearable and portable devices
- · Healthcare applications

ATTENTION

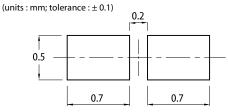
Observe precautions for handling electrostatic discharge sensitive devices



PACKAGE DIMENSIONS



RECOMMENDED SOLDERING PATTERN



Mask open area ratio: 80% Mask thickness: 80~100um

- All dimensions are in millimeters (inches).
 Tolerance is ±0.1(0.004") unless otherwise noted.
- 3. The specifications, characteristics and technical data described in the datasheet are subject to
- change without prior notice.

 4. The device has a single mounting surface. The device must be mounted according to the specifications.

SELECTION GUIDE

| Part Number | Emitting Color (Material) | Lens Type | Iv (mcd) @ 5mA [2] | | Viewing Angle [1] |
|---------------------|------------------------------|--------------------|--------------------|------|-------------------|
| | | | Min. | Тур. | 201/2 |
| KPG-1005VWF-A1-5MAV | White (InGaN) | Yellow Fluorescent | 180 | 310 | 160° |

Notes.

1. 01/2 is the angle from optical centerline where the luminous intensity is 1/2 of the optical peak value.

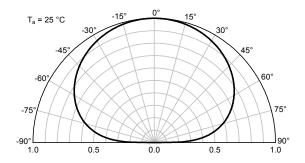
2. Luminous intensity / luminous flux: +/-15%.

3. Luminous intensity value is traceable to CIE127-2007 standards.

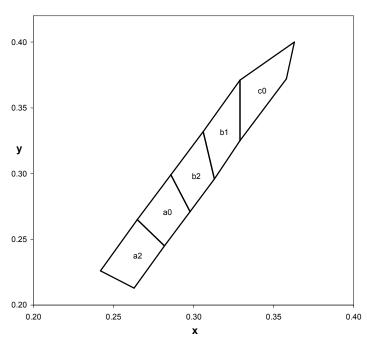


TECHNICAL DATA

SPATIAL DISTRIBUTION



CIE CHROMATICITY DIAGRAM



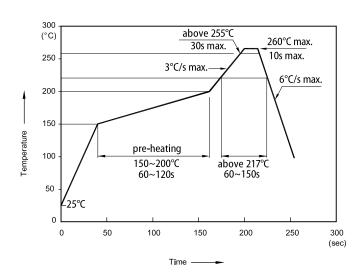
| X | у | | x | у |
|-------|---|---|-------|-------|
| 0.263 | 0.213 | a0 | 0.282 | 0.245 |
| 0.282 | 0.245 | | 0.298 | 0.271 |
| 0.265 | 0.265 | | 0.286 | 0.299 |
| 0.242 | 0.226 | | 0.265 | 0.265 |
| 0.298 | 0.271 | b1 | 0.313 | 0.296 |
| 0.313 | 0.296 | | 0.329 | 0.325 |
| 0.306 | 0.332 | | 0.329 | 0.371 |
| 0.286 | 0.299 | | 0.306 | 0.332 |
| 0.329 | 0.325 | | | |
| 0.358 | 0.372 | | | |
| 0.363 | 0.400 | | | |
| 0.329 | 0.371 | | | |
| | 0.263 0.282 0.265 0.242 0.298 0.313 0.306 0.286 0.329 0.358 0.363 | 0.263 0.213 0.282 0.245 0.265 0.265 0.242 0.226 0.298 0.271 0.313 0.296 0.306 0.332 0.286 0.299 0.329 0.325 0.358 0.372 0.363 0.400 | 0.263 | 0.263 |

Notes: Shipment may contain more than one chromaticity regions. Orders for single chromaticity region are generally not accepted. Measurement tolerance of the chromaticity coordinates is ±0.01.





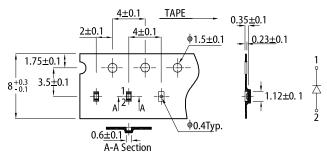
REFLOW SOLDERING PROFILE for LEAD-FREE SMD PROCESS



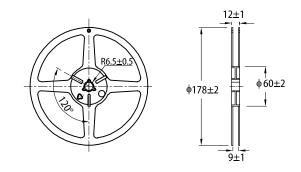
Notes:

- 1. Don't cause stress to the LEDs while it is exposed to high temperature 2. The maximum number of reflow soldering passes is 2 times.
- Reflow soldering is recommended. Other soldering methods are not recommended as they might cause damage to the product.

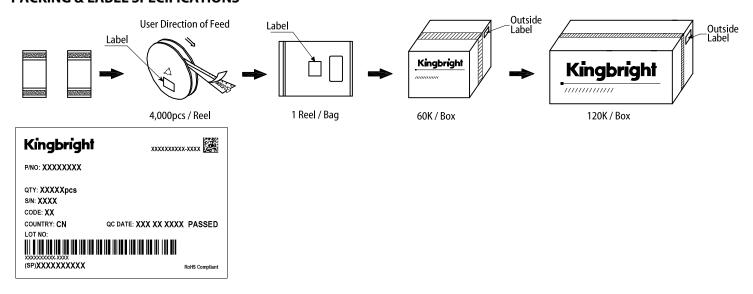
TAPE SPECIFICATIONS (units:mm)



REEL DIMENSION (units: mm)



PACKING & LABEL SPECIFICATIONS



PRECAUTIONARY NOTES

- The information included in this document reflects representative usage scenarios and is intended for technical reference only.

 The part number, type, and specifications mentioned in this document are subject to future change and improvement without notice. Before production usage customer should refer to the latest datasheet for the updated specifications.
- When using the products referenced in this document, please make sure the product is being operated within the environmental and electrical limits specified in the datasheet. If customer usage exceeds the specified limits, Kingbright will not be responsible for any subsequent issues.
- The information in this document applies to typical usage in consumer electronics applications. If customer's application has special reliability requirements or have life-threatening liabilities, such as automotive or medical usage, please consult with Kingbright representative for further assistance.

 The contents and information of this document may not be reproduced or re-transmitted without permission by Kingbright.

