MORNSUN[®]

Single high rate CANFD isolation transceiver module in SMD package

FEATURES

- Small SMD12 size measuring 17.00 x 12.14 x 9.45mm
- Two-port isolation test voltage (2.5kVDC)
- High baud rate up to 5 Mbps
- Operating ambient temperature range: -40°C to +105°C
- The bus supports maximum 110 nodes
- Set isolation and ESD bus protection in one

CE Report

RoHS

TD331SCANFD/TD531SCANFD series are single-channel high-rate compact-size CANFD (flexible data rate) isolated transceiver modules with an upgraded version of CAN. The main feature of the isolated CAN transceiver is to further enhance its data transmission performance that successfully achieves a data transfer rate of up to 5Mbit/s. Also, they can easily be embedded in the user's end equipment, to achieve fully functional CAN bus network connectivity. The products are using pick and place SMD packaging technology, thus enabling the use of fully automated processing.

Selection Guide										
Certification	Part No.	Power Input (VDC)	Baud Rate (bps)	Static Current (mA) (Typ.)	Maximum Operating Current (mA)	Bus Maximum Voltage (VDC)	Number of Nodes			
	TD331SCANFD	3.3	40k-5M	18	75	±58	110			
EN	TD531SCANFD	5	40k-5M	18	75	±58	110			

Absolute Limits									
Item	Operating Conditions	Min.	Тур.	Max.	Unit				
	3.3V series	-0.7		5					
Input Surge Voltage (1sec.max.)	5.0V series	-0.7		7	VDC				
Reflow Soldering Temperature		Peak temp. \leq 245°C, maximum duration \leq 60s at 217°C. Please also refer to IPC/JEDEC J-STD-020D.1.							

3.3V Input Spe	ecifications							
Item		Symbol	Min.	Тур.	Max.	Unit		
Power Supply Input Voltage		VCC	3.15	3.3	3.45			
TXD Logic Level	High-level	Vih	0.7Vcc		Vcc 0.3Vcc			
	Low-level	VIL	0			VDC		
DVD Logic Loval	High-level	Voh	Vcc-0.4	3.1				
RXD Logic Level	Low-level	Vol	0	0.2	0.4			
TXD Drive Current		μ	2			~^		
RXD Output Current		le	la 10		10	mA		
Serial Interface		Standard CAN controller interface	Standard CAN controller interface for +3.3V					

5.0V Input Spe	ecifications							
Item		Symbol	Min.	Тур.	Max.	Unit		
Power Supply Input Voltage		VCC	4.75	5	5.25			
TXD Logic Level	High-level	Vih	0.7Vcc		Vcc			
	Low-level	Vil	0		0.3Vcc	VDC		
	High-level	Vон	Vcc-0.4	4.8				
RXD Logic Level	Low-level	Vol	0	0.2	0.4			
TXD Drive Current		lτ	2			~ ^		
RXD Output Current		IR	lr 10		10	mA		
Serial Interface		Standard CAN controlle	Standard CAN controller interface for +5.0V					

MORNSUN[®]

MORNSUN Guangzhou Science & Technology Co., Ltd.

2022.03.31-A/5 Page 1 of 6

Industrial Bus TD5(3)31SCANFD Series

MORNSUN®

Transmission Specifications									
Item		Symbol		Min.	Typ.	Max.	Unit		
	TXD Transmitter Delay	tτ			55	130			
Data Delay	RXD Receiver Delay	†₽			65	135	ns		
	Cycle Delay	tpro(txd-rxd)			120	250			
Dominant Timeout					1.25	5	mS		

Output Spee	cifications						
Item		Symbol	Min.	Тур.	Max.	Unit	
Dominant Level	CANH	V(OD)CANH	2.75	3.5	4.5		
(Logic 0)	CANL	V(OD)CANL	0.5	1.5	2.25		
Recessive Level	CANH	V(OR)CANH	2	2.5	3	_	
(Logic 1)	CANL	V(OR)CANL	2	2.5	3		
	Dominant Level (Logic 0)	Vdiff(d)	1.5	2	3	VDC	
Differential Level	Recessive Level (Logic 1)	Vdiff(r)	-0.05	0	0.05	_	
Bus Pin Maximum	Withstand Voltage	Vx	-58		+58	-	
Bus Transient Toltag	ge	Vtrt , Meets ISO7637-3 standard	-150		+100		
Bus Pin Leakage C	Current	(VCC=0V, VCANH/L=5V)	-5		5	uA	
Load Resistance Differential		RL	45	60	65	Ω	
Input Impedance Differential		Raiff	19	30	52	kΩ	
CAN Bus Interface		Meets ISO/DIS 11898-2 standard Twisted-pair output					

General Specifications		
Item	Operating Conditions	Value
Isolation Test	Electric strength test for 1 min., leakage current <1mA	2.5 kVDC
Insulation Resistance	At 500VDC	1000MΩ (input-output)
Operating Temperature		-40 ℃ to +105℃
Transportation and Storage Temperature		-50°C to +125°C
Operating Humidity	Non-condensing	10% - 90%
Safety Standard		EN62368-1 (Report)
Safety Class		CLASS III
Moisture Sensitivity Level (MSL)	IPC/JEDEC J-STD-020D.1	Level 1

Mechanical Specifications							
Case Material	WH9100-F (UL94 V-0)						
Package	SMD12; Dimension 17.00 x 12.14 x 9.45mm						
Weight	2.8g (Typ.)						
Cooling Method	Free air convection						

Electromagnetic Compatibility (EMC)								
Emission	CE	CISPR32/EN55032	CLASS A (see Fig.3)					
	ESD	IEC/EN 61000-4-2	Contact $\pm 4kV/Air \pm 8kV$ (without external components, signal port)	Perf. Criteria B				
	RS	IEC/EN 61000-4-3	10V/m (without external components)	Perf. Criteria A				
Immunity	EFT	IEC/EN 61000-4-4	±2kV (without external components, signal port)	Perf. Criteria B				
	Surge	IEC/EN 61000-4-5	±2kV (line to ground) (without external components, signal port)	Perf. Criteria B				
	CS	IEC/EN 61000-4-6	3Vr.m.s (without external components)	Perf. Criteria A				

MORNSUN[®]

MORNSUN Guangzhou Science & Technology Co., Ltd.

2022.03.31-A/5 Page 2 of 6

Industrial Bus TD5(3)31SCANFD Series

MORNSUN®

Application Precautions

- 1. Carefully read and follow the instructions before use; contact our technical support if you have any question;
- 2. Do not use the product in hazardous areas;
- 3. Use only DC power supply source for this product. 220V AC power supply is prohibited;
- 4. It is strictly forbidden to disassemble the product privately in order to avoid product failure or malfunction;
- 5. Hot-swap is not supported.
- 6. If the external input of TXD is insufficient, the pull-up resistor should be added according to the situation.

After-sales service

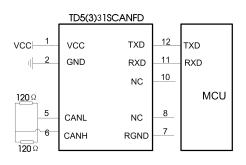
- 1. Factory inspection and quality control are strictly enforced before shipping any product; please contact your local representative or our technical support if you experience any abnormal operation or possible failure of the module;
- 2. The products have a 3-year warranty period, from the date of shipment. The product will be repaired or exchanged free of charge within the warranty period for any quality problem that occurs under normal use.

Applied circuit

Refer to the CAN Industrial Bus Interface Isolating Module Application Manual.

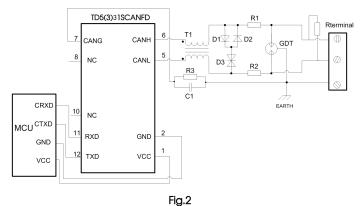
Design Reference

1. Typical application circuit





2. Recommended port protection circuit



Note: Ground shield of twisted wire pair reliably.

MORNSUN[®]

MORNSUN Guangzhou Science & Technology Co., Ltd.

Page 3 of 6



Recommended components and values:

Component	Recommended part, value	Component	Recommended part, value
R3	1ΜΩ	R1, R2	2.7 Ω /2W
C1	1nF, 2kV	D1, D2	1N4007
TI	ACM2520-301-2P	D3	SMBJ30CA
GDT	B3D090L	Rterminal	120Ω

When the module is used in applications with harsh environment, it can be susceptible to large energy like lightning strike, etc. in which case, it is essential to add an adequate protection circuit to the CANFD signal ports to protect the system from failure and maintain a reliable bus communication. Figure 2 provides a recommended protection circuit design for high-energy lightning surges, with a degree of protection related to the selected protection device. Parameter description lists a set of recommended circuit parameters, which can be adjusted according to the actual application situation. Also, when using the shielded cable, the reliable single-point grounding of the shield must be achieved.

Note: The recommended components that will change the Specifications of Bus Pin Maximum Withstand Voltage by D3 and its values is a general guideline only. It must be verified for the actual user's application. We recommended using PTC's for R1 and R2 and to use fast recovery diodes for D1 and D2.

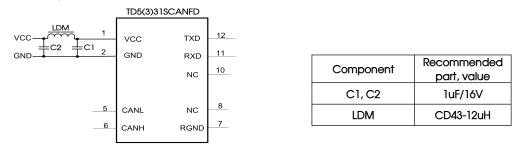


Fig.3

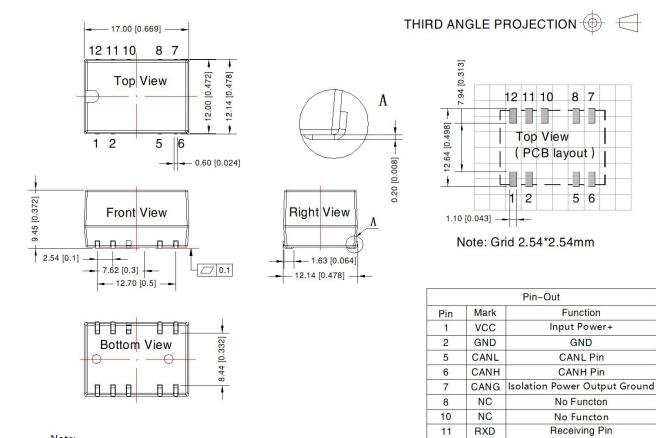
3. For additional information, please refer to our application note on www.mornsun-power.com



MORNSUN Guangzhou Science & Technology Co., Ltd.

Industrial Bus TD5(3)31SCANFD Series

Dimensions and Recommended Layout



Note:

Unit: mm[inch] Pin section tolerances: ±0.10[±0.004] General tolerances: ±0.25[±0.010]

NC: No connection

Sending Pin

RXD

TXD

11

12

MORNSUN®

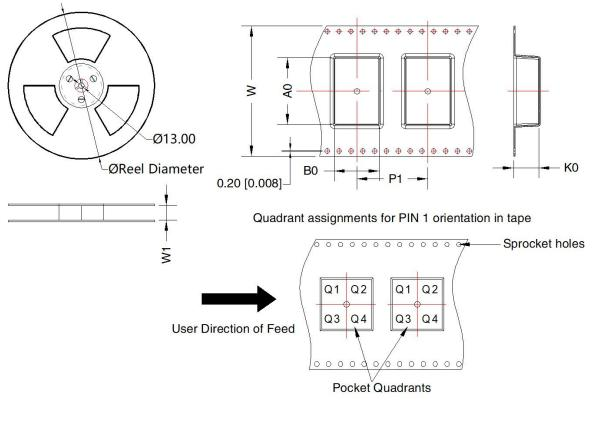
MORNSUN Guangzhou Science & Technology Co., Ltd.



2022.03.31-A/5 Page 5 of 6



Package diagram:



Device	Package Type	Pin	SPQ	Reel Diameter (mm)	Reel Width W1 (mm)	A0 (mm)	B0 (mm)	K0 (mm)	P1 (mm)	W (mm)	Pin1 Quadrant
TDx31SCANH	SMD	9	300	330.0	32.5	17.72	12.92	10.5	20.0	32.0	Q1
TDx31SCANFD	SMD	9	300	330.0	32.5	17.72	12.92	10.5	20.0	32.0	Q1

Notes:

- 1. For additional information on Product Packaging please refer to <u>www.mornsun-power.com</u>. The Tube Packaging bag number: 58240014; The Roll Packaging bag number: 58240013;
- 2. Unless otherwise specified, parameters in this datasheet were measured under the conditions of Ta=25°C, humidity<75%RH with nominal input voltage and rated output load;
- 3. All index testing methods in this datasheet are based on company corporate standards;
- 4. The above are the performance indicators of the product models listed in this datasheet. Some indicators of non-standard models will exceed the above requirements. For details, please contact our technical staff;
- 5. We can provide product customization service, please contact our technicians directly for specific information;
- 6. Products are related to laws and regulations: see "Features" and "EMC";
- 7. Our products shall be classified according to ISO14001 and related environmental laws and regulations, and shall be handled by qualified units.

MORNSUN Guangzhou Science & Technology Co., Ltd.

 Address: No. 5, Kehui St. 1, Kehui Development Center, Science Ave., Guangzhou Science City, Huangpu District, Guangzhou, P. R. China

 Tel: 86-20-38601850
 Fax: 86-20-38601272
 E-mail: info@mornsun.cn
 www.mornsun-power.com

MORNSUN®

MORNSUN Guangzhou Science & Technology Co., Ltd.

2022.03.31-A/5 Page 6 of 6