

# **DATA SHEET**

## **METAL FILM RESISTORS**

Professional MF0 Series

±0.5%. ±1%. ±2%. ±5%

0.4W AND 0.6W RoHS compliant & Halogen Free



**YAGEO** 





#### **APPLICATIONS**

- All general purpose applications
- Power applications

#### **FEATURES**

- AEC-Q200 qualified
- Wide resistance range
- Miniature & high power rating
- High stability
- RoHS compliant & halogen-free

#### **ORDERING INFORMATION**

Part number of the professional t metal film resistor are identified by the series, power rating, tolerance, packing, temperature coefficient, forming and resistance value.

#### **PART NUMBER**

<u>MF0</u>	<u> 204</u>	<u>F</u>	I	<u>F</u>	<u>52-</u>	<u>100R</u>
(1)	(2)	(3)	(4)	(5)	(6)	(7)

#### (1) SERIES

MF0 Series

#### (2) POWER RATING

#### (3) TOLERANCE

D = ±0.5%	J = ±5%
F = ±1%	- = for 0R
G = ±2%	

#### (4) PACKAGING

R = Reel Pack	B = Bulk
T = Box Pack	

#### (5) TEMPERATURE COEFFICIENT OF RESISTANCE

E=±50ppm/°C	- = for 0R	
F=±100ppm/°C		

#### (6) FORMING

26- = 26mm 52- = 52.4mm

52B = 52.4mm, Φd =0.45±0.02mm

52C = 52.4mm,  $\Phi d = 0.5 \pm 0.02$ mm

52H = 52.4mm, non-painting on soldering spots

M = M-Type Forming

MB = M-form W/flat

MT = MT Type Forming

FT = FT Type Forming

PN = PANAsert

AV = AVIsert

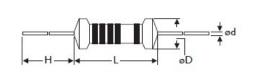
#### (7) RESISTANCE VALUE

E24 & E96 Series Example:

100R = 100Ω, 10K = 10,000Ω, 1M = 1,000,000Ω

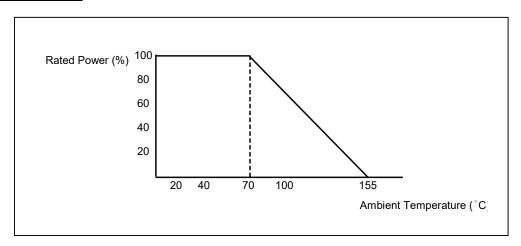
## **DIMENSIONS**

Unit: mm



Miniature	L	ψD	Н	ψd
MF0204	3.4 ± 0.3	1.9 ± 0.2	28 ± 2.0	0.45 ± 0.05
MF0207	6.3 ± 0.5	2.4 ± 0.2	28 ± 2.0	0.55 ± 0.05

#### **DERATING CURVE**



#### **ELECTRICAL CHARACTERISTICS**

CHARACTERISTICS	MF0204	MF0207
Power Rating at 70 °C	0.4W	0.6W
Maximum Working Voltage	250V	350V
Maximum Overload Voltage	500V	700V
Voltage Proof on Insulation	300V	500V
Resistance Range	$1\Omega$ ~4M7Ω for E24&E96 series value	
Operating Temp. Range	- 55°C to +155°C	
Temperature Coefficient	±50ppm/°C,±100ppm/°C	

Note: For resistance value out of above range is by request.

## **ELECTRICAL CHARACTERISTICS FOR 0R**

TYPE	MF0204	MF0207	
Power Rating at 70 °C	0.4W	0.6W	
Maximum Current Rating at 70 °C	1.5A	2.5A	
Voltage Proof on Insulation	300V	500V	
Resistance Range	0R		
Operating Temp. Range	- 55°C to +155°C		



#### **TEST AND REQUIRMENTS**

TEST	TEST METHOD	PROCEDURE	APPRAISE
Short Time Overload	IEC 60115-1 4.13	2.5 times RCWV for 5 sec.(Not more than maximum overload voltage)	±0.25%+0.05Ω for MF0207 type ±1.0 % +0.05Ω for MF0204 type
Voltage Proof on Insulation	IEC 60115-1 4.7	In V-Block for 60 sec. test voltage as above table	No Breakdown
Temperature Coefficient	IEC 60115-1 4.8	Between -55°C to +155°C	Ву Туре
Insulation Resistance	IEC 60115-1 4.6	In V-Block for 60 sec.	>10,000MΩ
Solderability	IEC 60115-1 4.17	245±5°C for 3±0.5 Sec.	95% Min. coverage
Solvent Resistance of Marking	IEC 60115-1 4.30	IPA for 5±0.5 Min. with ultrasonic	No deterioration of coatings and markings
Robustness of Terminations	IEC 60115-1 4.16	Direct load for 10 Sec. in the direction of the terminal leads	≥2.5Kg(24.5N)
Periodic-pulse Overload	IEC 60115-1 4.39	4 times RCWV(or Umax., whichever less) 10,000 cycles (1 Sec. on, 25 Sec.off)	±1.0%+0.05Ω
Damp Heat Steady State	IEC 60115-1 4.24	40±2°C,90-95% RH for 56 days, loaded with 0.1 times RCWV(or Umax., whichever less)	±1.5%+0.05Ω
Endurance at 70°C	IEC 60115-1 4.25	70±2°C at RCWV(or Umax., whichever less) for 1,000 Hr.(1.5 Hr.on,0.5 Hr. off)	±1.5%+0.05Ω
Temperature Cycling	IEC 60115-1 4.19	-55°C → Room Temp. → +155°C → Room Temp.(5 cycles)	±0.75%+0.05Ω
Resistance to Soldering Heat	IEC 60115-1 4.18	260±3°C for 10±1 Sec., immersed to a point 3±0.5mm from the body	±0.25%+0.05Ω

#### Note:.

#### RCWV (Rated Continuous Working Voltage ):

The DC or AC (rms) continuous working voltage corresponding to the rated power is determined by the following formula:

 $V=\sqrt{(P X R)}$ 

or max. working voltage whichever is less

Where

V=Continuous rated DC or

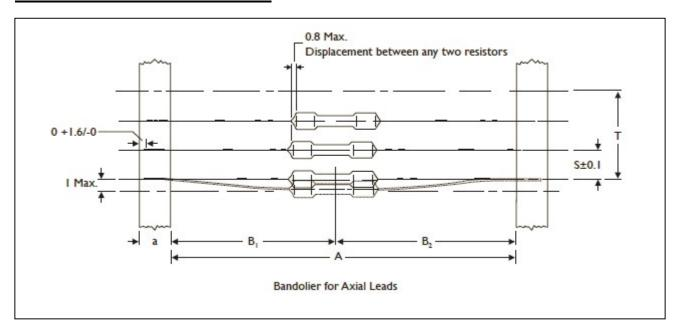
AC (rms) working voltage (V)

P=Rated power (W)

R=Resistance value  $(\Omega)$ 



## **AXIAL / REEL TAPE SPECIFICATION**

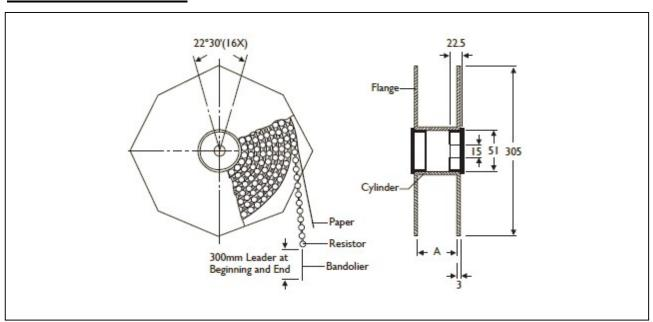


Unit: mm

Miniature	а	Α	B1-B2 (Max.)	S (spacing)	T (max. deviation of spacing)
MF0204	C + O F	52.4 ± 1.5	1.2	<b>-</b> 5	—0.5 mm per 5 spacing
	6 ± 0.5	26.0 ± 1.5	1		
MF0207	C + O F	52.4 ± 1.5	1.2	-	
	6 ± 0.5	26.0 ± 1.5	1	<del>-</del> 5	



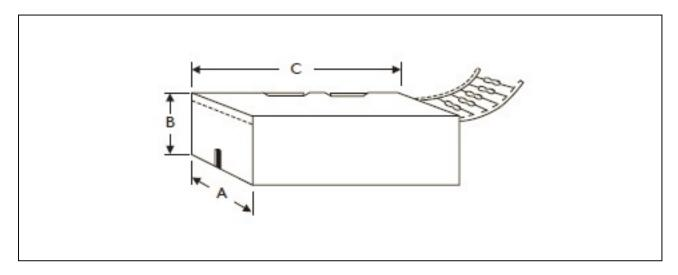
## **TAPE ON REEL PACKING**



TYPE Unit: mm/piece

Miniature	Across Flange(A)	В	Quantity Per Reel
MF0204	66.5	75.5	5,000
MF0207	66.5	75.5	5,000

## **TAPE ON BOX PACKING**



TYPE	DIMENSION	S	Unit: mm/piece	
Miniature	Α	В	С	Quantity Per Box
MF0204	48	102	255	5,000
MF0204	81	70	260	5,000
MF0207	48	102	255	5,000
MF0207	81	104	260	5,000

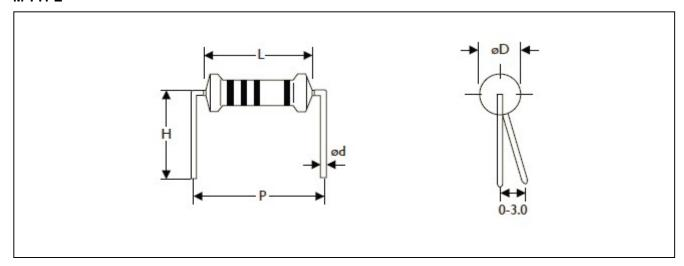
## **BULK PACKING**

Miniature	Piece/Per Inner Box	Bag/Per Inner Box	Piece Per Bag
MF0204	10,000	10	1,000
MF0207	10,000	10	1,000



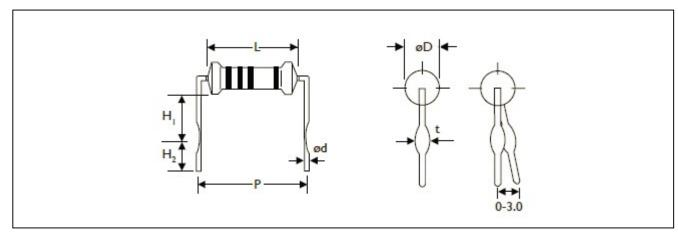
## **FORMING**

## **M TYPE**



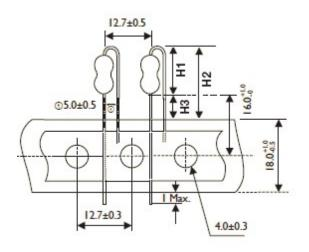
TYPE	DIMENSIONS				
Miniature	L	ψD	ψd	Р	Н
MF0204	3.4± 0.3	1.9 ± 0.2	0.45 ± 0.05	6.0 ± 1	10.0 ±1
MF0207	6.3 ± 0.5	2.4 ± 0.2	0.55 ± 0.05	10.0 ± 1	10.0 ± 1

#### **MB TYPE**



TYPE	DIMENSIONS					Unit: mm	
Miniature	L	ψD	ψd	Р	H1	H2	t
MF0207	6.3 ± 0.5	2.4 ± 0.2	0.55 ± 0.05	10.0 ± 1	6.0 ± 1	5.0 ± 1	1.2 ± 0.2

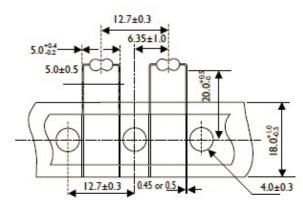
## **FT TYPE (Taping Pack)**



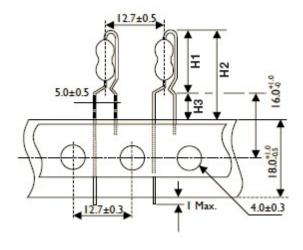
TYPE	DIMENS	Unit: mm	
Miniature	H1 Max.	H2 Max.	H3 Max.
MF0207	10	18.5	8.5

#### **MT TYPE (Taping Pack)**

Rated Watts: 0.4W

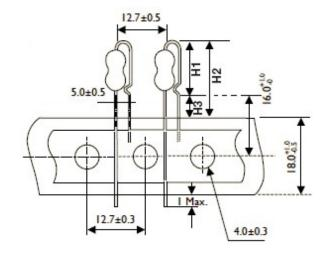


## PN TYPE (Taping Pack)



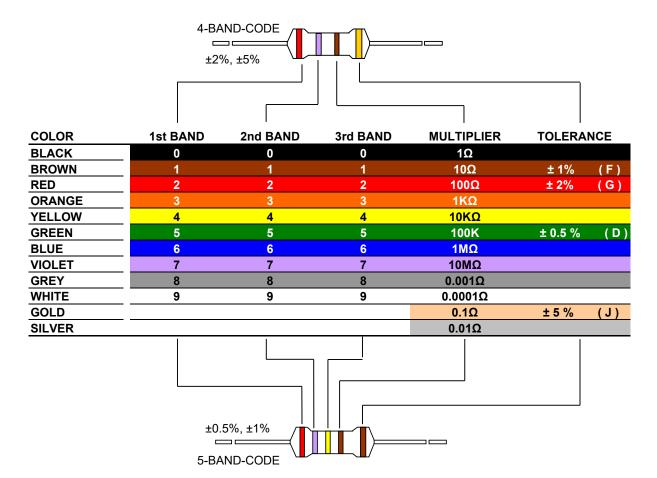
TYPE	DIMEN	SIONS	Unit: mm
Miniature	H1 Max.	H2 Max.	H3 Max.
MF0207	13	21.5	8.5

## **AV TYPE (Taping Pack)**



TYPE	DIMENS	Unit: mm	
Miniature	H1 Max.	H2 Max.	H3 Max.
MF0207	11.5	20	8.5

## **MARKING**



MF0

## **REVISION HISTORY**

REVISION	DATE	CHANGE NOTIFICATION	DESCRIPTION
Version 0	Aug.2, 2021	-	- First issue of this specification
Version 1	Mar.1. 2022		-1. Updated power rating on second page
VEISIOII I	Mai. 1, 2022		-2. Independent electrical characteristics of 0R

<sup>&</sup>quot;Yageo reserves all the rights for revising the content of this datasheet without further notification, as long as the products itself are unchanged. Any product change will be announced by PCN."

#### **LEGAL DISCLAIMER**

Yageo, its distributors and agents (collectively, "Yageo"), hereby disclaims any and all liabilities for any errors, inaccuracies or incompleteness contained in any product related information, including but not limited to product specifications, datasheets, pictures and/or graphics. Yageo may make changes, modifications and/or improvements to product related information at any time and without notice.

Yageo makes no representation, warranty, and/or guarantee about the fitness of its products for any particular purpose or the continuing production of any of its products. To the maximum extent permitted by law, Yageo disclaims (i) any and all liability arising out of the application or use of any Yageo product, (ii) any and all liability, including without limitation special, consequential or incidental damages, and (iii) any and all implied warranties, including warranties of fitness for a particular purpose, non-infringement and merchantability.

Yageo statements regarding the suitability of products for certain types of applications are based on Yageo's knowledge of typical operating conditions for such types of applications in a generic nature. Such statements are neither binding statements of Yageo nor intended to constitute any warranty concerning the suitability for a specific customer application or use. They are intended for use only by customers with requisite knowledge and experience for determining whether Yageo products are the correct products for their application or use. In addition, unpredicatable and isolated cases of product failure may still occur, therefore, customer application or use of Yageo products which requires higher degree of reliability or safety, shall employ additional protective safeguard measures to ensure that product failure would not result in personal injury or property damage.

Yageo products are not designed for application or use in medical, life-saving, or life-sustaining devices or for any other application or use in which the failure of Yageo products could result in personal injury or death. Customers using or selling Yageo products not expressly indicated for above-mentioned purposes shall do so at their own risk and agree to fully indemnify Yageo and hold Yageo harmless.

Information provided here is intended to indicate product specifications only. Yageo reserves all the rights for revising this content without further notification, as long as products are unchanged. Any product change will be announced by PCN.

