

Product Search Data Sheet

Note: This datasheet may be out of date.

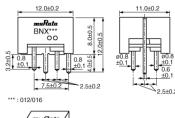
Please download the latest datasheet of BNX012-01 from the official website of Murata Manufacturing Co., Ltd. https://www.murata.com/en-us/products/productdetail?partno=BNX012-01

BNX012-01



Appearance & Shape







(in mm)


PSG: Power supply ground CG: Load circuit ground CB: Load circuit + Bias

Applications

Other Usage	For general
-------------	-------------

Packaging Information

Packaging	Specifications	Minimum Order Quantity
-	Box	150



The block type "EMIFIL" BNX010 series is high performance and BNX series provide excellent noise suppression on DC power lines.

Features

 High insertion loss characteristic over a wide frequency band range.
1MHz to 1GHz: 40dB min (BNX012)

100kHz to 1GHz: 40dB min (BNX016)

- 2. Large rated current (15A) and Low Rdc (0.8m ohm-typ.)
- 3. Low profile (height: 8.0mm except lead terminal)

4. Effective for impulse noise such as electrostatic discharge or spike noise.

Applications

- 1. Displays (PDP/LCD-TV)
- 2. Digital AV equipment
- 3. Amusement equipment
- 4. PC peripheral equipment
- 5. Industry equipment

Attention

1. This datasheet is downloaded from the website of Murata Manufacturing Co., Ltd. Therefore, it's specifications are subject to change or our products in it may be discontinued without advance notice. Please check with our sales representatives or product engineers before ordering.

2. This datasheet has only typical specifications because there is no space for detailed specifications.

Therefore, please review our product specifications or consult the approval sheet for product specifications before ordering.



1 of 3



BNX012-01

Note: This datasheet may be out of date.

Please download the latest datasheet of BNX012-01 from the official website of Murata Manufacturing Co., Ltd. https://www.murata.com/en-us/products/productdetail?partno=BNX012-01



Shape Lead Length 12.0mm Length Tolerance ±0.2mm Width 11.0mm Width Tolerance ±0.2mm Thickness 8.0mm Thickness Tolerance ±0.5mm Rated Current 15A Operating Temperature Range -40°C to 125°C Mass(typ.) 2.0g Rated Voltage 50Vdc 125Vdc Withstanding Voltage Insulation Resistance(min.) 500MΩ 1MHz to 1GHz:40dB min. (Line Insertion Loss impedance= 50Ω)

2 of 3

Attention

1. This datasheet is downloaded from the website of Murata Manufacturing Co., Ltd. Therefore, it's specifications are subject to change or our products in it may be discontinued without advance notice. Please check with our sales representatives or product engineers before ordering. 2.This datasheet has only typical specifications because there is no space for detailed specifications.

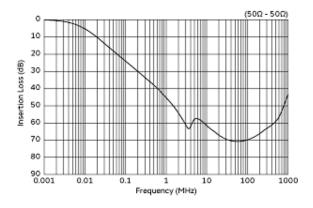
Therefore, please review our product specifications or consult the approval sheet for product specifications before ordering

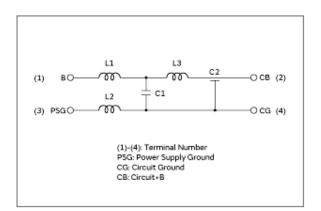
Product Search Data Sheet

BNX012-01

INNOVATOR IN FLECT

Product Data

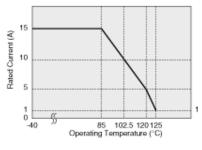




Insertion Loss Characteristics

In operating temperature exceeding +85°C, derating of current is necessary for BNX01 series. Please apply the derating curve shown in chart according to the operating temperature.

Derating of Rated Current



Derating of Rated Current

Equivalent Circuit

In case of using \pm power line, please connect to each terminal as shown.

Power Supply (BNX Input)	BNX	Circuit (BNX Output)
Power Supply + Bias - Power Supply Ground -		Load Circuit + Bias Load Circuit Ground
Power Supply - Bias - Power Supply Ground -		Load Circuit - Bias Load Circuit Ground

Derating of Rated Current

Attention

 This datasheet is downloaded from the website of Murata Manufacturing Co., Ltd. Therefore, it's specifications are subject to change or our products in it may be discontinued without advance notice. Please check with our sales representatives or product engineers before ordering.
This datasheet has only typical specifications because there is no space for detailed specifications.

Therefore, please review our product specifications or consult the approval sheet for product specifications before ordering.



Last updated :2019/03/29

