

DC COMPONENTS CO., LTD.

RECTIFIER SPECIALISTS

GS1A THRU GS1M

TECHNICAL SPECIFICATIONS OF GENERAL PURPOSE SILICON RECTIFIER VOLTAGE RANGE - 50 to 1000 Volts CURRENT - 1.0 Ampere

FEATURES

- * Ideal for surface mounted applications
- * Glass passivated junction
- * Low leakage current
- * Low forward voltage drop

MECHANICAL DATA

* Case: Molded plastic

* Epoxy: UL 94V-0 rated flame retardant

* Lead: MIL-STD-202E, Method 208 guaranteed

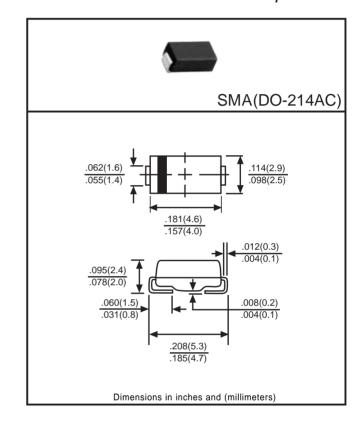
* Polarity: Color band denotes cathode end

* Mounting position: Any

* Weight: 0.064 gram approx.

MAXIMUM RATINGS AND ELECTRICAL CHARACTERISTICS

Ratings at 25°C ambient temperature unless otherwise specified. Single phase, half wave, 60Hz, resistive or inductive load. For capacitive load, derate current by 20%.



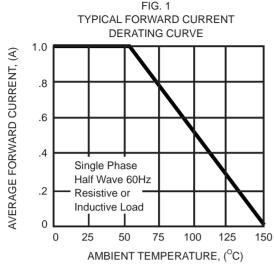
		SYMBOL	GS1A	GS1B	GS1D	GS1G	GS1J	GS1K	GS1M	UNITS
Maximum Recurrent Peak Reverse Voltage		Vrrm	50	100	200	400	600	800	1000	Volts
Maximum RMS Voltage		VRMS	35	70	140	280	420	560	700	Volts
Maximum DC Blocking Voltage		VDC	50	100	200	400	600	800	1000	Volts
Maximum Average Forward Rectified Current at T _A = 55°C		lo	1.0							Amps
Peak Forward Surge Current 8.3 ms single half sine-wave superimposed on rated load (JEDEC Method)		İfsm	30							Amps
Maximum Instantaneous Forward Voltage at 1.0A DC		VF	1.1							Volts
	@ T _A =25°C @ T _A =100°C	lR		5.0 50				μAmps		
Typical Junction Capacitance (Note 1)		C¹	15							pF
Typical Thermal Resistance (Note 2)		RөJA	35							°C/W
Operating and Storage Temperature Range		Т _J ,Тsтg	-55 to +150							°C

Note 1: Measured at 1 MHz and applied reverse voltage of 4.0 volts.

Note 2: Typical thermal resistance from junction to ambient.

REV-3,MAY,2017 1 www.dccomponents.com

RATING AND CHARACTERISTIC CURVES (GS1A THRU GS1M)



20

10

3.0

1.0

0.3

0.1

.03

0.4

0.6

0.8

1.0

INSTANTANEOUS FORWARD CURRENT, (A)

FIG. 3

TYPICAL INSTANTANEOUS

FORWARD CHARACTERISTICS

TJ=25^OC

1.2

INSTANTANEOUS FORWARD VOLTAGE, (V)

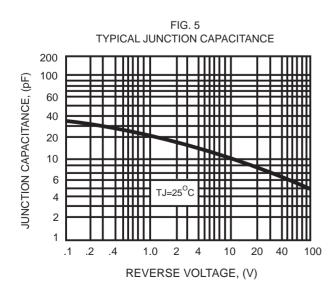
Pulse Width=300µs 1% Duty Cycle

1.4

1.6

1.8





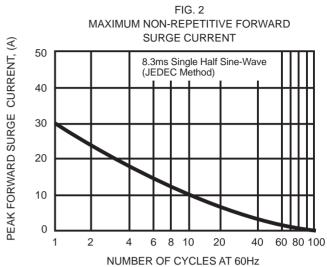
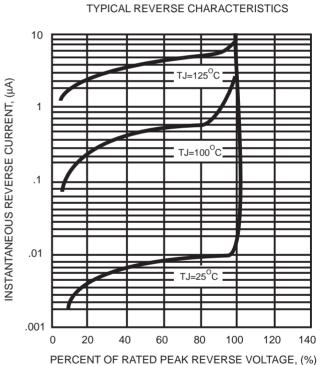


FIG. 4



REV-3,MAY,2017 2 www.dccomponents.com

Disclaimer

Any Customer or user of this document or products described herein in such applications shall assume all risks of such use and will agree to hold *DC COMPONENTS* are harmless against all damages.

DC COMPONENTS disclaims any and all liability arising out of the application or use of any product, including consequential or incidental damages. Statement regarding the suitability of products for certain types of applications are based on *DC COMPONENTS*'s knowledge of typical requirements that are often placed on *DC COMPONENTS* products in generic applications. Such statements are not binding statements about the suitability of products for aparticular application. It is the customer's responsibility to validate that a particular product with the properties described in the product specification is suitable for use in a particular application.

DC COMPONENTS reserve the right to make modifications, enhancements, improvements, corrections or other changes without further notice to this document and any product described herein, and disclaim any and all liability for any errors, inaccuracies or incompleteness contained in any datasheet or in any other disclosure relating to any product. Parameters provided in datasheets and specifications may vary in different applications and performance may vary over time. All operating parameters, including typical parameters, must be validated for each customer application by the customer's technical experts. Product specifications do not expand or otherwise modify *DC COMPONENTS*'s terms and conditions of purchase, including but not limited to the warranty expressed therein.

Unless otherwise in writing, *DC COMPONENTS* products are intended for use as general electronic components in standard applications (eg: Consumer electronic, Computer equipment, Office equipment, etc.), and not recommended for use in a high specific application where a failure or malfunction of the device could result in human injury or death (eg: Aerospace equipment, Submarine cables, Combustion equipment, Safety devices, Life support systems, etc.)

Customers using or selling *DC COMPONENTS* products not expressly indicated for use in such applications do so at their own risk. If customer intended to use *DC COMPONENTS* standard quality grade devices for applications not envisioned by *DC COMPONENTS*, please contact our sales representatives in advance.

