

CLM3C-WKW/MKW: PLCC2 1 IN 1 SMD LED



PRODUCT DESCRIPTION

SMD LEDs is packaged in the industry standard package. These LEDs have high reliability performance and are designed to work under a wide range of environmental conditions.

This high reliability feature makes them ideally suited to be used under illumination application conditions.

Its wide viewing angle makes these LEDs ideally suited for channel letter, or general backlighting and illumina-tion applications. The flat top emitting surface makes it easy for these LEDs to mate with light pipes.

FEATURES

- Size (mm): 2.7 X 2.0
- Color Temperatures:
 Cool White:
 Min . (4600K) / Typical (5500K)
 Warm White:
 Min . (2500K) / Typical (3200K)
- Luminous Intensity (mcd)
 CLM3C-WKW:(1400-3550)
 CLM3C-MKW:(1120-2800)
- CRI:
 Typical CRI for Cool White is 72
 Typical CRI for Warm White is 80
- · Lead Free
- · RoHS Compliant

APPLICATIONS

- Channel Letter
- Backlight



ABSOLUTE MAXIMUM RATINGS ($T_A = 25$ °C)

| Items | Symbol | Absolute Maximum Rating | Unit |
|-----------------------------|---------------------|-------------------------|------|
| Forward Current | l _F | 25 | mA |
| Peak Forward Current Note 1 | I _{FP} | 100 | mA |
| Reverse Voltage | $V_{_{\mathrm{R}}}$ | 5 | V |
| Power Dissipation | $P_{_{D}}$ | 100 | mW |
| Operation Temperature | T_{opr} | -40 ~ +100 | °C |
| Storage Temperature | T_{stg} | -40 ~ +100 | °C |
| Junction Temperature | T_{J} | 110 | °C |
| Junction/Ambient | R _{THJA} | 350 | °C/W |
| Junction/Solder Point | R _{THJS} | 300 | °C/W |

Note:

1. Pulse width ≤0.1 msec, duty ≤1/10.

TYPICAL ELECTRICAL & OPTICAL CHARACTERISTICS ($T_A = 25$ °C)

| Characteristics | Color | Symbol | Condition | Unit | Minimum | Typical | Maximum |
|-----------------------------|-----------|------------------|------------------------|------|---------|---------|---------|
| Forward Voltage | Cool/Warm | V _F | I _F = 20 mA | V | | 3.2 | 4.0 |
| Reverse Current | Cool/Warm | I _R | V _R = 5 V | μΑ | | | 10 |
| Luminaua Eluv | Cool | Φ _V | I _F = 20 mA | lm | | 4200 | |
| Luminous Flux | Warm | $\Phi_{_{ m V}}$ | I _F = 20 mA | lm | | 4000 | |
| Luminous Intensity | Cool | I _v | I _F = 20 mA | mcd | 1400 | 1850 | |
| Luminous intensity | Warm | I _v | I _F = 20 mA | mcd | 1120 | 1560 | |
| | Cool | х | I _F = 20 mA | | | 0.3325 | |
| Chromaticity Coordinates | COOL | у | I _F = 20 mA | | | 0.3411 | |
| | Warm | х | I _F = 20 mA | | | 0.4234 | |
| | vvdIIII | у | I _F = 20 mA | | | 0.3990 | |

^{*} Continuous reverse voltage can cause LED damage.



INTENSITY BIN LIMIT

| Cool Wh | Cool White (20 mA) - CLM3C-WKW | | | Warm White (20 mA) - CLM3C-MKW | | | |
|----------|--------------------------------|-----------|----------|--------------------------------|-----------|--|--|
| Bin Code | Min.(mcd) | Max.(mcd) | Bin Code | Min.(mcd) | Max.(mcd) | | |
| Wb | 1400 | 1800 | Wa | 1120 | 1400 | | |
| Xa | 1800 | 2240 | Wb | 1400 | 1800 | | |
| Xb | 2240 | 2800 | Xa | 1800 | 2240 | | |
| Ya | 2800 | 3550 | Xb | 2240 | 2800 | | |

^{*} Tolerance of measurement of luminous intensity is ±10%

VOLTAGE BIN LIMIT

| Cool White (20 mA) - CLM3C-WKW | | | Warm W | hite (20 mA) -CLM | 3C-MKW |
|--------------------------------|----------|----------|----------|-------------------|----------|
| Bin Code | Min. (V) | Max. (V) | Bin Code | Min. (V) | Max. (V) |
| 27 | 2.8 | 3.0 | 27 | 2.8 | 3.0 |
| 28 | 3.0 | 3.2 | 28 | 3.0 | 3.2 |
| 29 | 3.2 | 3.4 | 29 | 3.2 | 3.4 |
| 2a | 3.4 | 3.6 | 2a | 3.4 | 3.6 |
| 2b | 3.6 | 3.8 | 2b | 3.6 | 3.8 |
| 2c | 3.8 | 4.0 | 2c | 3.8 | 4.0 |

 ^{*} Tolerance of measurement of voltage is ±0.05V



COLOR BIN LIMIT

Cool White (20 mA) - CLM3C-WKW

| Bin Code | Sub-bin | x | у |
|-------------|---------|--------|--------|
| | | 0.2545 | 0.2480 |
| | | 0.2633 | 0.2410 |
| | Wa | 0.2545 | 0.2245 |
| | | 0.2450 | 0.2290 |
| | | 0.2633 | 0.2410 |
| | \A/la | 0.2720 | 0.2340 |
| | Wb | 0.2640 | 0.2200 |
| W1 | | 0.2545 | 0.2245 |
| VVI | | 0.2545 | 0.2480 |
| | 14/- | 0.2640 | 0.2670 |
| | Wc | 0.2720 | 0.2575 |
| | | 0.2633 | 0.2410 |
| | Wd | 0.2633 | 0.2410 |
| | | 0.2720 | 0.2575 |
| | | 0.2800 | 0.2480 |
| | | 0.2720 | 0.2340 |
| | We | 0.2640 | 0.2670 |
| | | 0.2735 | 0.2860 |
| | | 0.2808 | 0.2740 |
| | | 0.2720 | 0.2575 |
| | | 0.2720 | 0.2575 |
| | VA/E | 0.2808 | 0.2740 |
| | Wf | 0.2880 | 0.2620 |
| W2 | | 0.2800 | 0.2480 |
| VVZ | | 0.2735 | 0.2860 |
| | \A/ | 0.2830 | 0.3050 |
| | Wg | 0.2895 | 0.2905 |
| | | 0.2808 | 0.2740 |
| | | 0.2808 | 0.2740 |
| | Wh | 0.2895 | 0.2905 |
| | VVII | 0.2960 | 0.2760 |
| | | 0.2880 | 0.2620 |

| Bin Code | Sub-bin | х | у |
|-------------|---------|--------|--------|
| | \A/* | 0.2830 | 0.3050 |
| | | 0.2950 | 0.3210 |
| | Wj | 0.2998 | 0.3028 |
| | | 0.2895 | 0.2905 |
| | | 0.2895 | 0.2905 |
| | Wk | 0.2998 | 0.3028 |
| | VVK | 0.3045 | 0.2865 |
| W3 | | 0.2960 | 0.2760 |
| VVS | | 0.2950 | 0.3210 |
| | Wm | 0.3070 | 0.3370 |
| | VVIII | 0.3100 | 0.3150 |
| | | 0.2998 | 0.3028 |
| | | 0.2998 | 0.3028 |
| | Wn | 0.3100 | 0.3150 |
| | | 0.3130 | 0.2970 |
| | | 0.3045 | 0.2865 |
| | | 0.3070 | 0.3370 |
| | Wp | 0.3185 | 0.3485 |
| | VVP | 0.3200 | 0.3270 |
| | | 0.3100 | 0.3150 |
| | | 0.3100 | 0.3150 |
| | Wq | 0.3200 | 0.3270 |
| | VVQ | 0.3215 | 0.3075 |
| W4 | | 0.3130 | 0.2970 |
| V V | | 0.3185 | 0.3485 |
| | Wr | 0.3300 | 0.3600 |
| | VVI | 0.3300 | 0.3390 |
| | | 0.3200 | 0.3270 |
| | | 0.3200 | 0.3270 |
| | Ws | 0.3300 | 0.3390 |
| | VVS | 0.3300 | 0.3180 |
| | | 0.3215 | 0.3075 |

| Bin Code | Sub-bin | х | у |
|-------------|---------|--------|--------|
| | | 0.3300 | 0.3600 |
| | 14/4 | 0.3455 | 0.3725 |
| | Wt | 0.3443 | 0.3535 |
| | | 0.3300 | 0.3390 |
| | | 0.3300 | 0.3390 |
| | Wu | 0.3443 | 0.3535 |
| | vvu | 0.3430 | 0.3345 |
| W5 | | 0.3300 | 0.3180 |
| VVS | | 0.3455 | 0.3725 |
| | Wv | 0.3610 | 0.3850 |
| | VVV | 0.3585 | 0.3680 |
| | | 0.3443 | 0.3535 |
| | | 0.3443 | 0.3535 |
| | Ww | 0.3585 | 0.3680 |
| | VVVV | 0.3560 | 0.3510 |
| | | 0.3430 | 0.3345 |

^{*} Tolerance of measurement of the color coordinates is ±0.01



COLOR BIN LIMIT

Warm White (20 mA) - CLM3C-MKW

| Bin Code | Sub-bin | х | у |
|-------------|---------|--------|--------|
| | Ma | 0.3610 | 0.3900 |
| | | 0.3576 | 0.3651 |
| | | 0.3751 | 0.3783 |
| | | 0.3820 | 0.4075 |
| | | 0.3576 | 0.3651 |
| | Mb | 0.3541 | 0.3401 |
| | IVID | 0.3682 | 0.3491 |
| M1 | | 0.3749 | 0.3781 |
| IVII | Мс | 0.3820 | 0.4075 |
| | | 0.3751 | 0.3783 |
| | | 0.3926 | 0.3915 |
| | | 0.4030 | 0.4250 |
| | | 0.3751 | 0.3783 |
| | Md | 0.3682 | 0.3491 |
| | IVIU | 0.3822 | 0.3580 |
| | | 0.3926 | 0.3915 |

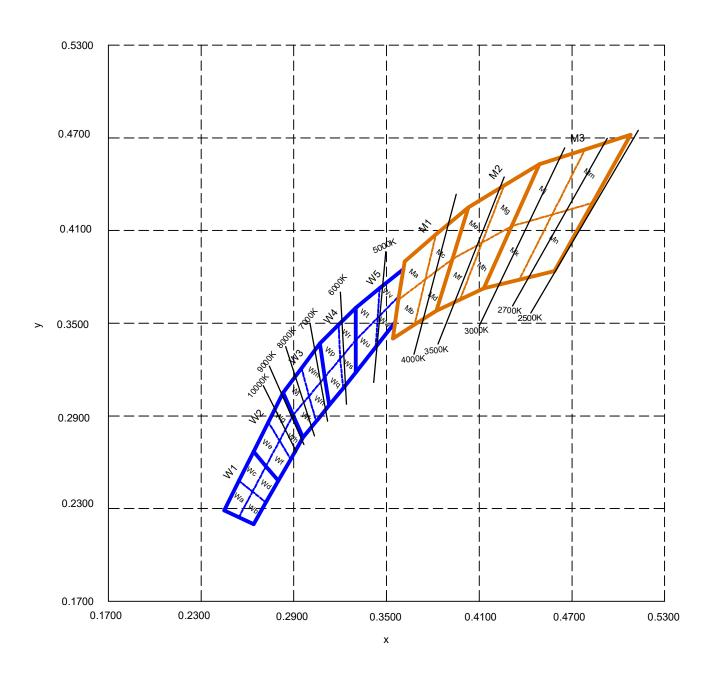
| Bin Code | Sub-bin | х | у |
|-------------|---------|--------|--------|
| | | 0.4030 | 0.4250 |
| | Ma | 0.3926 | 0.3915 |
| | Me | 0.4118 | 0.4021 |
| | | 0.4260 | 0.4390 |
| | | 0.3926 | 0.3915 |
| | Mf | 0.3822 | 0.3580 |
| | | 0.3976 | 0.3653 |
| M2 | | 0.4118 | 0.4021 |
| IVIZ | | 0.4260 | 0.4390 |
| | Ma | 0.4118 | 0.4021 |
| | Mg | 0.4310 | 0.4128 |
| | Mh | 0.4490 | 0.4530 |
| | | 0.4118 | 0.4021 |
| | | 0.3976 | 0.3653 |
| | IVIII | 0.4129 | 0.3725 |
| | | 0.4310 | 0.4128 |

| Bin Code | Sub-bin | х | у |
|-------------|---------|--------|--------|
| | | 0.4490 | 0.4530 |
| | N di | 0.4310 | 0.4128 |
| | Mj | 0.4572 | 0.4203 |
| | | 0.4785 | 0.4625 |
| | | 0.4310 | 0.4128 |
| | Mk | 0.4129 | 0.3726 |
| | | 0.4359 | 0.3782 |
| M3 | | 0.4572 | 0.4203 |
| IVI3 | | 0.4785 | 0.4625 |
| | Mm | 0.4572 | 0.4203 |
| | IVIIII | 0.4834 | 0.4279 |
| | | 0.5080 | 0.4720 |
| | | 0.4572 | 0.4203 |
| | Mn | 0.4359 | 0.3782 |
| | IVIII | 0.4588 | 0.3838 |
| | | 0.4834 | 0.4279 |

* Tolerance of measurement of the color coordinates is ± 0.01



CIE CHROMATICITY DIAGRAM





ORDER CODE TABLE

| Color | Kit Number | Luminous In | tensity (mcd) | Color Bin Code |
|------------|--------------------|-------------|---------------|----------------|
| Color | Kit Number | Min. | Max. | Color bin Code |
| | CLM3C-WKW-CWbYa153 | 1400 | 3550 | W1,W2,W3,W4,W5 |
| Cool White | CLM3C-WKW-CWbYa453 | 1400 | 3550 | W4,W5 |
| | CLM3C-WKW-CXaYa453 | 1800 | 3550 | W4,W5 |

| Color | Kit Number | Luminous Intensity (mcd) | | Color Bin Code |
|------------|--------------------|--------------------------|------|----------------|
| Color | Kit Number | Min. | Max. | Color bin Code |
| | CLM3C-MKW-CWaXb133 | 1120 | 2800 | M1,M2,M3 |
| | CLM3C-MKW-CWaXb513 | 1120 | 2800 | W5,M1 |
| Warm White | CLM3C-MKW-CWaXb233 | 1120 | 2800 | M2,M3 |
| | CLM3C-MKW-CWbXb513 | 1400 | 2800 | W5,M1 |
| | CLM3C-MKW-CWbXb233 | 1400 | 2800 | M2,M3 |

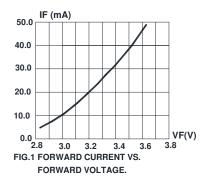
Notes:

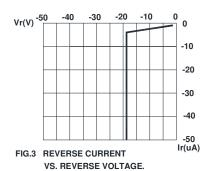
- The above kit numbers represent order codes that include multiple intensity-bin and color-bin codes. Only one intensity-bin code and one color-bin code will be shipped on each bulk. Single intensity-bin code and single color-bin codes will not be orderable.
- · Please refer to the HB LED Lamp Reliability Test Standards document for reliability test conditions.
- · Please refer to the HB LED Lamp Soldering & Handling document for information about how to use this LED product safely.



GRAPHS

The data below are collected from statistical figures that do not necessarily correspond to the actual parameters of each single LED. Hence, these data will be changed without further notice.





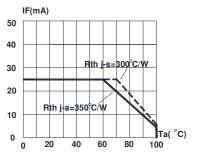
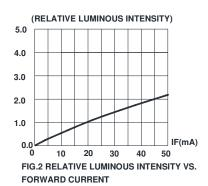
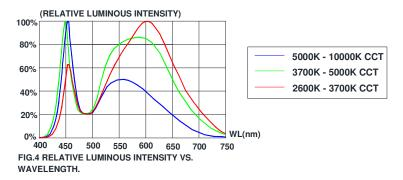
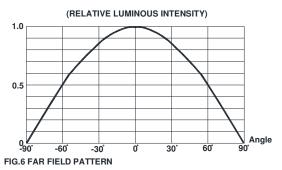


FIG.5 MAXIMUM FORWARD DC CURRENT VS AMBIENT TEMPERATURE (Tjmax=110°C)



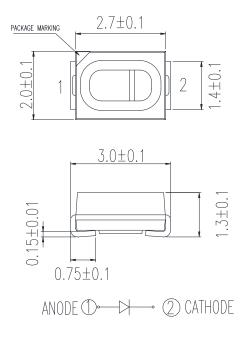






MECHANICAL DIMENSIONS

All dimensions are in mm.



NOTES

RoHS Compliance

The levels of RoHS restricted materials in this product are below the maximum concentration values (also referred to as the threshold limits) permitted for such substances, or are used in an exempted application, in accordance with EU Directive 2011/65/EC (RoHS2), as implemented January 2, 2013. RoHS Declarations for this product can be obtained from your Cree LED representative or from the Product Ecology section of the Cree LED website.

Vision Advisory

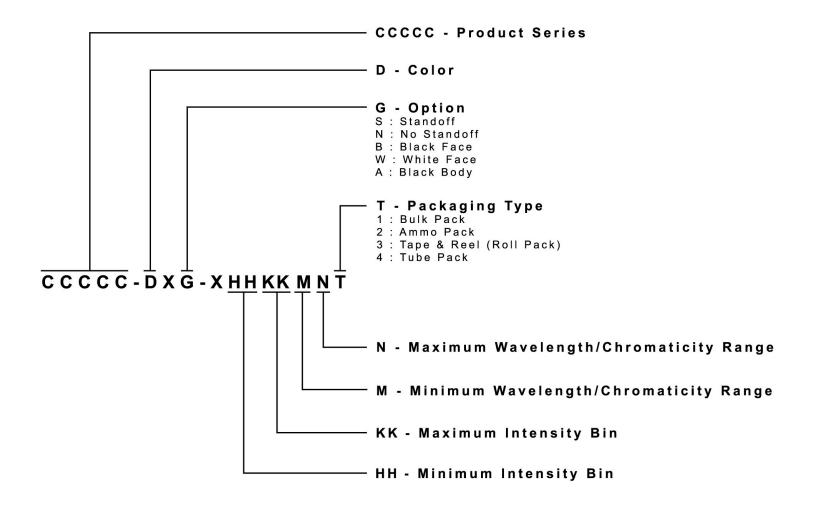
WARNING: Do not look at an exposed lamp in operation. Eye injury can result.



KIT NUMBER SYSTEM

Cree LED lamps are tested and sorted into performance bins. A bin is specified by ranges of color, forward voltage, and brightness. Sorted LEDs are packaged for shipping in various convenient options.

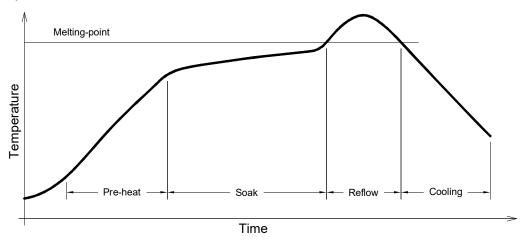
Cree LEDs are sold by order codes in combinations of bins called kits. Order codes are configured in the following manner:



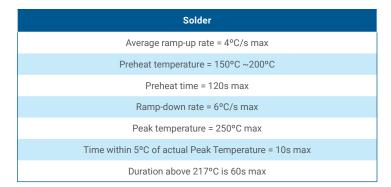


REFLOW SOLDERING

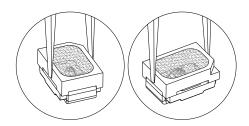
- The CLM3C-WKW/MKW is rated as a MSL 5a product.
- · The recommended floor life out of bag is 24hrs.
- The temperature profile is as below.



Use only with CLM3C-WKW/MKW



- The packaging sizes of these SMD products are very small and the resin is still soft after solidification. Users are required to handle with care. Never touch the resin surface of SMD products.
- To avoid damaging the product's surface and interior device, it is recommended to choose a special nozzle to pick up the SMD
 products during the process of SMT production. If handling is necessary, take special care when picking up these products. The
 following method is necessary:
- · Please refer to the HB LED Lamp Soldering & Handling document for information about how to use this LED product safely.





PACKAGING

- · The LEDs are packed in cardboard boxes after packaging in normal or anti-electrostatic bags.
- · Cardboard boxes will be used to protect the LEDs from mechanical shock during transportation.
- The boxes are not water resistant, and they must be kept away from water and moisture.
- The reel pack is applied in SMD LED.
- · Max 3000 pcs per reel.

