BPV10NF

Vishay Semiconductors



FEATURES

- Package type: leaded
- Package form: T-1¾
- Dimensions (in mm): Ø 5
- Radiant sensitive area (in mm²): 0.78
- · Leads with stand-off
- · High radiant sensitivity
- Daylight blocking filter matched with 870 nm to 950 nm emitters
- High bandwidth: > 100 MHz at V_{R} = 12 V
- Fast response times
- Angle of half sensitivity: $\phi = \pm 20^{\circ}$
- Material categorization: for definitions of compliance please see <u>www.vishay.com/doc?99912</u>

APPLICATIONS

- · High speed detector for infrared radiation
- Infrared remote control and free air data transmission systems, e.g. in combination with TSFFxxxx series IR emitters

PRODUCT SUMMARY			
COMPONENT	I _{ra} (μΑ)	φ (deg)	λ _{0.5} (nm)
BPV10NF	60	± 20	790 to 1050

Note

DESCRIPTION

870 nm to 950 nm IR emitters.

• Test condition see table "Basic Characteristics"

ORDERING INFORMATION				
ORDERING CODE	PACKAGING	REMARKS	PACKAGE FORM	
BPV10NF	Bulk	MOQ: 4000 pcs, 4000 pcs/bulk	T-1¾	
BPV10NF-CS21	Reel	MOQ: 5000 pcs, 1000 pcs/reel	T-1¾	

Note

• MOQ: minimum order quantity


ABSOLUTE MAXIMUM RATINGS ($T_{amb} = 25 \text{ °C}$, unless otherwise specified)				
PARAMETER	TEST CONDITION	SYMBOL	VALUE	UNIT
Reverse voltage		V _R	60	V
Power dissipation	T _{amb} ≤ 25 °C	Pv	215	mW
Junction temperature		Тj	100	°C
Operating temperature range		T _{amb}	-40 to +100	°C
Storage temperature range		T _{stg}	-40 to +100	°C
Soldering temperature	$t \le 5$ s, 2 mm from body	T _{sd}	260	°C
Thermal resistance junction / ambient	Connected with Cu wire, 0.14 mm ²	R _{thJA}	350	K/W

ARE SUBJECT TO SPECIFIC DISCLAIMERS, SET FORTH AT www.vishav.com/doc?91000



RoHS

COMPLIANT



BPV10NF is a PIN photodiode with high speed and high radiant sensitivity in black, T-1¾ plastic package with

daylight blocking filter. Filter bandwidth is matched with





Vishay Semiconductors

BASIC CHARACTERISTICS (T _{amb} = 25 °C, unless otherwise specified)						
PARAMETER	TEST CONDITION	SYMBOL	MIN.	TYP.	MAX.	UNIT
Forward voltage	I _F = 50 mA	V _F		1.0	1.3	V
Breakdown voltage	I _R = 100 μA, E = 0	V _(BR)	60			V
Reverse dark current	$V_{R} = 20 V, E = 0$	I _{ro}		1	5	nA
Diode capacitance	$V_{R} = 0 V, f = 1 MHz, E = 0$	CD		11		pF
Open circuit voltage	$E_e = 1 \text{ mW/cm}^2$, $\lambda = 870 \text{ nm}$	Vo		450		mV
Short circuit current	$E_e = 1 \text{ mW/cm}^2$, $\lambda = 870 \text{ nm}$	Ι _Κ		50		μA
Reverse light current	$E_e = 1 \text{ mW/cm}^2$, $\lambda = 870 \text{ nm}$, $V_R = 5 \text{ V}$	I _{ra}		55		μA
	$E_e = 1 \text{ mW/cm}^2$, $\lambda = 950 \text{ nm}$, $V_R = 5 \text{ V}$	I _{ra}	30	60		μA
Temperature coefficient of Ira	$E_e = 1 \text{ mW/cm}^2$, $\lambda = 870 \text{ nm}$, $V_R = 5 \text{ V}$	TK _{lra}		-0.1		%/K
Absolute spectral sensitivity	$V_{R} = 5 V, \lambda = 870 nm$	s(λ)		0.55		A/W
Angle of half sensitivity		φ		± 20		deg
Wavelength of peak sensitivity		λρ		940		nm
Range of spectral bandwidth		λ _{0.5}		790 to 1050		nm
Quantum efficiency	$\lambda = 950 \text{ nm}$	η		70		%
Noise equivalent power	$V_{\rm R} = 20 \text{ V}, \lambda = 950 \text{ nm}$	NEP		3 x 10 ⁻¹⁴		W/√Hz
Detectivity	V_{R} = 20 V, λ = 950 nm	D*		3 x 10 ¹²		cm√Hz/W
Rise time	$V_{R} = 50 \text{ V}, \text{ R}_{L} = 50 \Omega, \lambda = 820 \text{ nm}$	t _r		2.5		ns
Fall time	$V_{R} = 50 \text{ V}, \text{ R}_{L} = 50 \Omega, \lambda = 820 \text{ nm}$	t _f		2.5		ns

BASIC CHARACTERISTICS (T_{amb} = 25 °C, unless otherwise specified)

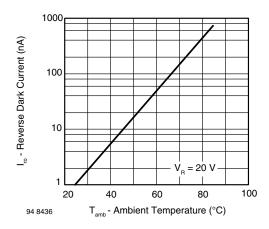


Fig. 1 - Reverse Dark Current vs. Ambient Temperature

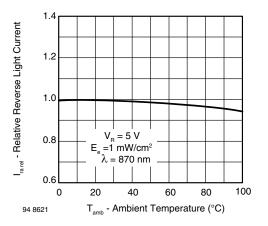


Fig. 2 - Relative Reverse Light Current vs. Ambient Temperature

Vishay Semiconductors



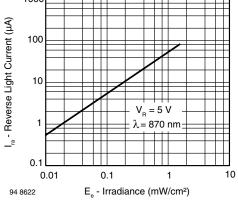


Fig. 3 - Reverse Light Current vs. Irradiance

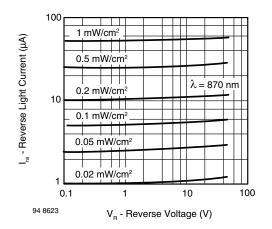


Fig. 4 - Reverse Light Current vs. Reverse Voltage

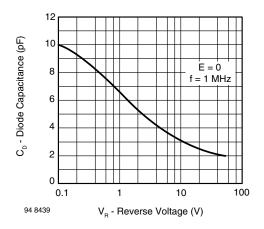


Fig. 5 - Diode Capacitance vs. Reverse Voltage

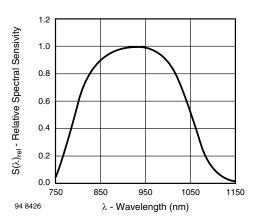


Fig. 6 - Relative Spectral Sensitivity vs. Wavelength

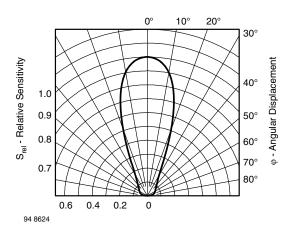
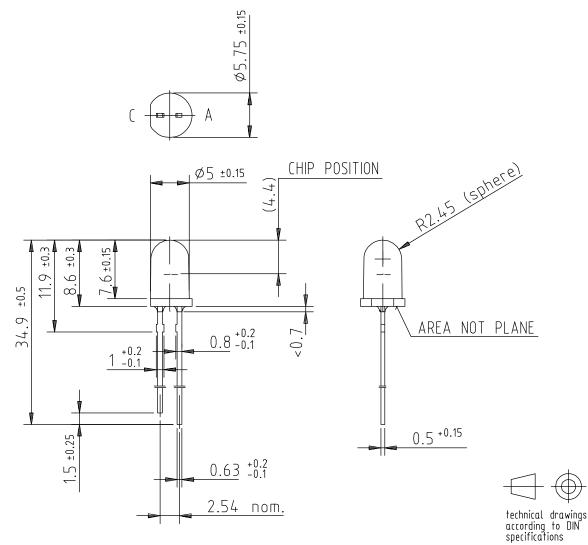


Fig. 7 - Relative Radiant Sensitivity vs. Angular Displacement



Vishay Semiconductors

PACKAGE DIMENSIONS in millimeters



Drawing-No.: 6.544-5185.01-4

96 12198

4



Vishay

Disclaimer

ALL PRODUCT, PRODUCT SPECIFICATIONS AND DATA ARE SUBJECT TO CHANGE WITHOUT NOTICE TO IMPROVE RELIABILITY, FUNCTION OR DESIGN OR OTHERWISE.

Vishay Intertechnology, Inc., its affiliates, agents, and employees, and all persons acting on its or their behalf (collectively, "Vishay"), disclaim any and all liability for any errors, inaccuracies or incompleteness contained in any datasheet or in any other disclosure relating to any product.

Vishay makes no warranty, representation or guarantee regarding the suitability of the products for any particular purpose or the continuing production of any product. To the maximum extent permitted by applicable law, Vishay disclaims (i) any and all liability arising out of the application or use of any product, (ii) any and all liability, including without limitation special, consequential or incidental damages, and (iii) any and all implied warranties, including warranties of fitness for particular purpose, non-infringement and merchantability.

Statements regarding the suitability of products for certain types of applications are based on Vishay's knowledge of typical requirements that are often placed on Vishay products in generic applications. Such statements are not binding statements about the suitability of products for a particular application. It is the customer's responsibility to validate that a particular product with the properties described in the product specification is suitable for use in a particular application. Parameters provided in datasheets and / or specifications may vary in different applications and performance may vary over time. All operating parameters, including typical parameters, must be validated for each customer application by the customer's technical experts. Product specifications do not expand or otherwise modify Vishay's terms and conditions of purchase, including but not limited to the warranty expressed therein.

Except as expressly indicated in writing, Vishay products are not designed for use in medical, life-saving, or life-sustaining applications or for any other application in which the failure of the Vishay product could result in personal injury or death. Customers using or selling Vishay products not expressly indicated for use in such applications do so at their own risk. Please contact authorized Vishay personnel to obtain written terms and conditions regarding products designed for such applications.

No license, express or implied, by estoppel or otherwise, to any intellectual property rights is granted by this document or by any conduct of Vishay. Product names and markings noted herein may be trademarks of their respective owners.