

Power PCB Relay RT1 Inrush

- 1 pole 16A, 1 form C (CO) or 1 form A (NO) contact
- For inrush peak currents up to 80A
- Mono- or bistable coil
- 5kV/10mm coil-contact
- **■** Reinforced insulation
- Ambient temperature 85°C
- WG version: product in accordance to IEC 60335-1

Typical applications
Domestic appliances, heating control, lighting control



F0177-C



Approvals

VDE Cert. No. 40007571, UL E214025, cCSAus 1142018

Technical data of approved types on request

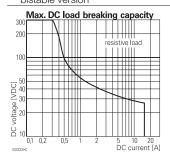
Contact Data	
Contact arrangement 1 t	form C (CO) or 1 form A (NO)
Rated voltage	250VAC
Max. switching voltage	400VAC
Rated current	16A
Limiting continuous current	16A, UL: 20A (K-version)
Limiting making current,	
max. 4s, df 10%	30A
max. 20ms (incandescent lamps), RT33	L version 80A
Breaking capacity max.	4000VA
Contact material	AgNi90/10, AgSnO
Frequency of operation, with/without load	360/72000h ⁻¹
Operate/release time max., DC coil	9/6ms
Operate/Reset time max., bistable version	n 10/10ms
Bounce time max., form A/form B	3/6ms

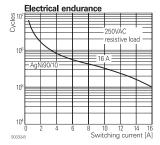
Co	nta	ct	rati	ngs

Туре	Contact	Load	Cycles
IEC 61810)		
RT33L	A (NO)	16A, 250VAC resistive, 85°C	$50x10^3$
RT33L	A (NO)	10A, 400VAC resistive, 85°C	10x10 ³
RT31	C (CO)	16A, 250VAC resistive, 85°C	6x10 ³
RT33K	A (NO)	16A, 250VAC resistive, 85°C	$30x10^3$
UL 508			
RT33K	A (NO)	20A, 277VAC general purpose, 40°C	10x10 ³
RT33L	A (NO)	16A, 250VAC resistive, 85°C	$50x10^3$
RT31	C (CO)	16A, 250VAC resistive, 85°C	6x10 ³
RT33L	A (NO)	1000W Tungsten, 120VAC, 60 Hz, 40°C	$6x10^{3}$
RT33L	A (NO)	1000W standard ballast,	
		120VAC, 60 Hz, 40°C	6x10 ³

Mechanical endurance monostable version bistable version

>30x106 operations >5x106 operations





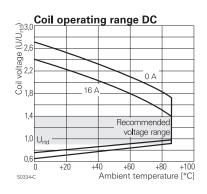
Coil Data, DC coil		
Coil voltage range	5 to 110VDC	
Operative range, IEC 61810	2	
Coil insulation system according UL	class F	

Coil	l versions,	DC coi
001	i versions,	DO 001

	,				
Coil	Rated	Operate	Release	Coil	Rated coil
code	voltage	voltage	voltage	resistance	power
	VDC	VDC	VDC	$\Omega \pm 10\%^{1)}$	mW
005	5	3.5	0.5	62	403
006	6	4.2	0.6	90	400
012	12	8.4	1.2	360	400
024	24	16.8	2.4	1440	400
048	48	33.6	4.8	5520	417
060	60	42.0	6.0	8570 ¹⁾	420

1) Coil resistance ±12%.

All figures are given for coil without pre-energization, at ambient temperature +23°C. Other coil voltages on request.



Coil Data, bistable coils	1 coil	2 coils
Magnetic system	polarized, bistable	
Coil voltage range	5 to	24VDC
Operative range, IEC 61810	2	
Limiting voltage, % of rated coil volta	ige 120%	150%
Min./Max. energization duration	30ms/1min at	<10% duty factor
Coil insulation system according UL	C	ass F



Power PCB Relay RT1 Inrush (Continued)

Coil Data (continued)

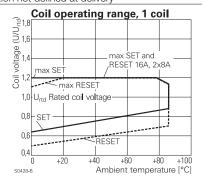
Coil ver	sions, bistabl	e coil
Coil	Rated	Set
	and the second s	

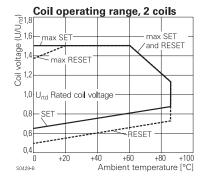
Coil	Rated	Set	Reset	Coil	Rated coil
code	voltage	voltage	voltage	resistance	power
	VDC	VDC	VDC	Ω±10%	mW
bistable	, 1 coil				
A05	5	3.5	2.8	62	403
A06	6	4.2	3.3	90	400
A12	12	8.4	6.6	360	400
A24	24	16.8	13.2	1440	400
bistable	, 2 coils				
F05	5	3.5	2.8	42	595
F06	6	4.2	3.3	55	655
F12	12	8.4	6.6	240	600
F24	24	16.8	13.2	886	650
AHC		200		Annual Control of the	0000

All figures are given for coil without pre-energization, at ambient temperature +23°C. Other coil voltages on request.

Bistable coils - operation

Version	1 (coil	2 coils
Coil terminals	A1	A2	A1 A3 A2
Operate	+	-	+ -
Reset	-	+	- +
Contact position not defined at delivery			





1000V _{rms}
5000V _{rms}
≥10/10mm
IIIa
PTI 250V

Other Data

Material compliance: EU RoHS/ELV, China RoHS, REACH, Halogen content refer to the Product Compliance Support Center at www.te.com/customersupport/rohssupportcenter

Resistance to	heat	and	fire
---------------	------	-----	------

WG version	according EN60335-1		
Ambient temperature	-40 to 85°C		
Category of environmental protection			
IEC 61810	RTII - flux proof		
Vibration resistance (functional),	•		
form A/form B contact, 30 to 500Hz	20/5g		
Shock resistance (destructive)	100g		
Terminal type	PCB-THT, plug-in ²⁾		
Weight	14g		
Resistance to soldering heat THT			
IEC 60068-2-20	270°C/10s		
Packaging/unit	tube/20 pcs., box/500 pcs.		
2) applied available for 1 poil vargion only ago A	nonnoring		

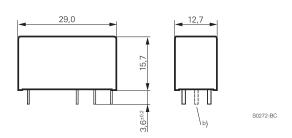
socket available for 1 coil version only, see Accessories

Accessories

For details see datasheet Accessories Industrial Power Relay RT²⁾ Socket available for 1 coil version only.

NOTE: indicated contact ratings and electrical endurance data for direct wiring of relays (according IEC 61810-1); for relays mounted on sockets deratings may apply.

Dimensions



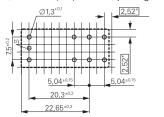


Power PCB Relay RT1 Inrush (Continued)

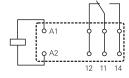
PCB layout / terminal assignment

Bottom view on solder pins

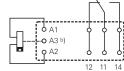
16A, 1 form C (CO) contact, pinning 5mm



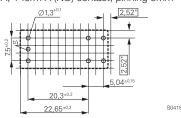
monostable version



bistable version a)

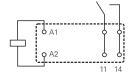


16A, 1 form A (NO) contact, pinning 5mm



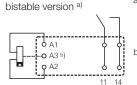
monostable version

S0418-CM



S0163-BF

S0163-BE

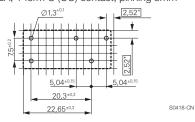


a) Indicated contact position during or after coil energization with reset voltage.

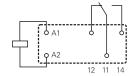
b) for 2 coil version only

S0163DPS

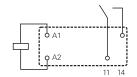
12A, 1 form C (CO) contact, pinning 5mm



monostable version, 1 form C (CO)



monostable version, 1 form A (NO)



*) With the recommended PCB hole sizes a grid pattern from 2.5mm to 2.54mm can be used.

Product code structure

Typical product code

3 **RT**

3

L

012

Type

Power PCB Relay RT1 Inrush

Version

16A, pinning 5mm, flux proof Ď

16A, pinning 5mm, sealed

Contact configuration

- 3
- 1 form C (CO) contact 1 form A (NO) contact

Contact material

AgNi 90/10 AgSnO₂

K L

Coil

Coil code: please refer to coil versions table

Version

Standard version **Blank**

WG Product in accordance to IEC 60335-1



Power PCB Relay RT1 Inrush (Continued)

Product code	Version	Contact material	Coil	Coil	Part Number
RT31L012	1 form C (CO)	AgSnO ₂	Monostable	12VDC	7-1393239-3
RT31L024	16A, pinning 5mm			24VDC	7-1393239-5
RT31L048	flux proof			48VDC	7-1393239-6
RT33K012	1 form A (NO)	AgNi 90/10		12VDC	2-1393240-3
RT33K024	16A, pinning 5mm			24VDC	2-1393240-4
RT33KF12	flux proof		Bistable 2 coils	12VDC	1-1415540-1
RT33L012	·	AgSnO ₂	Monostable		3-1393240-3
RT33L012WG					2-1415538-2
RT33L024				24VDC	3-1393240-5
RT33LA12			Bistable 1 coil	12VDC	2-1393240-7
RT33LA24				24VDC	3-1415379-1
RT33LF12			Bistable 2 coils	12VDC	2-1393240-8
RTD1L012	1 form C (CO) 16a, pinning 5mm sealed	AgSnO ₂	Monostable	12VDC	5-1393238-6

Mouser Electronics

Authorized Distributor

Click to View Pricing, Inventory, Delivery & Lifecycle Information:

TE Connectivity: