

## **D-SUB Series**

### KLS1-221 D-SUB 2 ROW DIP STRAIGHT TYPE

### **Electrical Specification:**

Current Rating: 2 AMP

Insulator Resistance: 5000M ohms min. at DC 500V Contact Resistance: 20m ohms max. at DC 100mA Operating Temperature: -55°C~+105°C

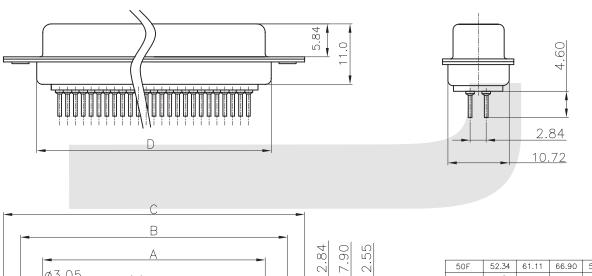
#### **Material:**

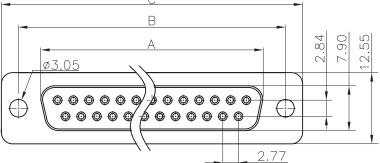
Housing: 30% Glass filled PBT UL94V-0

Contacts: Phosphor Bronze

Shell: Steel, 100u" Tin Over 50u" min Nickel Clinch Nut: Brass, 100u" min Nickel Plated Screwlock: Brass, 100u" min Nickel Plated

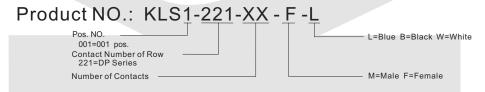






50F	52.34	61.11	66.90	55.30
37F	54.84	63.50	69.32	57.71
25F	38.38	47.04	53.04	41.30
23F	35.18	44.36	50.30	38.15
19F	29.92	39.03	44.80	33.02
15F	24.66	33.32	39.14	27.51
09F	16.33	24.99	30.81	19.28
PIN NO:	A±0.20	B±0.10	C±0.20	D±0.20

# ORDER INFORMATION





## **D-SUB Series**

### KLS1-221 D-SUB 2 ROW SOLDER TYPE

### **Electrical Specification:**

Current Rating: 2 AMP


Insulator Resistance: 5000M ohms min. at DC 500V Contact Resistance: 20m ohms max. at DC 100mA Operating Temperature: -55°C~+105°C

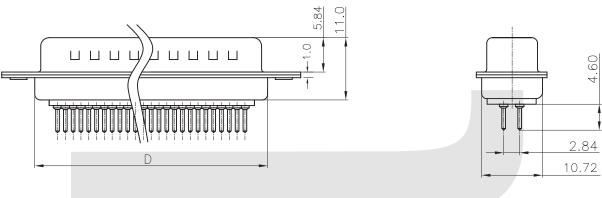
#### **Material:**

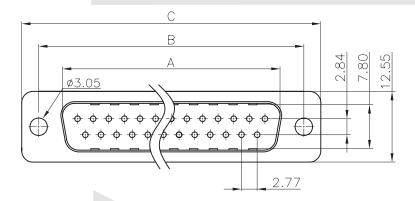
Housing: 30% Glass filled PBT UL94V-0

Contacts: Phosphor Bronze

Shell: Steel, 100u" Tin Over 50u" min Nickel Clinch Nut: Brass, 100u" min Nickel Plated Screwlock: Brass, 100u" min Nickel Plated







50M	52.86	61.11	66.90	55.30
37M	55.42	63.50	69.32	57.71
25M	38.96	47.04	53.04	41.30
23M	38.50	44.36	50.30	38.15
19M	32.90	39.03	44.80	33.02
15M	25.25	33.32	39.14	27.51
09М	16.92	24.99	30.81	19.28
PIN NO:	A±0.20	B±0.10	C±0.20	D±0.20

# ORDER INFORMATION

