1.6X0.8mm SMD CHIP LED LAMP

Part Number: KPH-1608SGC Super Bright Green

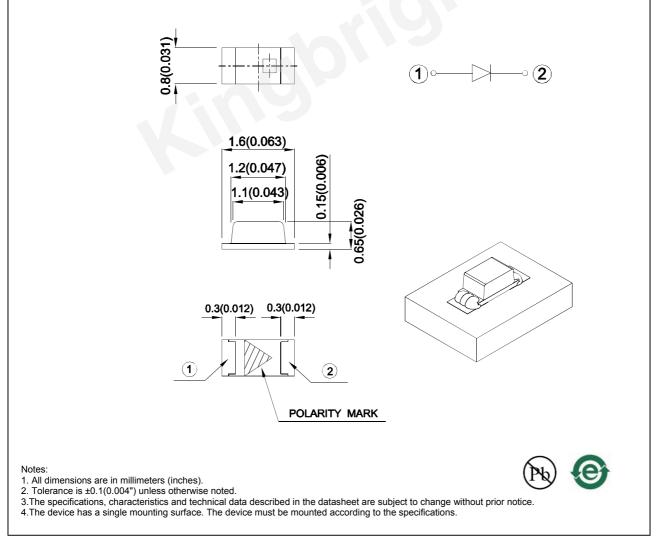
Features

- 1.6mmX0.8mm SMD LED, 0.65mm thickness.
- Low power consumption.
- Wide viewing angle.
- Ideal for backlight and indicator.
- Package: 2000pcs / reel.
- Moisture sensitivity level : level 3.
- RoHS compliant.

Description

The Super Bright Green source color devices are made with Gallium Phosphide Green Light Emitting Diode.

Package Dimensions



REV NO: V.15B CHECKED: Allen Liu DATE: OCT/16/2015 DRAWN: L.Q.Xie PAGE: 1 OF 5 ERP: 1203001350

Selection Guide

Ocicotion Oulde							
Part No.	Emitting Color (Material)	Lens Type	lv (mcd) [2] @ 20mA		· /···		Viewing Angle [1]
			Min.	Тур.	201/2		
KPH-1608SGC	Super Bright Green (GaP)	Water Clear	5	12	120°		

Notes:

1. θ 1/2 is the angle from optical centerline where the luminous intensity is 1/2 of the optical peak value.

2. Luminous intensity / luminous Flux: +/-15%.

3. Luminous intensity value is traceable to the CIE127-2007 compliant national standards.

Electrical / Optical Characteristics at TA=25°C

Symbol	Parameter	Emitting Color	Тур.	Max.	Units	Test Conditions
λpeak	Peak Wavelength	Super Bright Green	565		nm	I⊧=20mA
λD [1]	Dominant Wavelength	Super Bright Green	568		nm	I⊧=20mA
Δλ1/2	Spectral Line Half-width	Super Bright Green	30		nm	I⊧=20mA
С	Capacitance	Super Bright Green	15		pF	VF=0V;f=1MHz
Vf [2]	Forward Voltage	Super Bright Green	2.2	2.5	V	I⊧=20mA
IR	Reverse Current	Super Bright Green		10	uA	VR=5V

Notes:

1. Wavelength: +/-1nm.

2. Forward Voltage: +/-0.1V.

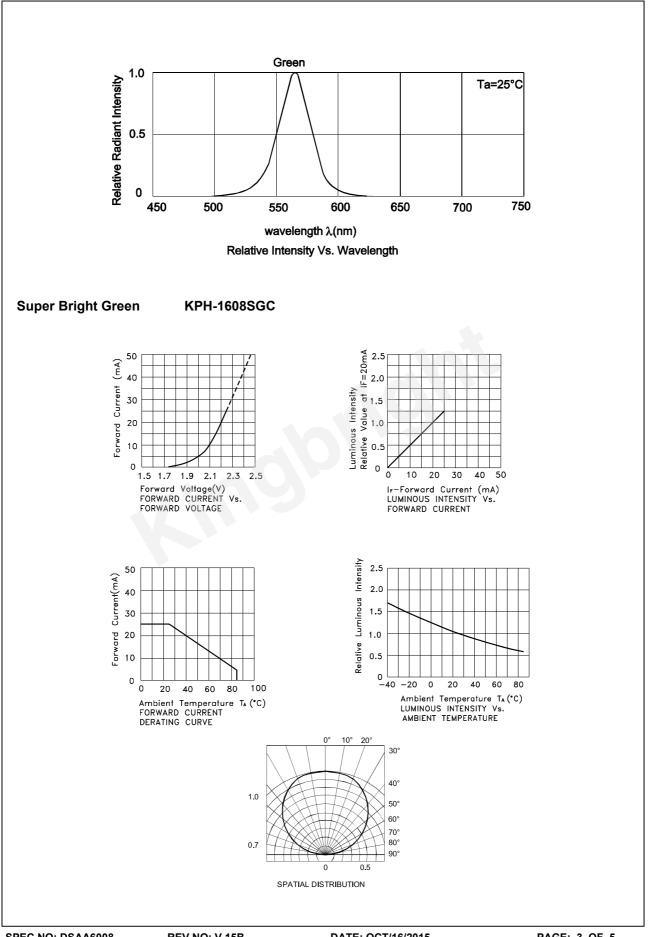
Wavelength value is traceable to the CIE127-2007 compliant national standards.
Excess driving current and / or operating temperature higher than recommended conditions may result in severe light degradation or premature failure.

Absolute Maximum Ratings at TA=25°C

Parameter	Values	Units		
Power dissipation	62.5	mW		
DC Forward Current	25	mA		
Peak Forward Current [1]	140	mA		
Reverse Voltage	5	V		
Operating Temperature	-40°C To +85°C			
Storage Temperature	-40°C To +85°C			

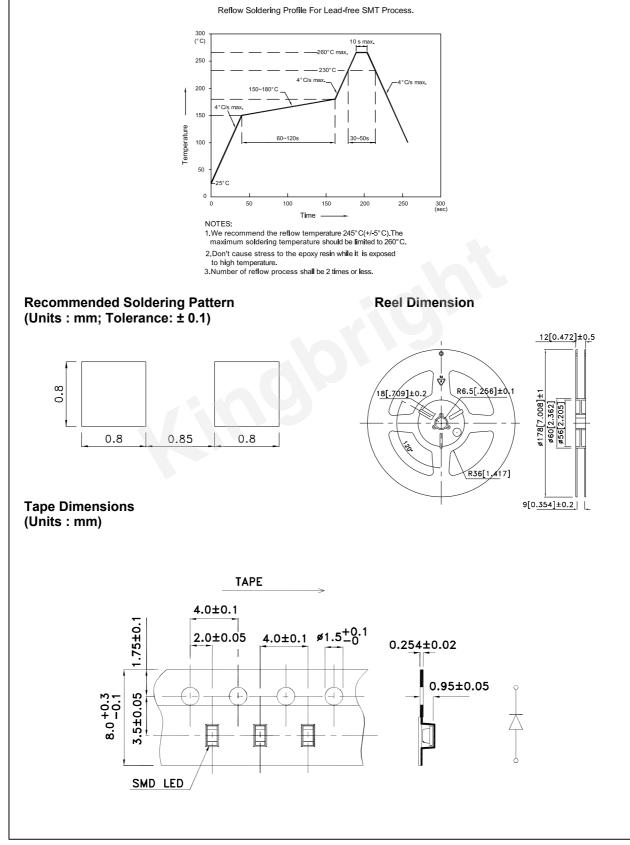
Note:

1. 1/10 Duty Cycle, 0.1ms Pulse Width.

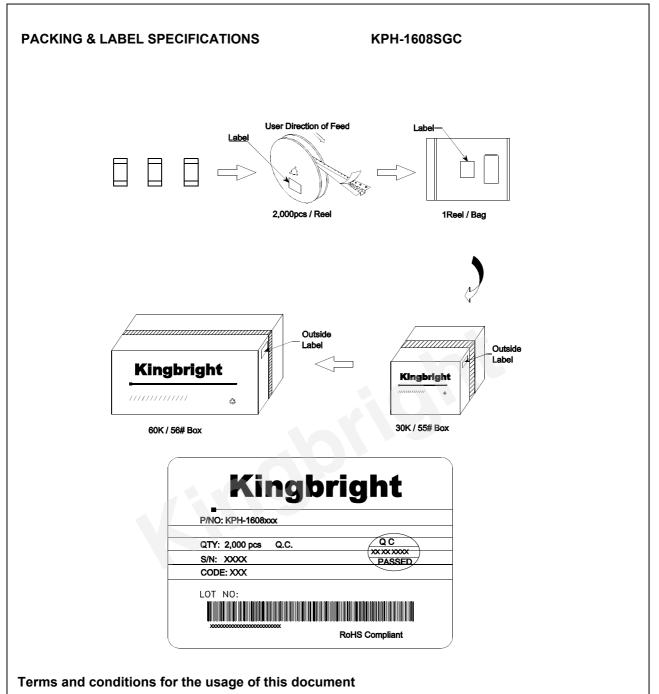


KPH-1608SGC

Reflow soldering is recommended and the soldering profile is shown below. Other soldering methods are not recommended as they might cause damage to the product.



DATE: OCT/16/2015 DRAWN: L.Q.Xie



1. The information included in this document reflects representative usage scenarios and is intended for technical reference only.

- 2. The part number, type, and specifications mentioned in this document are subject to future change and improvement without notice. Before production usage customer should refer to the latest datasheet for the updated specifications.
- 3. When using the products referenced in this document, please make sure the product is being operated within the environmental and electrical limits specified in the datasheet. If customer usage exceeds the specified limits, Kingbright will not be responsible for any subsequent issues.
- 4. The information in this document applies to typical usage in consumer electronics applications. If customer's application has special reliability requirements or have life-threatening liabilities, such as automotive or medical usage, please consult with Kingbright representative for further assistance.
- 5. The contents and information of this document may not be reproduced or re-transmitted without permission by Kingbright.
- 6. All design applications should refer to Kingbright application notes available at http://www.kingbright.com/application_notes

DATE: OCT/16/2015 DRAWN: L.Q.Xie