### 3.0mmx1.5mm SMD CHIP LED LAMP

Part Number: KPL-3015SECK

Super Bright Orange

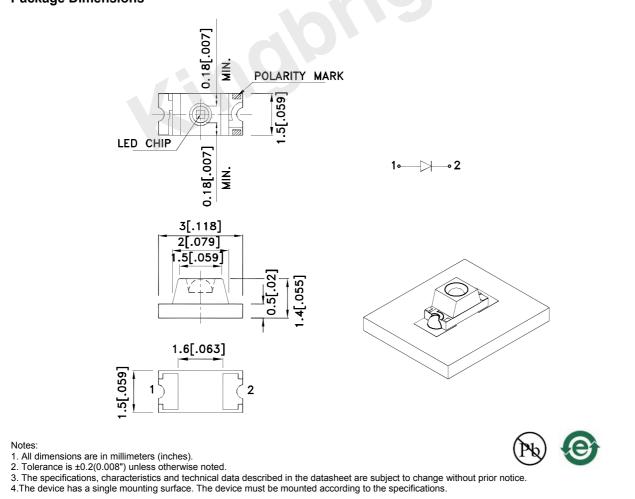
#### Features

- 3.0mmx1.5mm SMT LED, 1.4mm thickness.
- Low power consumption.
- Ideal for backlight and indicator.
- Various colors and lens types available.
- Package : 2000pcs / reel.
- Moisture sensitivity level : level 3.
- RoHS compliant.

#### Description

The Super Bright Orange device is made with AlGaInP (on GaAs substrate) light emitting diode chip.

#### Package Dimensions



SPEC NO: DSAA4091 APPROVED: WYNEC REV NO: V.12A CHECKED: Allen Liu DATE: OCT/28/2011 DRAWN: D.M.Su PAGE: 1 OF 5 ERP: 1203001611

#### Selection Guide

Selection Guide					
Part No.	Dice	Dice Lens Type Iv (mcd) [2]			Viewing Angle [1]
			Min.	Тур.	201/2
KPL-3015SECK	Super Bright Orange (AlGaInP)	Water Clear	350	600	70°
			*120	*350	

Notes: 1. θ1/2 is the angle from optical centerline where the luminous intensity is 1/2 of the optical peak value. 2. Luminous intensity/ luminous Flux: +/-15%. \* Luminous intensity value is traceable to the CIE127-2007 compliant national standards.

#### Electrical / Optical Characteristics at TA=25°C

Symbol	Parameter	Device	Тур.	Max.	Units	Test Conditions
λpeak	Peak Wavelength	Super Bright Orange	610		nm	I⊧=20mA
λD [1]	Dominant Wavelength	Super Bright Orange	601		nm	I⊧=20mA
Δλ1/2	Spectral Line Half-width	Super Bright Orange	29		nm	I⊧=20mA
С	Capacitance	Super Bright Orange	15		pF	VF=0V;f=1MHz
Vf [2]	Forward Voltage	Super Bright Orange	2.1	2.5	V	l⊧=20mA
IR	Reverse Current	Super Bright Orange		10	uA	VR=5V

Notes: 1.Wavelength: +/-1nm.

2.Forward Voltage: +/-0.1V.

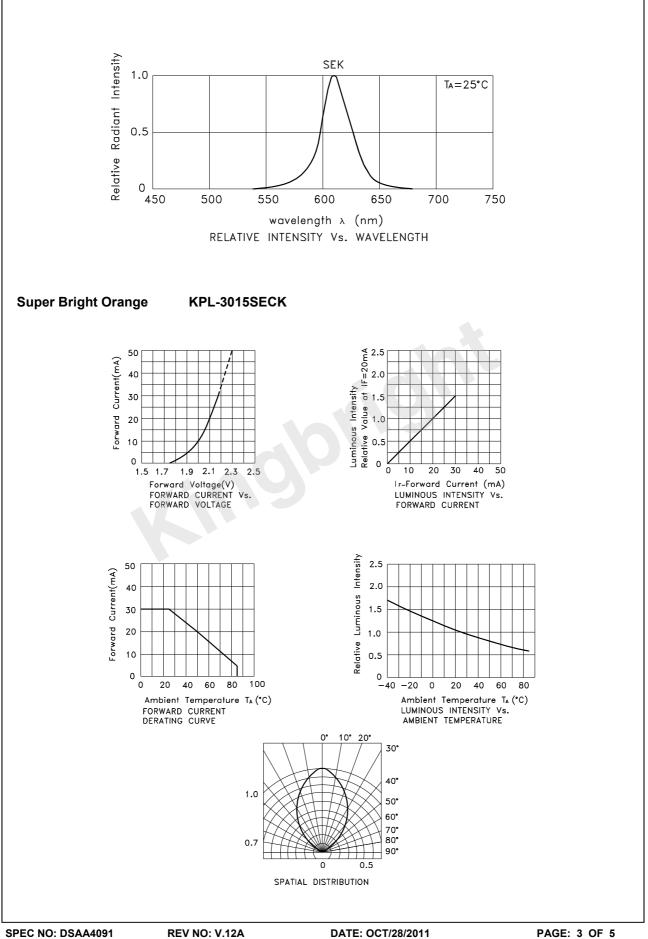
3.Wavelength value is traceable to the CIE127-2007 compliant national standards.

#### Absolute Maximum Ratings at TA=25°C

Parameter	Super Bright Orange	Units	
Power dissipation	75	mW	
DC Forward Current	30	mA	
Peak Forward Current [1]	195	mA	
Reverse Voltage	5	V	
Operating Temperature	-40°C To +85°C		
Storage Temperature	-40°C To +85°C		

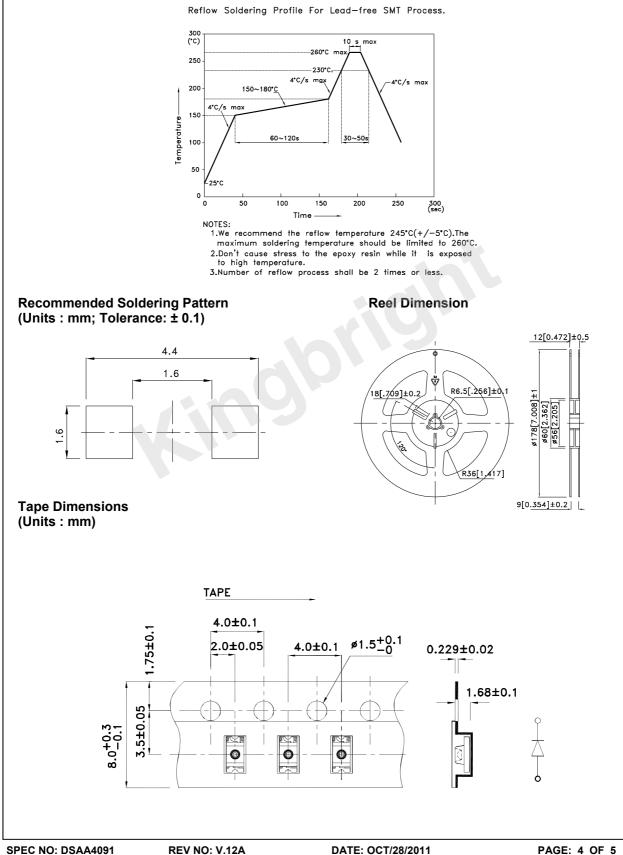
Note:

1. 1/10 Duty Cycle, 0.1ms Pulse Width.



### KPL-3015SECK

Reflow soldering is recommended and the soldering profile is shown below. Other soldering methods are not recommended as they might cause damage to the product.



SPEC NO: DSAA4091 APPROVED: WYNEC

CHECKED: Allen Liu

DATE: OC1/28/2011 DRAWN: D.M.Su PAGE: 4 OF 5 ERP: 1203001611

