Kingbright

PHOTOCOUPLER

Part Number: KB357NT

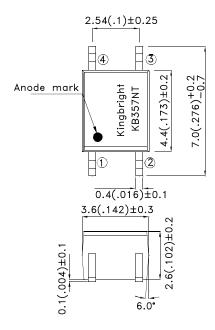
Features

- 1. Opaque type, mini-flat package.
- 2. Subminiature type(The volume is smaller than that of our conventional DIP type by as far as 30%).
- 3.Isolation voltage between input and output Viso:3750Vrms.
- 4. Employs double transfer mold technology.
- 5. Recognized by UL and CUL, file NO. E225308.
- 6. Approved by VDE 0884 Teil2(NO:40017614).
- 7.Package: 1000Pcs / Reel.
- 8.RoHS Compliant.

Applications

- 1. Hybrid substrates that require high density mounting.
- 2. Programmable controllers.

*PACKAGE DIMENSIONS (UNIT:mm) SMD Type



Internal connection diagram

4 3

1 2

1 Anode 3 Emitter
2 Cathode 4 Collector

5.3(.209)±0.3

0.5(.020)+0.4

0.5(.020)+0.4

UNIT: MM[INCH]

TOLERANCE: $\pm 0.5[\pm 0.02]$ UNLESS OTHERWISE NOTED.





SPEC NO: DSAD2841 REV NO: V.15 DATE: NOV/11/2010 PAGE: 1 OF 7

APPROVED: WYNEC CHECKED: Tracy Deng DRAWN: C.H.HAN ERP: 1205000034



PHOTOCOUPLER

Part Number: KB357NT

*Absolute Maximum Ratings (Ta=25°C)

	Parameter	Symbol	Rating	Unit	
Input	Forward current	lF	50	mA	
	Reverse Voltage	VR	6	V	
	Power dissipation	Р	70	mW	
Output	Collector-emitter voltage	VCEO	35	V	
	Emitter-collector voltage	VECO	6	V	
	Collector current	IC	50	mA	
	Collector power dissipation	Pc	150	mW	
Total power dissipation		Ptot	170	mW	
*1 Isolation voltage		Viso	3750	Vrms	
Operating temperature		Topr	-30 to +100	°C	
Storage temperature		Tstg	-40 to +125	°C	
^{*2} Soldering temperature		Tsol	260	°C	

 $^{^*1}$ 40 to 60%RH, AC for1 minute. *2 For 10 seconds.

*Electro-optical Characteristics

Parameter		Symbol	Conditions	Min.	Тур.	Max.	Unit	
Input	Forward voltage		VF	IF=20mA	-	1.2	1.4	V
	Peak forward voltage		VFM	IFM=0.5A	-	-	3.0	V
	Reverse Current		lr	VR=4V	-	-	10	uA
Output	Collector dark current		ICEO	Vce=20V IF=0V	-	-	10 ⁻⁷	Α
Transfer charact-eristics	Current transfer ratio		CTR	IF=5mA Vce=5V	50	-	600	%
	Collector-emitter saturation voltage		VCE (sat)	IF=20mA Ic=1mA	-	-	0.2	V
	Response	Rise time	tr	Vce=2V Ic=2mA RL=100Ω	-	4	18	uS
		Fall time	tf			3	18	uS

Model No.	Rank mark	CTR(%)		
KB357NLT	L	50 to 100		
KB357N1T	Α	80 to 160		
KB357N2T	В	130 to 260		
KB357N3T	С	200 to 400		
KB357N4T	D	300 to 600		
KB357N5T	A or B	80 to 260		
KB357N6T	B or C	130 to 400		
KB357N7T	C or D	200 to 600		
KB357N8T	A,B or C	80 to 400		
KB357N9T	B,C or D	130 to 600		
KB357N0T	A,B,C or D	80 to 600		
KB357NT	L,A,B,C,D or No mark	50 to 600		

SPEC NO: DSAD2841 **REV NO: V.15** DATE: NOV/11/2010 PAGE: 2 OF 7 APPROVED : WYNEC DRAWN: C.H.HAN ERP: 1205000034 **CHECKED: Tracy Deng**

PHOTOCOUPLER

Kingbright

Part Number: KB357NT

Fig. 1 Current Transfer Ratio vs. Forward Current

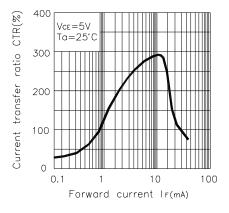


Fig. 3 Collector Current vs.
Collector-emitter Voltage

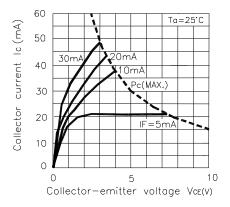


Fig. 5 Collector-emitter Saturation Voltage vs. Ambient Temperature

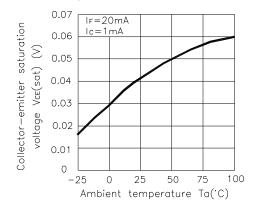


Fig. 2 Forward Current vs. Forward voltage

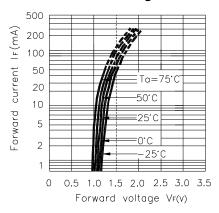


Fig. 4 Relative Current Transfer Ratio vs. Ambient Temperature

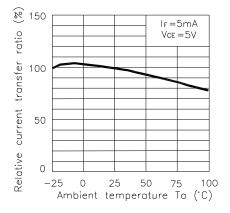
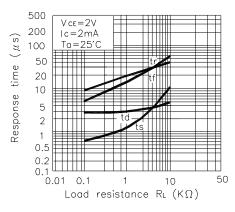


Fig. 6 Response Time vs. Load Resistance



SPEC NO: DSAD2841 REV NO: V.15 DATE: NOV/11/2010 PAGE: 3 OF 7

APPROVED: WYNEC CHECKED: Tracy Deng DRAWN: C.H.HAN ERP: 1205000034

PHOTOCOUPLER

Kingbright

Part Number: KB357NT

Fig. 7 Collector-emitter Saturation Voltage vs. Forward Current

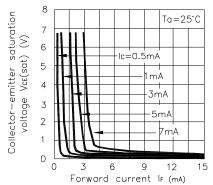
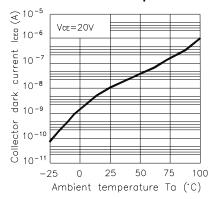
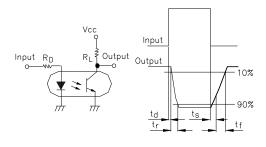


Fig. 8 Collector Dark Current vs.
Ambient Temperature



Test Circuit for Response Time



SPEC NO: DSAD2841 REV NO: V.15 DATE: NOV/11/2010 PAGE: 4 OF 7

APPROVED: WYNEC CHECKED: Tracy Deng DRAWN: C.H.HAN ERP: 1205000034





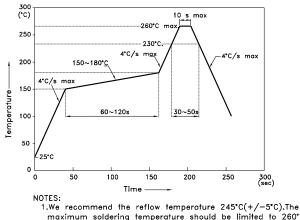
Part Number: KB357NT

*NOTES ON HANDLING

1. Cautions regarding noise

Be aware that power is suddenly into the componment any surge current may cause damage happen, even if the voltage is within the absolute maximum ratings.

Reflow Soldering Profile For Lead-free SMT Process.



- 1.We recommend the reflow temperature 245°C(+/-5°C).The maximum soldering temperature should be limited to 260°C.
 2.Don't cause stress to the epoxy resin while it is exposed to high temperature.
- 3. Number of reflow process shall be 2 times or less.

CAUTION

Within this device there exists GaAs (Gallium Arsenide) material which is a harmful substance if ingested. GaAs dust and fumes are toxic. Do not break, cut or pulverize the product, or use chemicals to dissolve them.

RESTRICTIONS ON PRODUCT USE

- The information in this document is subject to change without notice. Before using this document, please confirm that this is the latest version. Not all devices / types available in every country.
- We are mention about our product quality stablity, semiconductor devices in general can malfunction or fail due to their inherent electrical sensitivity and vulnerability to physical stress. It is the responsibility of the buyer, when utilizing KINGBRIGHT products, to observe standards of safety, and to a avoid situations in which a malfunction or failure of a KINGBRIGHT product could cause loss of human life, bodily injury or damage to property. In developing your designs, please ensure that KINGBRIGHT products are used within specified operating ranges as set forth in the most recent products specifications.

SPEC NO: DSAD2841 REV NO: V.15 DATE: NOV/11/2010 PAGE: 5 OF 7

APPROVED: WYNEC CHECKED: Tracy Deng DRAWN: C.H.HAN ERP: 1205000034

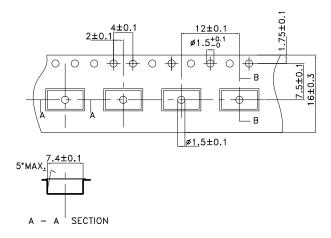
Kingbright

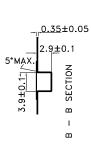
PHOTOCOUPLER

Part Number: KB357NT

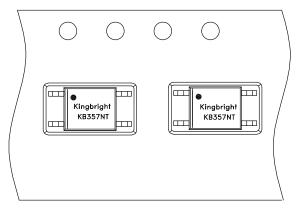
Outline and Dimension (Tape)

(Units: mm)

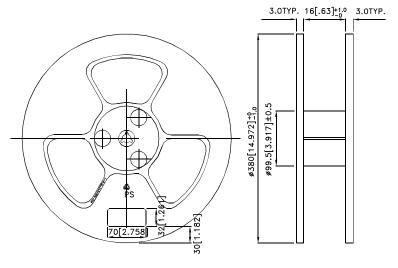




Tape Direction



Outline and Dimension (Reel)



Packing:1000pcs/reel

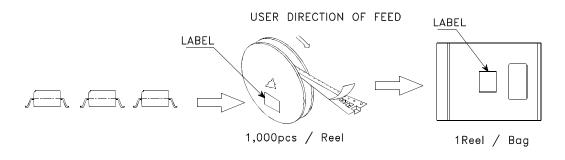
SPEC NO: DSAD2841 APPROVED: WYNEC REV NO: V.15 CHECKED: Tracy Deng DATE: NOV/11/2010 DRAWN: C.H.HAN PAGE: 6 OF 7 ERP: 1205000034

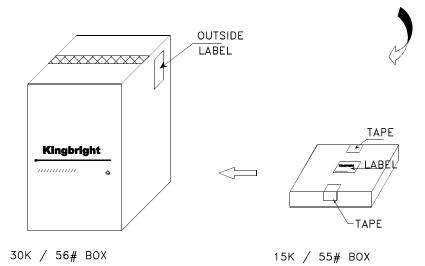
Kingbright

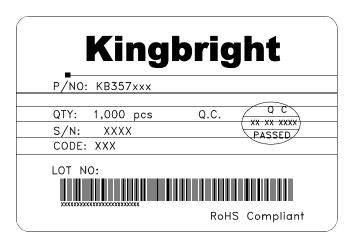
PHOTOCOUPLER

Part Number: KB357NT

PACKING & LABEL SPECIFICATIONS







SPEC NO: DSAD2841 APPROVED: WYNEC REV NO: V.15 CHECKED: Tracy Deng DATE: NOV/11/2010 DRAWN: C.H.HAN PAGE: 7 OF 7 ERP: 1205000034