

2.2x1.4mm SURFACE MOUNT LED LAMP

Part Number: KA-2214SURSK Hyper Red

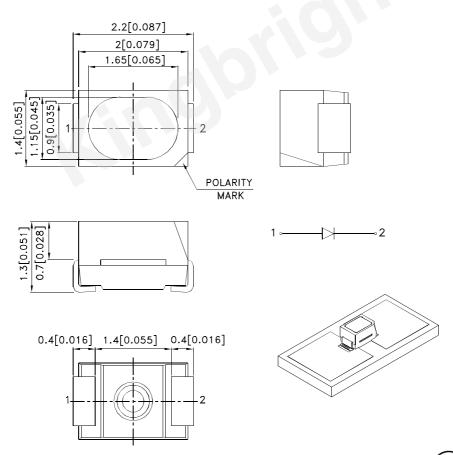
Features

- 2.2mm x 1.4mm, 1.3mm high.
- Low power consumption.
- Available on tape and reel.
- Package : 2000pcs / reel.
- Moisture sensitivity level : level 3.
- RoHS compliant.

Description

The Hyper Red source color devices are made with Al-GaInP on GaAs substrate Light Emitting Diode.

Package Dimensions



- 1. All dimensions are in millimeters (inches).
- 2. Tolerance is $\pm 0.2(0.008")$ unless otherwise noted.
- The specifications, characteristics and technical data described in the datasheet are subject to change without prior notice.
 The device has a single mounting surface. The device must be mounted according to the specifications.

DATE: MAR/16/2013 SPEC NO: DSAK1879 **REV NO: V.4A** PAGE: 1 OF 6 APPROVED: WYNEC **CHECKED: Allen Liu** DRAWN: Y.Liu ERP: 1201005725

Handling Precautions

Compare to epoxy encapsulant that is hard and brittle, silicone is softer and flexible. Although its characteristic significantly reduces thermal stress, it is more susceptible to damage by external mechanical force.

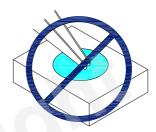
As a result, special handling precautions need to be observed during assembly using silicone encapsulated LED products. Failure to comply might lead to damage and premature failure of the LED.

1. Handle the component along the side surfaces by using forceps or appropriate tools.



2. Do not directly touch or handle the silicone lens surface. It may damage the internal circuitry.

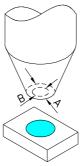




3. Do not stack together assembled PCBs containing exposed LEDs. Impact may scratch the silicone lens or damage the internal circuitry.



- 4.1. The inner diameter of the SMD pickup nozzle should not exceed the size of the LED to prevent air leaks.
- 4.2. A pliable material is suggested for the nozzle tip to avoid scratching or damaging the LED surface during pickup.
- 4.3. The dimensions of the component must be accurately programmed in the pick-and-place machine to insure precise pickup and avoid damage during production.



5. As silicone encapsulation is permeable to gases, some corrosive substances such as H_2S might corrode silver plating of leadframe. Special care should be taken if an LED with silicone encapsulation is to be used near such substances.

Detailed application notes are listed on our website. http://www.kingbright.com/application notes

 SPEC NO: DSAK1879
 REV NO: V.4A
 DATE: MAR/16/2013
 PAGE: 2 OF 6

 APPROVED: WYNEC
 CHECKED: Allen Liu
 DRAWN: Y.Liu
 ERP: 1201005725

Selection Guide

Part No.	Dice	Lens Type Iv (mcd) [2] @ 20mA			Viewing Angle [1]
		,	Min.	Тур.	201/2
KA 2244CUDCK	Hyper Red (AlGaInP)	Water Clear	180	350	120°
KA-2214SURSK		vvalei Cledi	*55	*100	

- Notes:

 1. 01/2 is the angle from optical centerline where the luminous intensity is 1/2 of the optical peak value.

 2. Luminous intensity/ luminous Flux: +/-15%.

 *Luminous intensity value is traceable to the CIE127-2007 compliant national standards.

Electrical / Optical Characteristics at TA=25°C

Symbol	Parameter	Device	Тур.	Max.	Units	Test Conditions
λpeak	Peak Wavelength	Hyper Red	645		nm	IF=20mA
λD [1]	Dominant Wavelength	Hyper Red	630		nm	IF=20mA
Δλ1/2	Spectral Line Half-width	Hyper Red	28		nm	IF=20mA
С	Capacitance	Hyper Red	35		pF	VF=0V;f=1MHz
VF [2]	Forward Voltage	Hyper Red	1.95	2.5	V	IF=20mA
IR	Reverse Current	Hyper Red		10	uA	VR=5V

- 1.Wavelength: +/-1nm.
- Forward Voltage: +/-0.1V.
 Wavelength value is traceable to the CIE127-2007 compliant national standards.

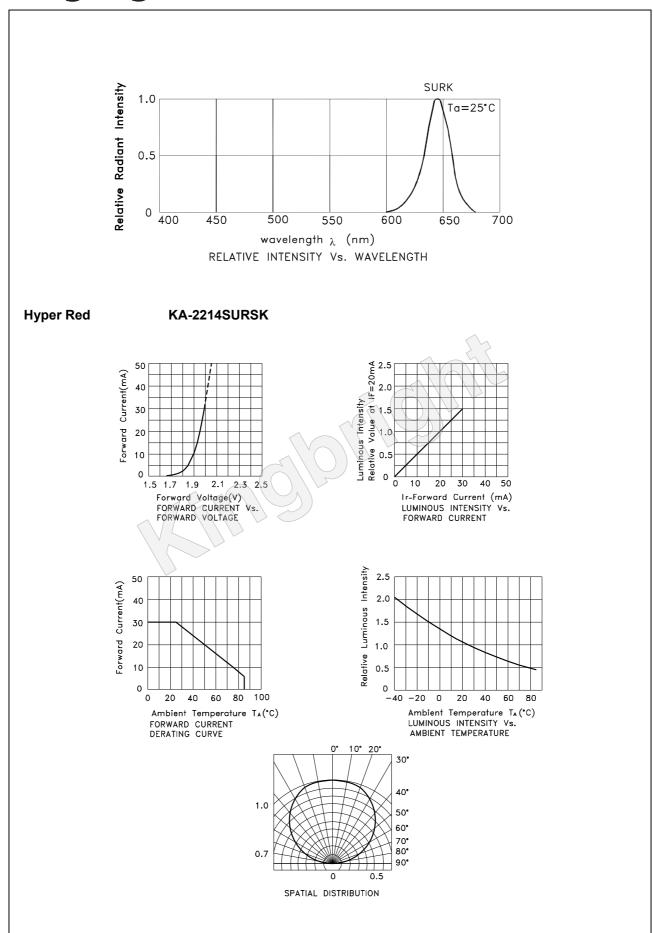
Absolute Maximum Ratings at TA=25°C

Absolute Maximum Ratings at TA-25 C					
Hyper Red	Units				
75	mW				
30	mA				
185	mA				
5	V				
-40°C To +85°C					
-40°C To +85°C					
	Hyper Red 75 30 185 5 -40°C To +85°C				

Note:

1. 1/10 Duty Cycle, 0.1ms Pulse Width.

SPEC NO: DSAK1879 **REV NO: V.4A DATE: MAR/16/2013** PAGE: 3 OF 6 APPROVED: WYNEC **CHECKED: Allen Liu** DRAWN: Y.Liu ERP: 1201005725



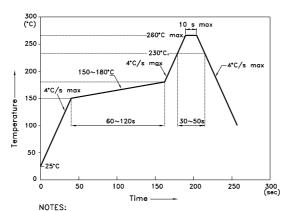
 SPEC NO: DSAK1879
 REV NO: V.4A
 DATE: MAR/16/2013
 PAGE: 4 OF 6

 APPROVED: WYNEC
 CHECKED: Allen Liu
 DRAWN: Y.Liu
 ERP: 1201005725

KA-2214SURSK

Reflow soldering is recommended and the soldering profile is shown below. Other soldering methods are not recommended as they might cause damage to the product.

Reflow Soldering Profile For Lead-free SMT Process.



- NOTES:

 1.We recommend the reflow temperature 245°C(+/-5°C). The maximum soldering temperature should be limited to 260°C.

 2.Don't cause stress to the epoxy resin while it is exposed to high temperature.

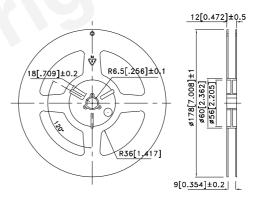
 3.Number of reflow process shall be 2 times or less.

Recommended Soldering Pattern (Units: mm; Tolerance: ± 0.1)

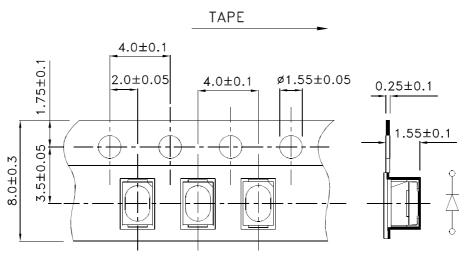
8.0 1.2 0.8

Solder Resist

Reel Dimension



Tape Dimensions (Units:

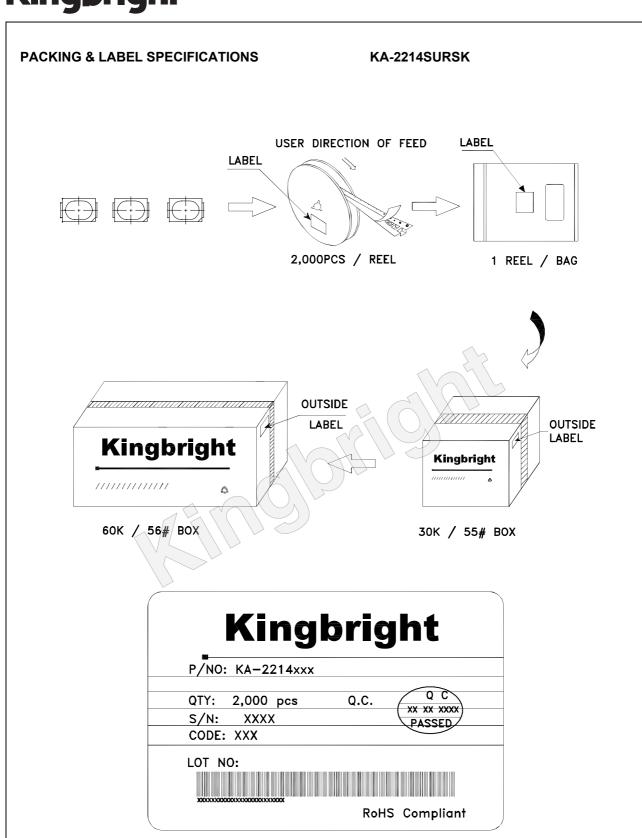


SPEC NO: DSAK1879 APPROVED: WYNEC

REV NO: V.4A CHECKED: Allen Liu

DATE: MAR/16/2013 DRAWN: Y.Liu

PAGE: 5 OF 6 ERP: 1201005725



SPEC NO: DSAK1879 APPROVED: WYNEC REV NO: V.4A CHECKED: Allen Liu DATE: MAR/16/2013 DRAWN: Y.Liu PAGE: 6 OF 6 ERP: 1201005725