SUBMINIATURE SOLID STATE LAMP

Part Number: KM2520SGC03

Super Bright Green

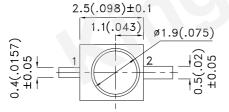
Features

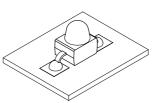
- Subminiature package.
- Gull wing lead.
- Long life solid state reliability.
- Low package profile.
- Moisture sensitivity level : level 3.
- Package : 1000pcs / reel.
- RoHS compliant.

Description

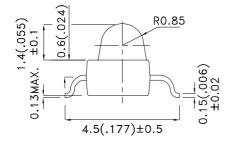
The Super Bright Green source color devices are made with Gallium Phosphide Green Light Emitting Diode.

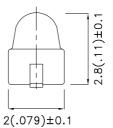
Package Dimensions





-D+ -0 2 10





Notes:

- All dimensions are in millimeters (inches).
 Tolerance is ±0.25(0.01") unless otherwise noted.
- 3. Lead spacing is measured where the leads emerge from the package.
- 4. The specifications, characteristics and technical data described in the datasheet are subject to change without prior notice.

5. The device has a single mounting surface. The device must be mounted according to the specifications.

SPEC NO: DSAA5214 **APPROVED: WYNEC**

REV NO: V.15B **CHECKED:** Allen Liu

DATE: MAR/29/2013 DRAWN: Y.Liu



PAGE: 1 OF 5 ERP: 1202000631

Selection Guide

Part No.	Dice	Lens Type	lv (mcd) [2] @ 20mA		Viewing Angle [1]
			Min.	Тур.	201/2
KM2520SGC03	Super Bright Green (GaP)	Water Clear	40	90	20°

Notes:

01/2 is the angle from optical centerline where the luminous intensity is 1/2 of the optical peak value.
 Luminous intensity/ luminous Flux: +/-15%.

3. Luminous intensity value is traceable to the CIE127-2007 compliant national standards.

Electrical / Optical Characteristics at TA=25°C

Symbol	Parameter	Device	Тур.	Max.	Units	Test Conditions
λpeak	Peak Wavelength	Super Bright Green	565		nm	I⊧=20mA
λD [1]	Dominant Wavelength	Super Bright Green	568		nm	IF=20mA
Δλ1/2	Spectral Line Half-width	Super Bright Green	30		nm	I⊧=20mA
С	Capacitance	Super Bright Green	15		pF	VF=0V;f=1MHz
VF [2]	Forward Voltage	Super Bright Green	2.2	2.5	V	I⊧=20mA
lr	Reverse Current	Super Bright Green		10	uA	VR=5V

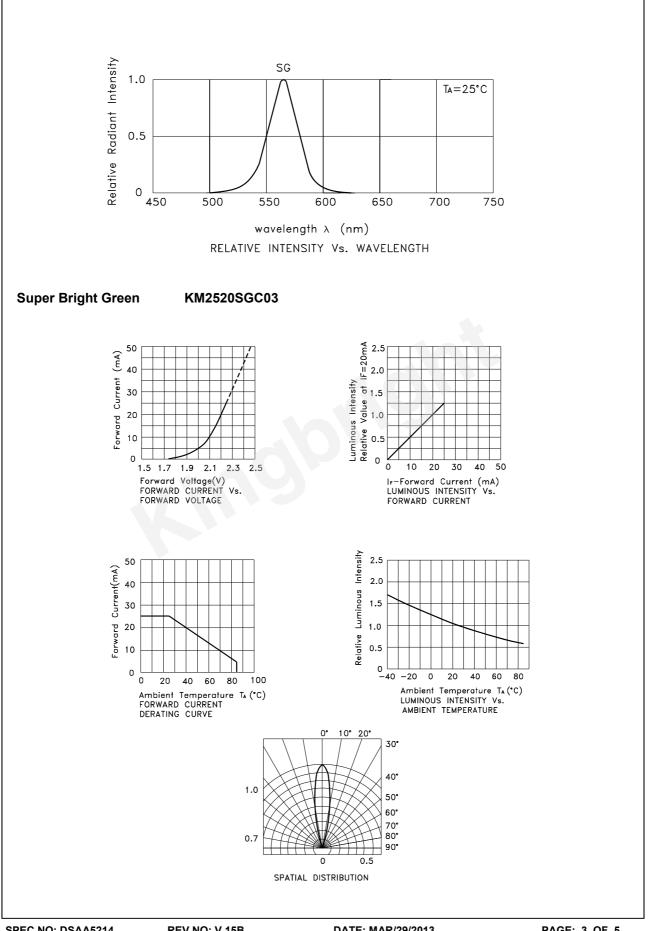
Notes: 1.Wavelength: +/-1nm. 2. Forward Voltage: +/-0.1V. 3. Wavelength value is traceable to the CIE127-2007 compliant national standards.

Absolute Maximum Ratings at TA=25°C

Parameter	Super Bright Green	Units		
Power dissipation	62.5	mW		
DC Forward Current	25	mA		
Peak Forward Current [1]	140	mA		
Reverse Voltage	5	V		
Operating Temperature	-40°C To +85°C			
Storage Temperature	-40°C To +85°C			

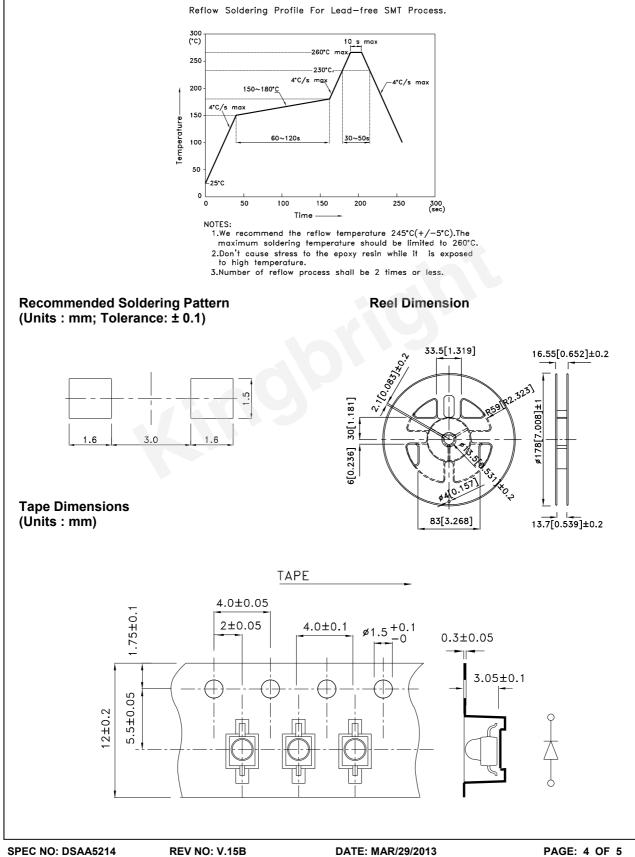
Note:

1. 1/10 Duty Cycle, 0.1ms Pulse Width.



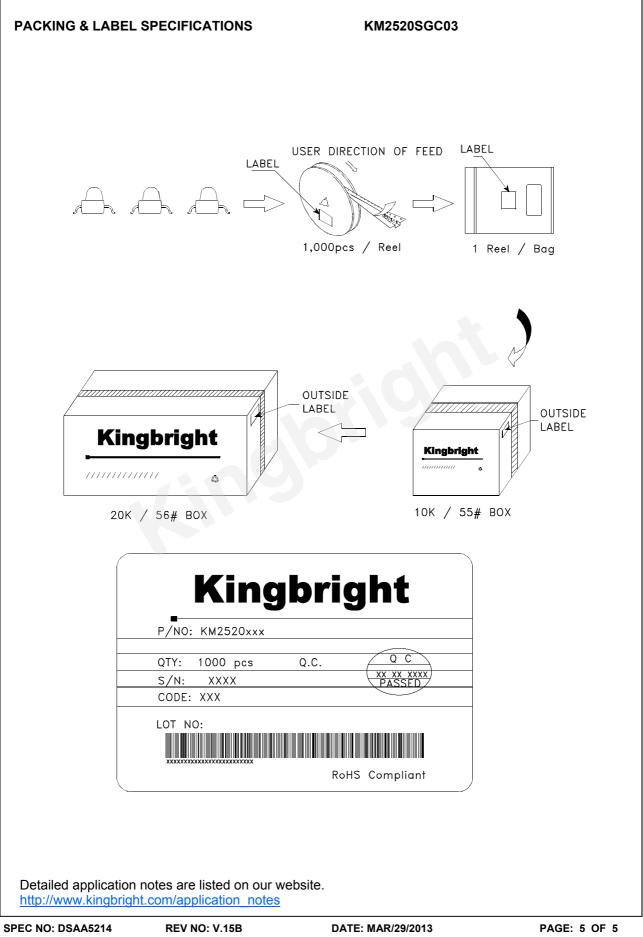
KM2520SGC03

Reflow soldering is recommended and the soldering profile is shown below. Other soldering methods are not recommended as they might cause damage to the product.



CHECKED: Allen Liu

DATE: MAR/29/2013 DRAWN: Y.Liu PAGE: 4 OF 5 ERP: 1202000631



APPROVED: WYNEC

REV NO: V.15B CHECKED: Allen Liu DATE: MAR/29/2013 DRAWN: Y.Liu