
CODACA科达嘉

SMD Power Inductor SPM0635 Series



Outline:

- 6.5 x 5.6mm Typ.(L x W),3.4mm Typ.Height
- Carrier tape packing, suitable for SMT process
- Low DCR and excellent current handling
- Magnetically shielded construction
- In addition to the standard versions of inductors shown here custom inductors are available to meet your exact requirements

Features:

- Core material:Ferrite
- Enviromental: RoHS, Reach compliant ,Halogen free
- Weight:0.40g
- Moisture Sensitivity:Level (MSL) 1
- (unlimited floor life at <30°C / 85% relative humidity). ■ Operating temperature range: -40°C~+125°C
- (including coil's self temperature rise)
- Storage temperature range: -40°C~+125°C

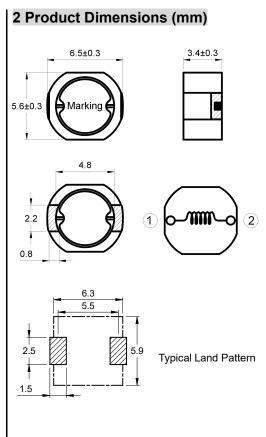
Application:

- Ideally used in Notebook PC,LCD T,Game machine STB
- buck converter, network communication equipment, and etc



1 Electrical Characteristics

Part No.	Inductance (µH)涨1	D.C.R. (mΩ)		lsat _ (A)涨2	Irms (A)
		Typical	Max	Typical	Typical
SPM0635-1R2N	1.20 \pm 30%	8.80	10.6	5.00	5.96
SPM0635-2R2N	$2.20\ \pm 30\%$	12.5	15.0	3.70	5.00
SPM0635-3R3N	$3.30\ \pm 30\%$	14.4	17.3	3.30	4.66
SPM0635-4R7N	4.70 ±30%	21.0	25.2	2.60	3.86
SPM0635-6R8N	6.80 ±30%	30.0	36.0	2.10	3.23
SPM0635-8R2N	8.20 ±30%	37.8	45.4	1.80	2.88
SPM0635-100M	10.0 ±20%	42.3	50.8	1.70	2.72
SPM0635-150M	15.0 ±20%	67.0	80.4	1.40	2.16
SPM0635-220M	22.0 ±20%	101	121	1.10	1.76
SPM0635-330M	33.0 ±20%	154	185	0.95	1.42
SPM0635-470M	47.0 ±20%	200	240	0.80	1.25
SPM0635-680M	68.0 ±20%	300	360	0.65	1.02
SPM0635-820M	82.0 ±20%	360	432	0.60	0.93
SPM0635-101M	100 ±20%	420	504	0.52	0.86
SPM0635-151M	150 ±20%	630	756	0.45	0.70
SPM0635-221M	$220\ \pm 20\%$	1,020	1,224	0.35	0.55
SPM0635-331M	$330 \pm 20\%$	1,300	1,560	0.30	0.49
SPM0635-471M	470 ±20%	2,150	2,580	0.25	0.38



All data is tested on 25°C ambient temperature
1.Inductance measure condition at 100kHz,0.1V
2.Isat:the actual value of DC current when the Inductance decrease 20% of its initial value
3. Irms:the actual value of DC current when the the temperature rise is ΔT40°C(Ta=25°C)

CODACA ELECTRONIC CO., LTD

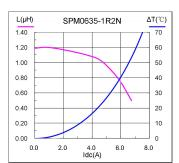
TEL: +86 755 89585372 FAX: +86 755 89585280 http://www.codaca.com E-mail: info@codaca.com

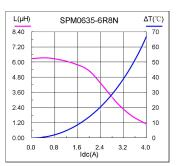
This product is not authorized for use in any application related to safety. Specification subject to change without notice.Please check web site for latest information.

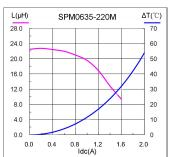
CODACA科达嘉

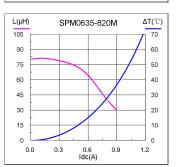
SMD Power Inductor SPM0635 Series

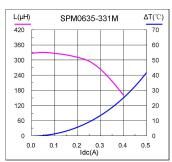
3 Saturation Current vs Temperature Rise Current Curve

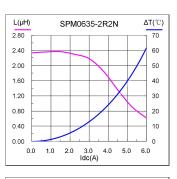


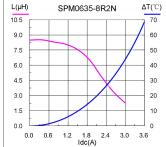


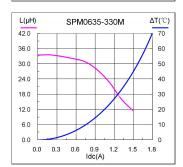


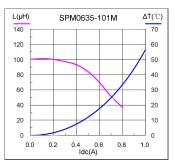


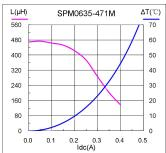


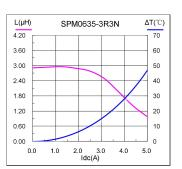


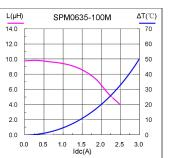


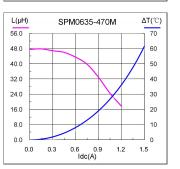


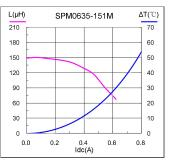


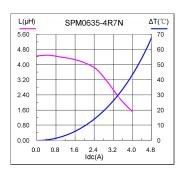


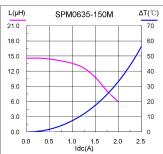


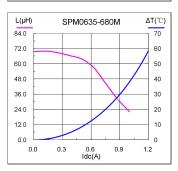


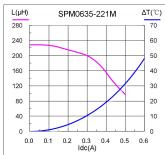












CODACA ELECTRONIC CO., LTD

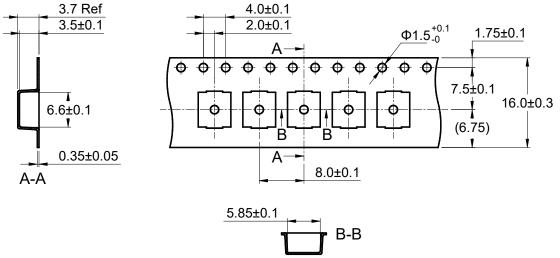
TEL: +86 755 89585372 FAX: +86 755 89585280 http://www.codaca.com E-mail: info@codaca.com

This product is not authorized for use in any application related to safety. Specification subject to change without notice.Please check web site for latest information.



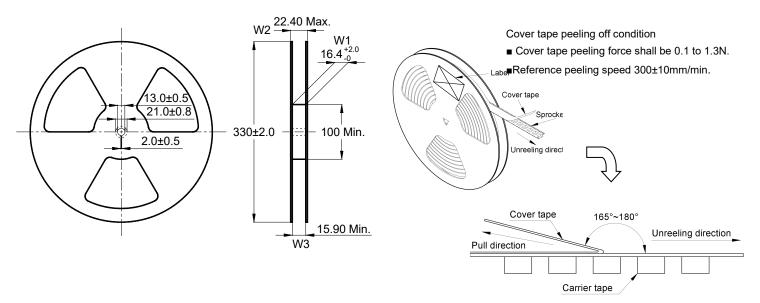
4 Packing Specification

4.1 Carrier Tape Dimensions (mm)



X Packing is referred to the international standard IEC 60286-3.

4.2 Reel Dimensions (mm)



4.3 Carton Dimensions and Packing Quantity

- Inner Carton: 365×345×105mm
- Out Carton : 385×365×245mm

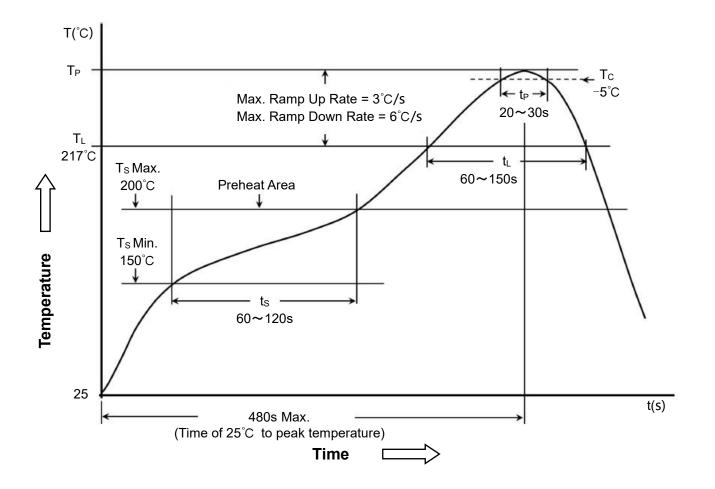
Product Series	Quantity / Reel	Inner Carton Quantity	Out Carton Quantity
SPM0635	2000pcs	(2000×4) = 8000pcs	(8000×2) = 16000pcs

TEL: +86 755 89585372 FAX: +86 755 89585280 http://www.codaca.com E-mail: info@codaca.com



5 Soldering Specification

5.1 Reflow Profile for SMT Components



5.2 Classification of Peak Package Body Temperature (T_P)

	Package Thickness	Package Volume			
			$350\sim 2000 \text{ mm}^3$	>2000 mm ³	
PB-Free Assembly	<1.6mm	260°C	260°C	260°C	
	1.6~2.5mm	260°C	250°C	245°C	
	≥2.5mm	250°C	245°C	245°C	

* Reflow is referred to standard IPC/JEDEC J-STD-020D.

CODACA ELECTRONIC CO., LTD

TEL: +86 755 89585372 FAX: +86 755 89585280 http://www.codaca.com E-mail: info@codaca.com

CODACA科达嘉

6 Notice of Use

- 6.1 Special remind:Circuit design, component placement, PCB size and thickness, cooling system and etc. all will affect the product temperature. Please verify the product temperature in the final application.
- 6.2 Product in packing storage condition:temperature 5~40°C, RH≤70%.
 If taking out for use, the remaining products should be sealed in plastic bags and preserved in accordance with the above conditions, to avoid oxidation of terminals (electrodes), affecting soldering status.
- 6.3 A storage of Codaca Electronic products for longer than 12 months is not recommended, Within other effects, the terminals may suffer degradation, resulting in bad solderability. Therefore, all products shall be used within the period of 12 months based on the day of shipment.
- 6.4 Do not keep products in unsuitable storage conditions, such as areas susceptible to high temperatures, high humidity, dust or corrosion.
- 6.5 Always handle products with care.
- 6.6 Don't touch electrodes directly with bare hands as oil secretions may inhibit soldering. Always ensure optimum conditions for soldering.
- 6.7 When this product will be used on a similar or new project to the original one, sometimes it might be unable to satisfy the specifications due to different condition of usage.
- 6.8 This inductor itself does not have any protective function in abnormal condition, such as overload, short-circuit, open-circuit conditions, etc. Therefore, it shall be confirmed that there is no risk of smoke, fire, dielectric withstand voltage, insulation resistance, etc., or use in abnormal conditions protective devicesor protection circuit in the end product.
- 6.9 Hi-Pot test with higher voltage than spec value will damage insulating material and shorten its life.
- 6.10 If using in potting compound, the magnet wire coating might be damaged, please consult with us.
- 6.11 Refrain from rinsing coils. If necessary, please consult with us.